# State Allocation Board Meeting Notice and Agenda



Rebecca Kirk, Executive Officer Office of Public School Construction 707 3rd Street, 4<sup>th</sup> Floor West Sacramento, CA 95605

Hybrid Public Meeting Tuesday, December 3, 2024 East End Complex 1500 Capitol Avenue, Auditorium\* Sacramento, CA 95814 3:00 p.m.\*

The upcoming meeting of the State Allocation Board will be in person and also conducted by way of Zoom meeting. The physical, publicly accessible in person locations from which members of the public may observe and offer public comment are reflected above and on page 2 of this cover.

Interested persons may observe the meeting by going to Zoom Meeting at:

Join from a PC, Mac, iPad, iPhone or Android device: <a href="https://us06web.zoom.us/j/84342885640?pwd=ZTCahh04P7JyX3JrvaRmhcrgCtnf7F.1">https://us06web.zoom.us/j/84342885640?pwd=ZTCahh04P7JyX3JrvaRmhcrgCtnf7F.1</a>

Passcode: 542195

Or Telephone:

Dial:

USA 213 787 0529 US Toll USA 888 808 6929 US Toll-free Conference code: 991990 In accordance with Government Code Section 11123(b), four State Allocation Board members will participate virtually and from publicly accessible locations identified below:

### **TELECONFERENCE LOCATIONS:**

Ana Lasso, Director, Department of General Services Junipero Serra Office Building 320 West Fourth Street Los Angeles, CA 90013

Assembly Member Al Muratsuchi District Office 3424 W. Carson Street, Suite 450 Torrance, CA 90503

**Assembly Member Laurie Davies** District Office 32332 Camino Capistrano, Suite 102A 276 Church Avenue, Suite D San Juan Capistrano, CA 92675

Assembly Member David Alvarez District Office Chula Vista, CA 91910

The Board will meet in Closed Session pursuant to Government Code Section 11126(e)(1).

General Information (916) 376-1771

For further information, please contact your Project Manager.

\*Meeting location and time subject to change.

Individuals who need auxiliary aids for effective participation are invited to make their requests and preferences known to Ms. Lisa Jones at (916) 376-1771 or OPSCCommunications@dgs.ca.gov five days prior to the meeting.

A copy of the 10-Day Meeting Notice can be found on OPSC's website.

# **Agenda**

### **CLOSED SESSION**

Pursuant to Government Code Section 11126(e)(1), the State Allocation Board will meet in Closed Session for the purpose of conferring with and receiving advice from legal counsel regarding pending litigation.

SUBJECT	<u>PRESENTER</u>	<u>PAGE</u>
Call Meeting to Order	Chair	
Roll Call	Secretary	
Table of Contents		i – iii
Alphabetical Listing		iv – xiii
Minutes of October 23, 2024		1 – 8
Executive Officer Statement		9 – 10
CONSENT AGENDA		
SCHOOL FACILITY PROGRAM		
Resolution Facility Hardship/Rehabilitation Program Eligibility Approvals Funding Approvals Unfunded Approvals Central Union Elementary School District Jacoby Creek Elementary School District Close Outs Substantial Progress Time Extensions Substantial Progress Reduction to Costs	Incurred	11 12 - 37 38 - 51 52 - 82 83 - 87 88 89 - 97 98 - 102 103 - 104 105 - 106
Jubalanian rogress Neduction to Costs	Hourica	100 – 100

NEXT MONTHLY STATE ALLOCATION BOARD MEETING - JANUARY 22, 2025

# **Agenda**

SUBJECT	<u>PAGE</u>
CALIFORNIA PRESCHOOL, TRANSITIONAL KINDERGARTEN AND FULL-DAY KINDERGARTEN FACILITIES GRANT PROGRAM	
Resolution Amended Advance Design Approvals Request for Extension to Fund Release Deadline	107 108 – 121 122 – 130
OTHER PROGRAMS	
Unused Sites Program Annual Item Waiver of the Substantial Enrollment Requirement	131 – 167 168 – 170
FINANCIAL REPORTS	171 – 190
APPEAL ITEMS	191 – 217

LOMPOC UNIFIED/SANTA BARBARA 54/69229-00-001 and 57/69229-00-017

To present the District's request for State Allocation Board approval for accelerated processing, apportionment, and 18 months to request the release of funds to benefit its school on a military installation.

**ACTION ITEMS** 218 - 274

PROPOSED STATE ALLOCATION BOARD POLICIES FOR INITIAL IMPLEMENTATION OF PROPOSITION 2 FOR THE SCHOOL FACILITY PROGRAM

To present the State Allocation Board with policy recommendations for initial implementation of the Kindergarten through Grade 12 Schools and Local Community College Public Education Facilities Modernization, Repair, and Safety Bond Act of 2024 (Proposition 2) that was approved by the voters on November 5, 2024<sup>1</sup>.

<sup>&</sup>lt;sup>1</sup> Subject to certification of the election results by the California Secretary of State by December 13, 2024.

SUBJECT	<u>PAGE</u>
REPORTS, DISCUSSION ITEMS, AND INFORMATION ITEMS	
State Allocation Board Three-Month Projected Workload Dates for 2025 State Allocation Board Meetings School Facility Program Unfunded List (Regulation Section 1859.95) School Facility Program Workload List School Facility Program Applications Received Beyond Bond Authority List (Regulation Section 1859.95.1)	275 - 276 277 278 - 280 281 - 285 286 - 315
Facility Hardship/Rehabilitation Approvals Without Funding School Facility Program Financial Hardship Regulation Section 1859.81	316 - 317 318 - 321

School District	County	Category	Page No.	
ACKERMAN ELEMENTARY	PLACER	Unused Sites	Consent	131
ADELANTO ELEMENTARY	SAN BERNARDINO	Unused Sites	Consent	131
ALISAL UNION	MONTEREY	Unused Sites	Consent	131
ALLENSWORTH ELEMENTARY	TULARE	Unused Sites	Consent	131
ALPAUGH UNIFIED	TULARE	Unused Sites	Consent	131
AMADOR COUNTY UNIFIED	AMADOR	Unused Sites	Consent	131
ANAHEIM UNION HIGH	ORANGE	Unused Sites	Consent	131
ANTELOPE ELEMENTARY	TEHAMA	Unused Sites	Consent	131
ANTELOPE VALLEY UN. HIGH	LOS ANGELES	Unused Sites	Consent	131
ANTIOCH UNIFIED	CONTRA COSTA	Unused Sites	Consent	131
APPLE VALLEY UNIFIED	SAN BERNARDINO	Unused Sites	Consent	131
ARCATA ELEMENTARY	HUMBOLDT	FDK - New Constr.	Consent	107
ARCATA ELEMENTARY	HUMBOLDT	Unused Sites	Consent	131
ARENA UNION ELEMENTARY	MENDOCINO	Unused Sites	Consent	131
ARMONA UNION ELEMENTARY	KINGS	Unused Sites	Consent	131
ATWATER ELEMENTARY	MERCED	Unused Sites	Consent	131
AUBURN UNION ELEMENTARY	PLACER	Unused Sites	Consent	131
BAKER VALLEY UNIFIED	SAN BERNARDINO	Unused Sites	Consent	131
BAKERSFIELD CITY ELEM.	KERN	Unused Sites	Consent	131
BANNING UNIFIED	RIVERSIDE	Unused Sites	Consent	131
BARSTOW UNIFIED	SAN BERNARDINO	Unused Sites	Consent	131
BEAUMONT UNIFIED	RIVERSIDE	Unused Sites	Consent	131
BENICIA UNIFIED	SOLANO	Unused Sites	Consent	131
BERRYESSA UNION ELEM.	SANTA CLARA	Unused Sites	Consent	131
BIG VALLEY JOINT UNIFIED	LASSEN	Unused Sites	Consent	131
BONSALL UNIFIED	SAN DIEGO	Unused Sites	Consent	131
BORREGO SPRINGS UNIFIED	SAN DIEGO	Unused Sites	Consent	131
BRAWLEY ELEMENTARY	IMPERIAL	Unused Sites	Consent	131
BRENTWOOD UNION	CONTRA COSTA	Unused Sites	Consent	131
BRET HARTE UNION HIGH	CALAVERAS	Unused Sites	Consent	131
BUELLTON UNION ELEMENTARY	SANTA BARBARA	SFP - Mod.	Consent	38

School District	County	Category	Page No.	
BUELLTON UNION ELEMENTARY	SANTA BARBARA	SFP - Mod.	Consent	52
BURNT RANCH ELEMENTARY	TRINITY	SFP - Mod.	Consent	105
BURTON	TULARE	Unused Sites	Consent	131
BUTTON WILLOW UNION ELM.	KERN	Unused Sites	Consent	168
CAJON VALLEY UNION ELEM.	SAN DIEGO	Unused Sites	Consent	131
CALIPATRIA UNIFIED	IMPERIAL	Unused Sites	Consent	131
CAMBRIAN	SANTA CLARA	Unused Sites	Consent	131
CAMPBELL UNION ELEM.	SANTA CLARA	Unused Sites	Consent	131
CAPISTRANO UNIFIED	ORANGE	SFP - New Constr.	Consent	98
CARMEL UNIFIED	MONTEREY	Unused Sites	Consent	131
CARPINTERIA UNIFIED	SANTA BARBARA	Unused Sites	Consent	131
CASCADE UNION ELEMENTARY	SHASTA	SFP - Mod.	Consent	18
CASTIC UNION	LOS ANGELES	Unused Sites	Consent	131
CENTER JOINT UNIFIED	SACRAMENTO	Unused Sites	Consent	131
CENTRAL UNIFIED	FRESNO	Unused Sites	Consent	131
CENTRAL UNION ELEMENTARY	KINGS	SFP - Mod.	Consent	88
CENTRAL UNION HIGH	IMPERIAL	Unused Sites	Consent	131
CENTRALIA ELEMENTARY	ORANGE	Unused Sites	Consent	131
CHAFFEY JOINT UNION HIGH	SAN BERNARDINO	Unused Sites	Consent	131
CHARTER OAK UNIFIED	LOS ANGELES	Unused Sites	Consent	131
CHICO UNIFIED	BUTTE	Unused Sites	Consent	131
CLOVERDALE UNIFIED	SONOMA	SFP - New Constr.	Consent	41
CLOVIS UNIFIED	FRESNO	Unused Sites	Consent	131
COACHELLA VALLEY UNIFIED	RIVERSIDE	Unused Sites	Consent	131
COLFAX ELEMENTARY	PLACER	Unused Sites	Consent	131
COLUMBIA UNION ELEM.	TUOLUMNE	Unused Sites	Consent	131
COMPTON UNIFIED	LOS ANGELES	SFP - Mod.	Consent	52
COMPTON UNIFIED	LOS ANGELES	Unused Sites	Consent	131
CONEJO VALLEY UNIFIED	VENTURA	Unused Sites	Consent	131
CORONADO UNIFIED	SAN DIEGO	Unused Sites	Consent	131
CORONA-NORCO UNIFIED	RIVERSIDE	Unused Sites	Consent	131
COTATI-ROHNERT PARK UNIF.	SONOMA	Unused Sites	Consent	131

School District	County	Category	Page No.
CULVER CITY UNIFIED	LOS ANGELES	Unused Sites	Consent 131
CUPERTINO UNION	SANTA CLARA	Unused Sites	Consent 131
CURTIS CREEK ELEMENTARY	TUOLUMNE	Unused Sites	Consent 131
CUYAMA JOINT UNIFIED	SANTA BARBARA	Unused Sites	Consent 131
CYPRESS ELEMENTARY	ORANGE	Unused Sites	Consent 131
DAVIS JOINT UNIFIED	YOLO	Unused Sites	Consent 131
DEHESA	SAN DIEGO	Unused Sites	Consent 131
DEL NORTE COUNTY UNIFIED	DEL NORTE	Unused Sites	Consent 131
DELANO JOINT UNION HIGH	KERN	Unused Sites	Consent 131
DELANO UNION ELEMENTARY	KERN	Unused Sites	Consent 131
DELPHIC ELEMENTARY	SISKIYOU	FDK - New Constr.	Consent 107
DESERT SANDS UNIFIED	RIVERSIDE	Unused Sites	Consent 131
DUCOR UNION ELEMENTARY	TULARE	FDK - New Constr.	Consent 122
EAST SIDE UNION	LOS ANGELES	Unused Sites	Consent 131
EL DORADO CO. OFC. OF ED.	EL DORADO	Unused Sites	Consent 131
EL RANCHO UNIFIED	LOS ANGELES	Unused Sites	Consent 131
ELK GROVE	SACRAMENTO	Unused Sites	Consent 131
ESPARTO UNIFIED	YOLO	Unused Sites	Consent 131
EUREKA CITY UNIFIED	HUMBOLDT	Unused Sites	Consent 131
EVERGREEN UNION ELEM.	TEHAMA	Unused Sites	Consent 131
FAIRFIELD SUISUN UNIFIED	SOLANO	Unused Sites	Consent 131
FARMERSVILLE UNIFIED	TULARE	Unused Sites	Consent 131
FORESTHILL UNION ELEM.	PLACER	Unused Sites	Consent 131
FORKS OF SALMON ELEM.	SISKIYOU	Unused Sites	Consent 131
FREMONT UNIFIED	ALAMEDA	Unused Sites	Consent 131
FREMONT UNION HIGH	SANTA CLARA	Unused Sites	Consent 131
FRESNO UNIFIED	FRESNO	Unused Sites	Consent 131
GALT JOINT UNION ELEM.	SACRAMENTO	Unused Sites	Consent 131
GATEWAY UNIFIED	SHASTA	Unused Sites	Consent 131
GILROY UNIFIED	SANTA CLARA	SFP - Charter	Consent* 83
GILROY UNIFIED	SANTA CLARA	Unused Sites	Consent 131
GLENDALE UNIFIED	LOS ANGELES	Unused Sites	Consent 131

School District	County	Category	Page No.	
GOLDEN PLAINS UNIFIED	FRESNO	Unused Sites	Consent ´	131
GOLETA UNION ELEMENTARY	SANTA BARBARA	Unused Sites	Consent '	131
GREENFIELD UNION	KERN	Unused Sites	Consent '	131
GRIDLEY UNIFIED	BUTTE	Unused Sites	Consent '	131
GUERNEVILLE ELEMENTARY	SONOMA	Unused Sites	Consent '	131
HACIENDA LA PUENTE UNIF.	LOS ANGELES	Unused Sites	Consent '	131
HAPPY CAMP UNION ELM.	SISKIYOU	FDK - New Constr.	Consent '	107
HEMET UNIFIED	RIVERSIDE	Unused Sites	Consent '	131
HESPERIA UNIFIED	SAN BERNARDINO	SFP - Mod.	Consent 4	41
HESPERIA UNIFIED	SAN BERNARDINO	Unused Sites	Consent '	131
HICKMAN COMM. CHARTER	STANISLAUS	Unused Sites	Consent '	131
HOPE ELEMENTARY	TULARE	Unused Sites	Consent '	131
HORNBROOK ELEMENTARY	SISKIYOU	FDK - New Constr.	Consent '	107
HUENEME ELEMENTARY	VENTURA	FDK - New Constr.	Consent '	107
IMPERIAL CO. OFFICE OF ED.	IMPERIAL	Unused Sites	Consent '	131
JACOBY CREEK ELEMENTARY	HUMBOLDT	SFP - New Constr.	Consent 8	89
JEFFERSON UNION HIGH	SAN MATEO	Unused Sites	Consent '	131
JUNCTION ELEMENTARY	SISKIYOU	SFP - Mod.	Consent 2	22
KEPPEL UNION ELEMENTARY	LOS ANGELES	Unused Sites	Consent '	131
KERN CO. OFFICE OF ED.	KERN	Unused Sites	Consent '	131
KERN HIGH SCHOOL	KERN	Unused Sites	Consent '	131
KINGS CANYON JT. UNIFIED	FRESNO	Unused Sites	Consent '	131
LA CANADA UNIFIED	LOS ANGELES	Unused Sites	Consent '	131
LAKE ELSINORE UNIFIED	RIVERSIDE	Unused Sites	Consent '	131
LAKESIDE UNION	KERN	Unused Sites	Consent '	131
LANCASTER ELEMENTARY	LOS ANGELES	Unused Sites	Consent '	131
LARKSPUR-CORTE MADERA	MARIN	Unused Sites	Consent '	131
LAS LOMITAS ELEMENTARY	SAN MATEO	Unused Sites	Consent '	131
LASSEN CO. OFFICE OF ED.	LASSEN	Unused Sites	Consent '	131
LIBERTY UNION HIGH	CONTRA COSTA	SFP - New Constr.	Consent 5	52
LIBERTY UNION HIGH	CONTRA COSTA	Unused Sites	Consent '	131
LONG BEACH UNIFIED	LOS ANGELES	SFP - New Constr.	Consent 4	41

School District	County	Category	Page No.	
LONG BEACH UNIFIED	LOS ANGELES	SFP - New Constr.	Consent	99
LOOMIS UNION ELEMENTARY	PLACER	Unused Sites	Consent	131
LOS ALTOS ELEMENTARY	SANTA CLARA	Unused Sites	Consent	131
LOS ANGELES UNIFIED	LOS ANGELES	SFP - Mod.	Consent	26
LOS ANGELES UNIFIED	LOS ANGELES	SFP - Mod.	Consent	30
LOS ANGELES UNIFIED	LOS ANGELES	SFP - Mod.	Consent	52
LOS ANGELES UNIFIED	LOS ANGELES	SFP - New Constr.	Consent	41
LOS ANGELES UNIFIED	LOS ANGELES	Unused Sites	Consent	131
LOS GATOS-SARATOGA JT. UN. H.	SANTA CLARA	Unused Sites	Consent	131
LOS LOMITAS ELEMENTARY	SAN MATEO	Unused Sites	Consent	131
LOWELL JOINT ELEMENTARY	LOS ANGELES	SFP - Mod.	Consent	52
LOWELL JOINT ELEMENTARY	LOS ANGELES	Unused Sites	Consent	131
LUCIA MAR UNIFIED	SAN LUIS OBISPO	Unused Sites	Consent	131
MADERA UNIFIED	MADERA	SFP - New Constr.	Consent	101
MAMMOTH UNIFIED	MONO	SFP - Mod.	Consent	34
MAMMOTH UNIFIED	MONO	Unused Sites	Consent	131
MANHATTAN BEACH UNIFIED	LOS ANGELES	Unused Sites	Consent	131
MANTECA UNIFIED	SAN JOAQUIN	Unused Sites	Consent	131
MARICOPA UNIFIED	KERN	Unused Sites	Consent	131
MARIPOSA COUNTY UNIFIED	MARIPOSA	Unused Sites	Consent	131
MARK TWAIN UNION ELEM.	CALAVERAS	Unused Sites	Consent	131
MARYSVILLE JOINT UNIFIED	YUBA	Unused Sites	Consent	131
MENDOCINO UNIFIED	MENDOCINO	Unused Sites	Consent	131
MERCED CITY ELEMENTARY	MERCED	Unused Sites	Consent	131
MERCED UNION HIGH	MERCED	Unused Sites	Consent	131
MILL VALLEY ELEMENTARY	MARIN	Unused Sites	Consent	131
MILLBRAE	SAN MATEO	Unused Sites	Consent	131
MILLER CREEK ELEMENTARY	MARIN	Unused Sites	Consent	131
MILPITAS UNIFIED	SANTA CLARA	Unused Sites	Consent	131
MOJAVE UNIFIED	KERN	Unused Sites	Consent	131
MONTAGUE ELEMENTARY	SISKIYOU	FDK - New Constr.	Consent	107
MONTEREY PENINSULA UNIF.	MONTEREY	Unused Sites	Consent	131

School District	County	Category	Page No.	
MOORPARK UNIFIED	VENTURA	Unused Sites	Consent	131
MORELAND ELEMENTARY	SANTA CLARA	Unused Sites	Consent	131
MORENO VALLEY UNIFIED	RIVERSIDE	Unused Sites	Consent	131
MORGAN HILL UNIFIED	SANTA CLARA	Unused Sites	Consent	131
MORONGO UNIFIED	SAN BERNARDINO	Unused Sites	Consent	131
MOUNTAIN VIEW ELEMENTARY	SAN BERNARDINO	SFP - New Constr.	Consent	52
MOUNTAIN VIEW-WHISMAN ELM.	SANTA CLARA	Unused Sites	Consent	131
MT. DIABLO UNIFIED	CONTRA COSTA	Unused Sites	Consent	131
NAPA VALLEY UNIFIED	NAPA	Unused Sites	Consent	131
NATOMAS UNIFIED	SACRAMENTO	Unused Sites	Consent	131
NEEDLES UNIFIED	SAN BERNARDINO	Unused Sites	Consent	131
NEVADA CITY	NEVADA	Unused Sites	Consent	131
NEVADA JOINT UNION HIGH	NEVADA	Unused Sites	Consent	131
NORRIS	KERN	Unused Sites	Consent	131
NORTH MONTEREY CO. UNIF.	MONTEREY	Unused Sites	Consent	131
NORWALK-LA MIRADA UNIFIED	LOS ANGELES	Unused Sites	Consent	131
OAK GROVE ELEMENTARY	SANTA CLARA	Unused Sites	Consent	131
OAKDALE JOINT UNIFIED	STANISLAUS	Unused Sites	Consent	131
OAKLEY UNION ELEMENTARY	CONTRA COSTA	Unused Sites	Consent	131
OCEAN VIEW ELEMENTARY	ORANGE	Unused Sites	Consent	131
ORANGE UNIFIED	ORANGE	Unused Sites	Consent	131
ORCUTT UNION ELEMENTARY	SANTA BARBARA	Unused Sites	Consent	131
OXNARD	VENTURA	Unused Sites	Consent	131
PALM SPRINGS UNIFIED	RIVERSIDE	SFP - Mod.	Consent	38
PALM SPRINGS UNIFIED	RIVERSIDE	SFP - Mod.	Consent	41
PALM SPRINGS UNIFIED	RIVERSIDE	Unused Sites	Consent	131
PALMDALE ELEMENTARY	LOS ANGELES	Unused Sites	Consent	131
PALO ALTO UNIFIED	SANTA CLARA	Unused Sites	Consent	131
PALOS VERDE PENINSULA UNIF.	LOS ANGELES	Unused Sites	Consent	131
PARADISE UNIFIED	BUTTE	Unused Sites	Consent	131
PARLIER UNIFIED	FRESNO	Unused Sites	Consent	131
PASADENA UNIFIED	LOS ANGELES	Unused Sites	Consent	131

School District	County	Category	Page No.	
PASO ROBLES JOINT UNIFIED	SAN LUIS OBISPO	Unused Sites	Consent	131
PATTERSON JOINT UNIFIED	STANISLAUS	Unused Sites	Consent	131
PERRIS UNION HIGH	RIVERSIDE	Unused Sites	Consent	131
PIONEER UNION ELEMENTARY	EL DORADO	SFP - New Constr.	Consent	38
PITTSBURG UNIFIED	CONTRA COSTA	SFP - Mod.	Consent	38
PITTSBURG UNIFIED	CONTRA COSTA	SFP - Mod.	Consent	41
PITTSBURG UNIFIED	CONTRA COSTA	SFP - Mod.	Consent	52
PITTSBURG UNIFIED	CONTRA COSTA	Unused Sites	Consent	131
PLEASANT RIDGE UN. ELEM.	NEVADA	Unused Sites	Consent	131
PLEASANT VALLEY	VENTURA	Unused Sites	Consent	131
PLEASANTON UNIFIED	ALAMEDA	Unused Sites	Consent	131
PLUMAS UNIFIED	PLUMAS	Unused Sites	Consent	131
PORTERVILLE UNIFIED	TULARE	Unused Sites	Consent	131
POWAY UNIFIED	SAN DIEGO	Unused Sites	Consent	131
PRINCETON JOINT UNIFIED	GLENN	Unused Sites	Consent	131
RANCHO SANTA FE ELEM.	SAN DIEGO	Unused Sites	Consent	131
RAVENSWOOD CITY ELEM.	SAN MATEO	Unused Sites	Consent	131
REDLANDS UNIFIED	SAN BERNARDINO	Unused Sites	Consent	131
REDONDO BEACH UNIFIED	LOS ANGELES	Unused Sites	Consent	131
REEF-SUNSET UNIFIED	KINGS	Unused Sites	Consent	131
RICHLAND UNION ELEM.	KERN	Unused Sites	Consent	131
RIM OF THE WORLD UNIFIED	SAN BERNARDINO	Unused Sites	Consent	131
RIVERDALE JOINT UNIFIED	FRESNO	Unused Sites	Consent	131
RIVERSIDE CO. OFFICE OF ED.	RIVERSIDE	Unused Sites	Consent	131
RIVERSIDE UNIFIED	RIVERSIDE	Unused Sites	Consent	131
ROBERTS FERRY UN. ELEM.	STANISLAUS	Unused Sites	Consent	131
ROBLA ELEMENTARY	SACRAMENTO	Unused Sites	Consent	131
ROCKFORD ELEMENTARY	TULARE	Unused Sites	Consent	131
ROMOLAND ELEMENTARY	RIVERSIDE	Unused Sites	Consent	131
ROSEVILLE JOINT UNION HIGH	PLACER	Unused Sites	Consent	131
ROSS VALLEY	MARIN	Unused Sites	Consent	131
ROWLAND UNIFIED	LOS ANGELES	SFP - Career Tech	Consent	105

School District	County	Category	Page No.	
SACRAMENTO CITY UNIFIED	SACRAMENTO	Unused Sites	Consent	131
SALIDA UNION ELEMENTARY	STANISLAUS	Unused Sites	Consent	131
SALINAS UNION HIGH	MONTEREY	Unused Sites	Consent	131
SAN BERNARDINO CITY UNIF.	SAN BERNARDINO	Unused Sites	Consent	131
SAN BERNARDINO CITY UNIFIED	SAN BERNARDINO	SFP - Mod.	Consent	41
SAN BERNARDINO CITY UNIFIED	SAN BERNARDINO	SFP - Mod.	Consent	52
SAN BERNARDINO CITY UNIFIED	SAN BERNARDINO	SFP - New Constr.	Consent	12
SAN BERNARDINO COE	SAN BERNARDINO	Unused Sites	Consent	131
SAN BRUNO PARK ELEM.	SAN MATEO	Unused Sites	Consent	131
SAN DIEGO UNIFIED	SAN DIEGO	SFP - New Constr.	Consent	41
SAN DIEGO UNIFIED	SAN DIEGO	SFP - Mod.	Consent	41
SAN DIEGO UNIFIED	SAN DIEGO	SFP - Mod.	Consent	52
SAN DIEGO UNIFIED	SAN DIEGO	Unused Sites	Consent	131
SAN FRANCISCO UNIFIED	SAN FRANCISCO	Unused Sites	Consent	131
SAN JACINTO UNIFIED	RIVERSIDE	Unused Sites	Consent	131
SAN JOSE UNIFIED	SANTA CLARA	Unused Sites	Consent	131
SAN JUAN UNIFIED	SACRAMENTO	SFP - Mod.	Consent	41
SAN JUAN UNIFIED	SACRAMENTO	SFP - Mod.	Consent	52
SAN LORENZO UNIFIED	ALAMEDA	Unused Sites	Consent	131
SAN LUCAS UNION ELEM.	MONTEREY	Unused Sites	Consent	131
SAN LUIS COSTAL UNIFIED	SAN LUIS OBISPO	Unused Sites	Consent	131
SAN MARCOS UNIFIED	SAN DIEGO	SFP - Mod.	Consent	41
SAN MARCOS UNIFIED	SAN DIEGO	SFP - Mod.	Consent	52
SAN MARCOS UNIFIED	SAN DIEGO	SFP - New Constr.	Consent	41
SAN MATEO UNION HIGH	SAN MATEO	Unused Sites	Consent	131
SAN MATEO-FOSTER CITY	SAN MATEO	Unused Sites	Consent	131
SAN PASQUAL VALLEY UNIF.	IMPERIAL	Unused Sites	Consent	131
SANTA ANA UNIFIED	ORANGE	Unused Sites	Consent	131
SANTA BARBARA UNIFIED	SANTA BARBARA	Unused Sites	Consent	131
SANTA CLARA UNIFIED	SANTA CLARA	Unused Sites	Consent	131
	0.4.N.T.4. O.D.1.T.	OED Mad	0	EO
SANTA CRUZ CITY HIGH	SANTA CRUZ	SFP - Mod.	Consent	52

School District	County	Category	Page No.	
SANTA MONICA-MALIBU UNIFIED	LOS ANGELES	SFP - Mod.	Consent	41
SANTA PAULA UNIFIED	VENTURA	Unused Sites	Consent	131
SANTEE ELEMENTARY	SAN DIEGO	Unused Sites	Consent	131
SIERRA SANDS UNIFIED	KERN	Unused Sites	Consent	131
SIERRA UNIFIED	FRESNO	Unused Sites	Consent	131
SIMI VALLEY UNIFIED	VENTURA	Unused Sites	Consent	131
SNOWLINE JOINT UNIFIED	SAN BERNARDINO	Unused Sites	Consent	131
SOMIS UNION ELEMENTARY	VENTURA	Unused Sites	Consent	131
SONORA UNION HIGH	TUOLUMNE	Unused Sites	Consent	131
SOUTH PASADENA UNIFIED	LOS ANGELES	SFP - Mod.	Consent	41
SOUTH PASADENA UNIFIED	LOS ANGELES	Unused Sites	Consent	131
SOUTHERN KERN UNIFIED	KERN	Unused Sites	Consent	131
SPRINGVILLE UNION ELEM.	TULARE	Unused Sites	Consent	131
STANDARD ELEMENTARY	KERN	Unused Sites	Consent	131
STOCKTON UNIFIED	SAN JOAQUIN	Unused Sites	Consent	131
SUNNYVALE ELEMENTARY	SANTA CLARA	Unused Sites	Consent	131
SURPRISE VALLEY JT. UNIF.	MODOC	Unused Sites	Consent	131
SUTTER UNION HIGH	SUTTER	SFP - Mod.	Consent	41
SUTTER UNION HIGH	SUTTER	SFP - Mod.	Consent	52
SWEETWATER UNION HIGH	SAN DIEGO	Unused Sites	Consent	131
SYLVAN UNION ELEMENTARY	STANISLAUS	Unused Sites	Consent	131
TAHOE-TRUCKEE UNIFIED	PLACER	Unused Sites	Consent	131
TAMALPAIS UNION HIGH	MARIN	Unused Sites	Consent	131
TEHACHAPI UNIFIED	KERN	Unused Sites	Consent	131
TEHAMA CO. OFFICE OF ED.	TEHAMA	Unused Sites	Consent	131
THERMALITO UNION	BUTTE	SFP - Mod.	Consent	41
THERMALITO UNION	BUTTE	SFP - Mod.	Consent	52
TRAVIS UNIFIED	SOLANO	SFP - New Constr.	Consent	41
TRAVIS UNIFIED	SOLANO	Unused Sites	Consent	131
TULARE CITY ELEMENTARY	TULARE	Unused Sites	Consent	131
TWIN RIVERS UNIFIED	SACRAMENTO	Unused Sites	Consent	131
UNION ELEMENTARY	SANTA CLARA	Unused Sites	Consent	131

School District	County	Category	Page No.	
VAL VERDE UNIFIED	RIVERSIDE	SFP - Mod.	Consent	52
VAL VERDE UNIFIED	RIVERSIDE	Unused Sites	Consent	131
VALLECITO UNION ELEM.	CALAVERAS	Unused Sites	Consent	131
VALLEJO CITY UNIFIED	SOLANO	SFP - Mod.	Consent	41
VALLEJO CITY UNIFIED	SOLANO	SFP - Mod.	Consent	52
VALLEJO CITY UNIFIED	SOLANA	Unused Sites	Consent	131
VALLEY CENTER-PAUMA	SAN DIEGO	Unused Sites	Consent	131
VENTURA UNIFIED	VENTURA	Unused Sites	Consent	131
VICTOR ELEMENTARY	SAN BERNARDINO	Unused Sites	Consent	131
VISALIA UNIFIED	TULARE	Unused Sites	Consent	131
VISTA DEL MAR UN. ELEM.	SANTA BARBARA	Unused Sites	Consent	131
WASCO UNION HIGH	KERN	Unused Sites	Consent	131
WASHINGTON UNIFIED	FRESNO	Unused Sites	Consent	131
WASHINGTON UNIFIED	YOLO	Unused Sites	Consent	131
WEED UNION ELEMENTARY	SISKIYOU	SFP - Mod.	Consent	41
WEST CONTRA COSTA UNIF.	CONTRA COSTA	Unused Sites	Consent	131
WESTSIDE UNION ELEM.	LOS ANGELES	Unused Sites	Consent	131
WESTWOOD UNIFIED	LASSEN	Unused Sites	Consent	131
WHEATLAND UNION HIGH	YUBA	Unused Sites	Consent	131
WILLIAM S. HART UNION HIGH	LOS ANGELES	Unused Sites	Consent	131
WILLIAMS UNIFIED	COLUSA	SFP - New Constr.	Consent	103
WILLOW CREEK ELEMENTARY	SISKIYOU	FDK - New Constr.	Consent	107
WINDSOR UNIFIED	SONOMA	SFP - Mod.	Consent	38
WINDSOR UNIFIED	SONOMA	SFP - Mod.	Consent	41
WINDSOR UNIFIED	SONOMA	SFP - New Constr.	Consent	41
WINDSOR UNIFIED	SONOMA	SFP - Mod.	Consent	52
WINTERS JOINT UNIFIED	YOLO	Unused Sites	Consent	131
YUBA CITY UNIFIED	SUTTER	Unused Sites	Consent	131

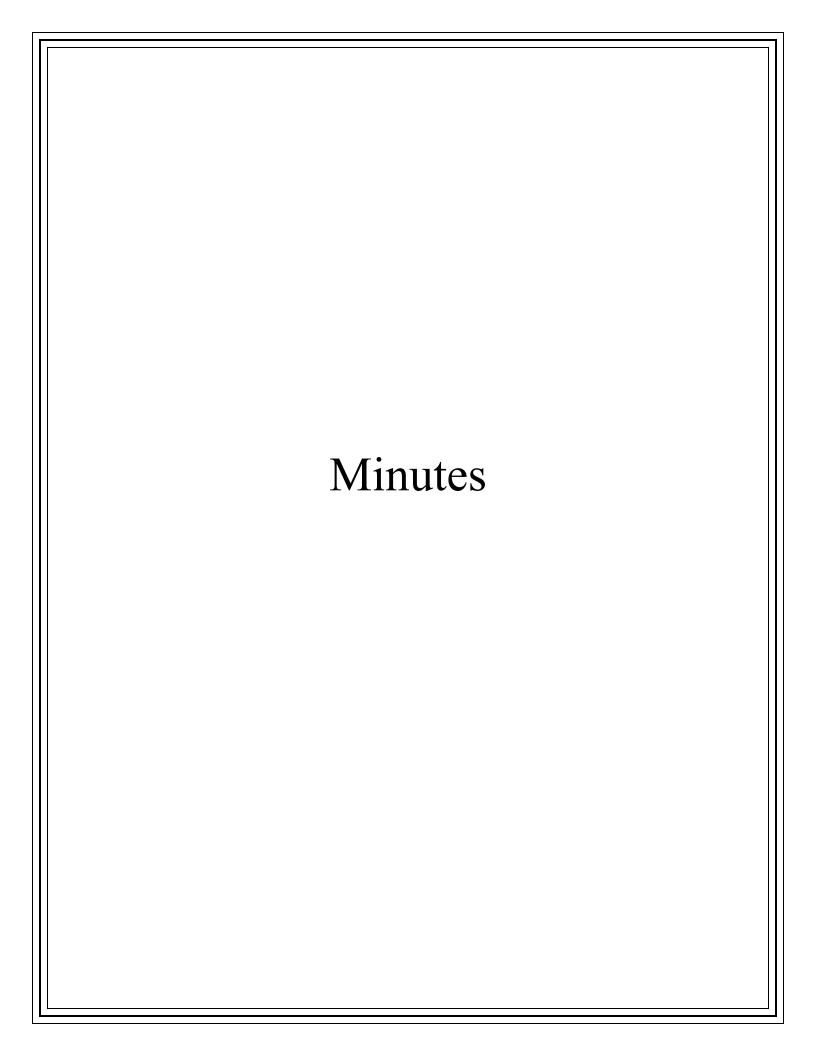
### **OPSC PROGRAM CODES**

#### SCHOOL FACILITY PROGRAM (SFP)

- 50 NEW CONSTRUCTION
- 51 FACILITY HARDSHIP NEW CONSTRUCTION
- 52 SFP JOINT-USE
- 53 CRITICALLY OVERCROWDED SCHOOLS
- 54 CHARTER SCHOOL FACILITIES PROGRAM
- 55 CAREER TECH NEW CONSTRUCTION
- 56 OVERCROWDING RELIEF GRANT PROGRAM
- 57 MODERNIZATION
- 58 FACILITY HARDSHIP MODERNIZATION
- 59 CAREER TECH MODERNIZATION

### OTHER PROGRAMS

- 25 STATE RELOCATABLE CLASSROOM PROGRAM
- 34 AIR CONDITIONING AND/OR INSULATION PROGRAM
- 40 DEFERRED MAINTENANCE PROGRAM
- 61 EMERGENCY REPAIR PROGRAM
- 64 -- MISCELLANEOUS LEGISLATION
- 70 CALIFORNIA PRESCHOOL, TRANSITIONAL KINDERGARTEN AND FULL-DAY KINDERGARTEN FACILITIES GRANT PROGRAM NEW CONSTRUCTION
- 71 CALIFORNIA PRESCHOOL, TRANSITIONAL KINDERGARTEN AND FULL-DAY KINDERGARTEN FACILITIES GRANT PROGRAM RETROFIT



# MINUTES State Allocation Board October 23, 2024

Upon notice duly given, the meeting of the State Allocation Board (SAB) was held at the East End Complex, located at 1500 Capitol Avenue, in the Auditorium, in Sacramento, California on October 23, 2024 at 3:00 p.m.

Ms. Michele Perrault, the SAB Chair, announced that this meeting was being held in person for anyone who would like to provide public comment in person. This meeting was also conducted by way of Zoom meeting for members of the public participating remotely. The meeting was physically webcast from the East End Complex, located at 1500 Capitol Avenue, in the Auditorium, in Sacramento.

Members of the SAB were present in order to establish a quorum for the meeting as follows:

- Michele Perrault, Chief Deputy Director, Policy, Department of Finance (DOF), designated representative for Joe Stephenshaw, Director, DOF
- Ana Lasso, Director, Department of General Services
- Juan Mireles, Director, School Facilities and Transportation Services Division, California Department of Education, designated representative for Tony Thurmond, Superintendent of Public Instruction
- > Jeremy Smith, Governor's appointee
- Senator Josh Newman (teleconference location)
- > Assembly Member Al Muratsuchi (teleconference location)
- Assembly Member Laurie Davies (teleconference location)
- Assembly Member David Alvarez (teleconference location)

Members of the SAB absent were as follows:

- Senator Scott Wilk
- Senator John Laird

Representative of the State Allocation Board/Office of Public School Construction (OPSC), was as follows:

Rebecca Kirk, Executive Officer

Representatives of the Department of General Services, OPSC, were as follows:

- Rebecca Kirk, Executive Officer
- Michael Watanabe, Deputy Executive Officer

Representative of the Department of General Services, Office of Legal Services, was as follows:

Henry Nanjo, Assistant Chief Counsel

With a quorum present, Ms. Perrault, Chair, called the meeting to order at 3:05 p.m.

#### **PRIOR MINUTES**

A motion was made, and seconded, to approve the September 25, 2024 meeting Minutes. The Chair called for a roll-call vote and the motion carried per the following votes:

MEMBER	AYE	NAY	ABSTAIN	ABSENT
Senator Wilk				X
Senator Laird				X
Senator Newman	X			
Assembly Member Muratsuchi	X			
Assembly Member Davies	X			
Assembly Member Alvarez	X			
Juan Mireles	X			
Jeremy Smith	X			
Ana Lasso	X			
Michele Perrault	X			
Total	8			2

	- 4	• -		
IVI	Ot	Ю	n	:

Carried	X	_
Failed		

#### **EXECUTIVE OFFICER'S STATEMENT**

The Executive Officer informed the SAB of the following:

#### **Upcoming Priority Funding Round 28**

The 28<sup>th</sup> Priority Funding Filing Round will open on November 13, 2024 and will close at the end of the day on December 12, 2024. Requests received during this funding round will be valid from January 1, 2025, through June 30, 2025.

# Emergency Regulatory Amendments for the School Facility Program/Time Limit on Fund Release Regulations

At its September 2024 meeting, emergency regulatory amendments were approved by the SAB that would allow the SAB to provide up to 18 months for a school district to meet fund release requirements for projects pertaining to a school facility on a military installation that is the recipient of a federal grant that requires a local matching share.

The regulatory amendments are in the process of submission to the Office of Administrative Law (OAL). Once OAL posts the notice of the filing on its website, there will be an opportunity for public comment for five calendar days.

#### **Next Meeting**

The last meeting of the year is scheduled for Tuesday, December 3, 2024.

The time and location of the meeting will be determined and announced at a later date.

#### Recognition

The Executive Officer recognized the recent passing of Tom Duffy from the Coalition for Adequate School Housing and Owen Alvarez from SchoolWorks, Inc. The Executive Officer spoke to their lengthy careers in the school facilities field, and conveyed condolences from OPSC to their families and colleagues.

#### **CONSENT ITEMS**

A motion was made, and seconded, to approve the Consent calendar as presented. The Chair called for a roll-call vote and the motion carried per the following votes:

MEMBER	AYE	NAY	ABSTAIN	ABSENT
Senator Wilk				X
Senator Laird				X
Senator Newman	X			
Assembly Member Muratsuchi	X			
Assembly Member Davies	X			
Assembly Member Alvarez	X			
Juan Mireles	X			
Jeremy Smith	X			
Ana Lasso	X			
Michele Perrault	X			
Total	8			2

Motion:						
Carried	Χ					
Failed						

### **FINANCIAL REPORTS**

The SAB accepted the Financial Reports as presented.

### REPORTS, DISCUSSION ITEMS, AND INFORMATION ITEMS

The SAB acknowledged the following reports:

- State Allocation Board Three-Month Projected Workload
- State Allocation Board Meeting Date for the 2024 Calendar Year
- School Facility Program Unfunded List as of September 25, 2024
- School Facility Program Workload List of Applications Received Through September 30, 2024
- School Facility Program Applications Received Beyond Bond Authority List as of September 30, 2024
- Facility Hardship/Rehabilitation Approvals Without Funding as of September 25, 2024

### <u>ADJOURNMENT</u>

There being no further business to come before the SAB, the Chair adjourned the meeting at 3:13 p.m.



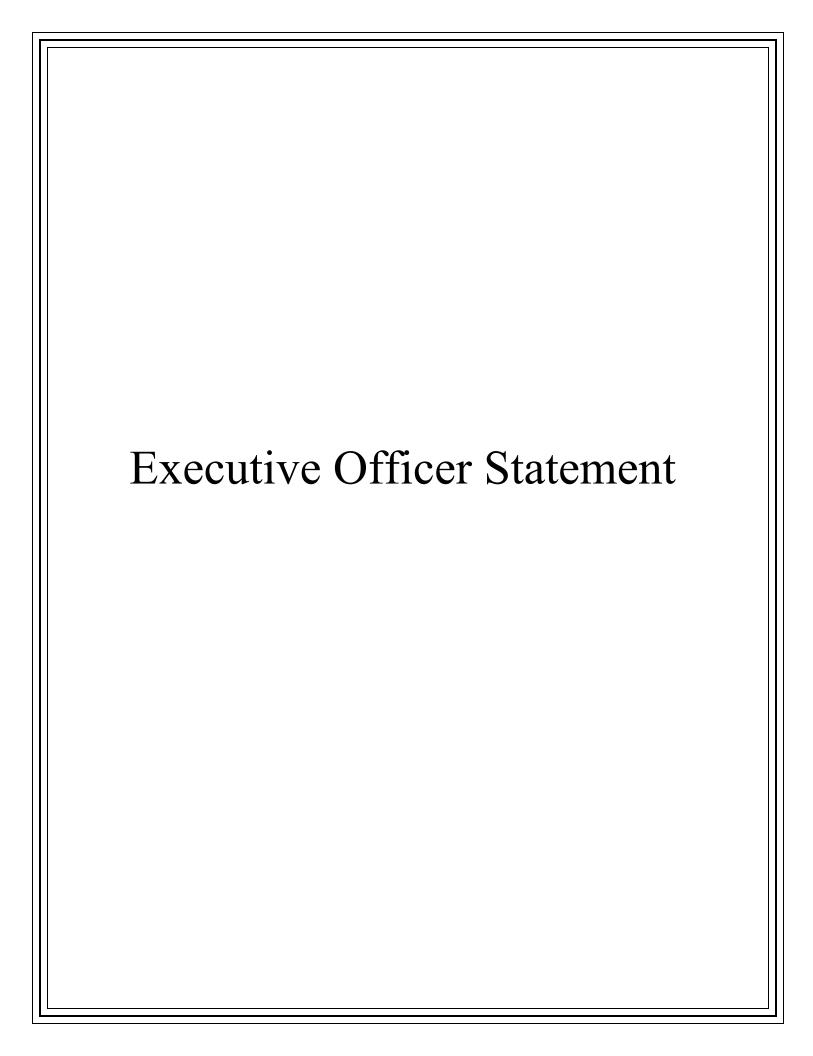
Program	Application No.	School District	County Name
SFP - New Constr.	50/67967-00-000	ALPINE UNION	SAN DIEGO
SFP - New Constr.	50/77388-00-000	BANTA UNIFIED	SAN JOAQUIN
FDK - New Constr.	70/70185-00-001	BIG SPRINGS UNION ELEMENTARY	SISKIYOU
SFP - New Constr.	51/67686-00-003	COLTON JOINT UNIFIED	SAN BERNARDINO
SFP - Mod.	57/67033-00-023	CORONA-NORCO UNIFIED	RIVERSIDE
SFP - Mod.	57/69419-00-000	CUPERTINO UNION	SANTA CLARA
SFP - New Constr.	50/70227-00-000	DELPHIC ELEMENTARY	SISKIYOU
SFP - Mod.	57/67314-00-000	ELK GROVE UNIFIED	SACRAMENTO
SFP - Mod.	57/67314-00-038	ELK GROVE UNIFIED	SACRAMENTO
SFP - Mod.	57/67314-00-039	ELK GROVE UNIFIED	SACRAMENTO
SFP - Mod.	57/62158-00-007	FOWLER UNIFIED	FRESNO
SFP - Mod.	57/62158-00-006	FOWLER UNIFIED	FRESNO
SFP - Mod.	57/62158-00-000	FOWLER UNIFIED	FRESNO
SFP - New Constr.	50/75507-00-000	GRIDLEY UNIFIED	BUTTE
SFP - New Constr.	50/63131-00-000	HEBER ELEMENTARY	IMPERIAL
SFP - Mod.	57/67082-00-012	HEMET UNIFIED	RIVERSIDE
SFP - Mod.	57/67082-00-000	HEMET UNIFIED	RIVERSIDE
SFP - New Constr.	50/10132-01-000	IMPERIAL COUNTY OFFICE OF EDUCATION	IMPERIAL

Program	Application No.	School District	County Name
SFP - New Constr.	50/10132-02-000	IMPERIAL COUNTY OFFICE OF EDUCATION	IMPERIAL
SFP - New Constr.	50/10132-03-000	IMPERIAL COUNTY OFFICE OF EDUCATION	IMPERIAL
SFP - New Constr.	50/73650-00-000	IRVINE UNIFIED	ORANGE
SFP - New Constr.	50/73650-01-000	IRVINE UNIFIED	ORANGE
SFP - New Constr.	50/73650-02-000	IRVINE UNIFIED	ORANGE
SFP - New Constr.	50/73650-03-000	IRVINE UNIFIED	ORANGE
SFP - New Constr.	50/73650-04-000	IRVINE UNIFIED	ORANGE
SFP - New Constr.	50/73650-01-001	IRVINE UNIFIED	ORANGE
SFP - Mod.	57/73650-00-037	IRVINE UNIFIED	ORANGE
SFP - Mod.	57/68916-00-031	JEFFERSON ELEMENTARY	SAN MATEO
SFP - New Constr.	50/68940-00-000	LA HONDA-PESCADERO UNIFIED	SAN MATEO
SFP - New Constr.	50/75218-00-000	LEGGETT VALLEY UNIFIED	MENDOCINO
SFP - New Constr.	50/61721-00-000	LIBERTY UNION HIGH	CONTRA COSTA
SFP - Mod.	57/61200-00-031	LIVERMORE VALLEY JOINT UNIFIED	ALAMEDA
SFP - New Constr.	50/61200-00-005	LIVERMORE VALLEY JOINT UNIFIED	ALAMEDA
SFP - New Constr.	50/61200-00-000	LIVERMORE VALLEY JOINT UNIFIED	ALAMEDA
SFP - Mod.	58/68585-00-003	LODI UNIFIED	SAN JOAQUIN
SFP - New Constr.	50/68593-00-027	MANTECA UNIFIED	SAN JOAQUIN

Program	Application No.	School District	County Name
SFP - New Constr.	50/68593-00-000	MANTECA UNIFIED	SAN JOAQUIN
FDK - NC/Retrofit	70/70052-00-001	MILLVILLE ELEMENTARY	SHASTA
SFP - New Constr.	50/67785-00-000	MOUNTAIN VIEW ELEMENTARY	SAN BERNARDINO
SFP - Mod.	57/66597-00-054	NEWPORT-MESA UNIFIED	ORANGE
SFP - Mod.	57/66597-00-053	NEWPORT-MESA UNIFIED	ORANGE
SFP - Mod.	57/66597-00-052	NEWPORT-MESA UNIFIED	ORANGE
SFP - Mod.	57/66597-00-000	NEWPORT-MESA UNIFIED	ORANGE
SFP - New Constr.	50/71217-00-011	PATTERSON JOINT UNIFIED	STANISLAUS
SFP - New Constr.	50/72744-00-000	PLUMAS ELEMENTARY	YUBA
SFP - New Constr.	50/67215-00-000	RIVERSIDE UNIFIED	RIVERSIDE
SFP - New Constr.	50/67215-00-041	RIVERSIDE UNIFIED	RIVERSIDE
SFP - New Constr.	50/71233-00-000	ROBERTS FERRY UNION ELEMENTARY	STANISLAUS
SFP - Mod.	57/67876-00-000	SAN BERNARDINO CITY UNIFIED	SAN BERNARDINO
SFP - New Constr.	50/67447-01-000	SAN JUAN UNIFIED	SACRAMENTO
SFP - New Constr.	50/67447-02-000	SAN JUAN UNIFIED	SACRAMENTO
SFP - New Constr.	50/67447-03-000	SAN JUAN UNIFIED	SACRAMENTO
SFP - New Constr.	50/67447-04-000	SAN JUAN UNIFIED	SACRAMENTO
SFP - New Constr.	50/67447-05-000	SAN JUAN UNIFIED	SACRAMENTO

Program	Application No.	School District	County Name
SFP - New Constr.	50/67447-06-000	SAN JUAN UNIFIED	SACRAMENTO
SFP - New Constr.	50/67447-07-000	SAN JUAN UNIFIED	SACRAMENTO
SFP - New Constr.	50/67447-08-000	SAN JUAN UNIFIED	SACRAMENTO
SFP - New Constr.	50/67447-04-001	SAN JUAN UNIFIED	SACRAMENTO
SFP - New Constr.	50/61291-00-000	SAN LEANDRO UNIFIED	ALAMEDA
SFP - Mod.	57/61291-00-024	SAN LEANDRO UNIFIED	ALAMEDA
SFP - Mod.	57/61291-00-025	SAN LEANDRO UNIFIED	ALAMEDA
SFP - Mod.	57/61291-00-000	SAN LEANDRO UNIFIED	ALAMEDA
SFP - Mod.	57/68809-00-029	SAN LUIS COASTAL UNIFIED	SAN LUIS OBISPO
SFP - New Constr.	50/69674-00-002	SANTA CLARA UNIFIED	SANTA CLARA
SFP - New Constr.	50/69674-00-000	SANTA CLARA UNIFIED	SANTA CLARA
SFP - New Constr.	50/69674-00-001	SANTA CLARA UNIFIED	SANTA CLARA
SFP - Mod.	57/69823-00-000	SANTA CRUZ CITY HIGH	SANTA CRUZ
SFP - New Constr.	50/10447-00-000	SANTA CRUZ COUNTY OFFICE OF EDUCATION	SANTA CRUZ
SFP - New Constr.	50/63768-00-000	SEMITROPIC ELEMENTARY	KERN
SFP - Mod.	57/72116-00-002	SEQUOIA UNION ELEMENTARY	TULARE
SFP - New Constr.	50/73742-00-000	SIERRA SANDS UNIFIED	KERN
SFP - Mod.	57/73742-00-000	SIERRA SANDS UNIFIED	KERN

Program	Application No.	School District	County Name
FDK - New Constr.	70/75440-00-001	SOLEDAD UNIFIED	MONTEREY
SFP - New Constr.	50/72371-00-000	SONORA ELEMENTARY	TUOLUMNE
SFP - New Constr.	50/75739-00-000	TURLOCK UNIFIED	STANISLAUS
SFP - New Constr.	50/75739-00-007	TURLOCK UNIFIED	STANISLAUS
SFP - Mod.	57/75242-00-000	VAL VERDE UNIFIED	RIVERSIDE
SFP - Mod.	57/75242-00-008	VAL VERDE UNIFIED	RIVERSIDE
SFP - Mod.	57/67934-00-000	VICTOR VALLEY UNION HIGH	SAN BERNARDINO
SFP - Mod.	57/67934-00-005	VICTOR VALLEY UNION HIGH	SAN BERNARDINO
FDK - New Constr.	70/63834-00-002	VINELAND ELEMENTARY	KERN
SFP - New Constr.	50/72710-00-007	WOODLAND JOINT UNIFIED	YOLO
SFP - New Constr.	50/72710-00-000	WOODLAND JOINT UNIFIED	YOLO



# EXECUTIVE OFFICER STATEMENT State Allocation Board Meeting, December 3, 2024

#### PROPOSITION 2 OUTCOME AND FUTURE PLANNING

Proposition 2, the Kindergarten Through Grade 12 Schools and Local Community College Public Education Facilities Modernization, Repair, and Safety Bond Act of 2024, appears to have been approved by a majority of California's voters in the November 5, 2024 general election. Today's agenda includes an action item for the State Allocation Board's (Board's) consideration regarding initial implementation of Proposition 2, subject to certification of the election results by the California Secretary of State on December 13, 2024.

Proposition 2 provides \$8.5 billion in new bond authority for the School Facility Program (SFP) and makes numerous changes to the SFP. Over the course of the next year, Office of Public School Construction (OPSC) staff will conduct a series of stakeholder meetings on behalf of the Board to propose regulatory amendments to implement Proposition 2. After discussion with stakeholders, staff will present recommended regulatory amendments to the Board for consideration and approval beginning in early 2025, followed by submittal of these emergency regulations to the Office of Administrative Law (OAL).

As announced to school districts, county offices of education, and stakeholders on November 7, school districts may continue to submit SFP New Construction and Modernization applications for funding on an ongoing basis. Until further notice, school districts must continue to submit a school board resolution pursuant to SFP Regulation Section 1859.95.1(b) acknowledging, among other certifications, that the application is being submitted while bond authority is currently exhausted.

Following certification of the election results by December 13, 2024, OPSC will update the Workload List and Applications Received Beyond Bond Authority List based on the availability of Proposition 2 bond authority.

### UPCOMING CHARTER SCHOOL FACILITY PROGRAM FILING ROUND

With the passage of Proposition 2, \$600 million\* has been authorized for the Charter School Facilities Program (CSFP). Existing CSFP regulations require applicants seeking a preliminary CSFP apportionment to submit an application during a 120-calendar-day filing round beginning 180 calendar days after an election authorizing additional CSFP funding. Accordingly, subject to certification of the election results by the California Secretary of State on December 13, 2024, a new filing round will open and applications will be accepted beginning **May 4, 2025**, and can be submitted until the round closes on **August 31, 2025**, **at 11:59 p.m.** Applications must be submitted through the OPSC Online Application. Applications received after 11:59 p.m. on August 31, 2025, will not be valid.

If the total amount requested from valid and complete applications exceeds the funding available, a preference points system and funding matrix will be used to prioritize applications for funding, in accordance with CSFP regulations. OPSC will announce dates soon for webinars on the CSFP program and application process. For additional information, please refer to the Charter School Facilities Program webpage.

\*The total amount available for project funding may be reduced by administrative costs of the program for OPSC, the California Department of Education, the California School Finance Authority and the State Controller's Office.

# PROPOSED EMERGENCY REGULATORY AMENDMENTS FOR THE SCHOOL FACILITY PROGRAM

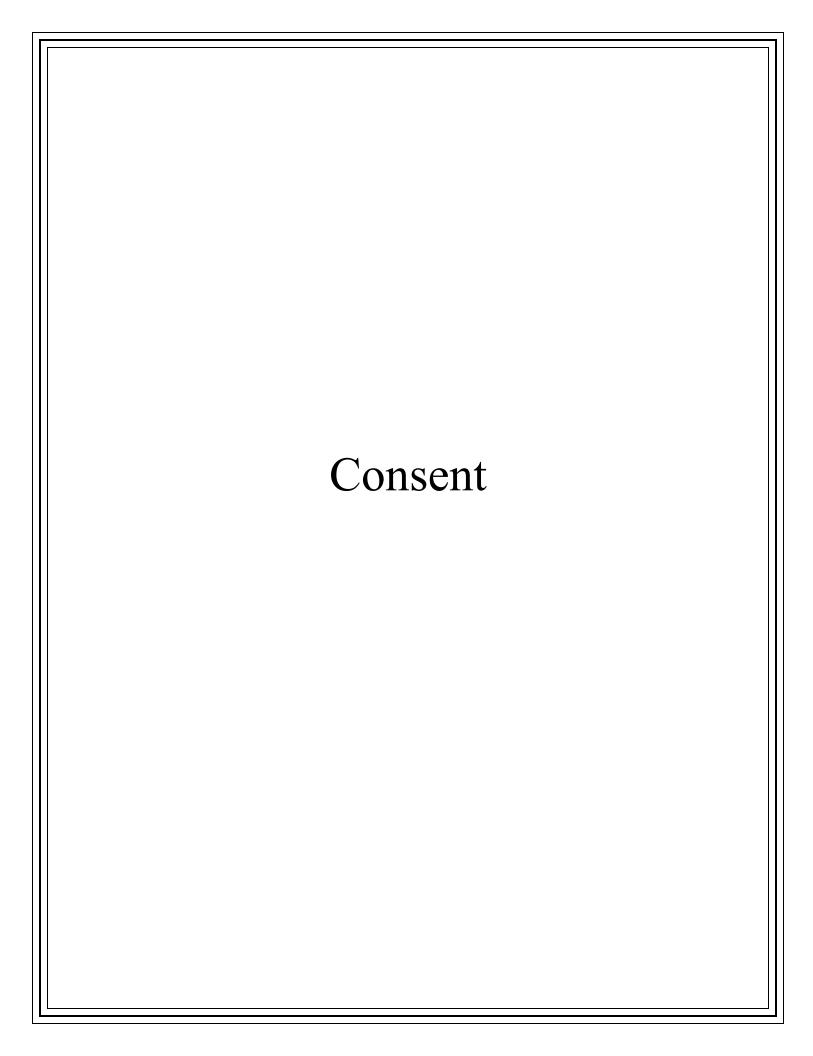
The Board approved emergency regulatory amendments at the September 25, 2024 Board meeting that authorized extended fund release deadlines for projects pertaining to a school facility located on a military installation that is the recipient of a federal grant that requires a local matching share. The emergency regulatory amendments were approved by OAL and became effective on November 1, 2024.

#### **PRIORITY FUNDING ROUND 28**

The 28<sup>th</sup> Priority Funding Filing Round opened on November 13, 2024 and closes at the end of the day on December 12, 2024. Applicants are encouraged to submit Priority Funding requests electronically through OPSC Online. All requests must be received by OPSC before the end of the day on December 12, 2024. These requests will be valid from January 1, 2025 through June 30, 2025.

#### **NEXT MEETING**

The first meeting of 2025 is scheduled for Wednesday, January 22, 2025. The time and location of the meeting will be determined and announced at a later date.



Resolution: 2024-12-17

#### State of California State Allocation Board

### SCHOOL FACILITY PROGRAM

This Resolution of the State Allocation Board (hereafter referred to as the "Board") is applicable to the appropriate sections of the Education Code and is described and filed in the office of the Executive Officer and will be made available to all interested parties as the Resolution pertains to the documents attached hereto. Said documents were acted upon by the Board at its meeting on December 3, 2024.

WHEREAS, the Board has previously approved or determined to be approvable a number of projects for construction or modernization eligibility of facilities for school districts and is making apportionments and/or unfunded approvals for the grant amounts for projects that meet the Board's criteria for the apportionment of grants pursuant to Education Code Sections 17072.10, 17078.52, 17078.70, 17079 or 17074.10 or Board Regulations 1859.81.1 or 1859.83;

WHEREAS, Treasury Regulations Section 1.150-2 require the State (on whose behalf the Board is acting) to declare its reasonable intent to provide grant funding to school districts, in accordance with Board policy and law, for costs of the projects with proceeds of State bonds.

#### NOW THEREFORE, BE IT RESOLVED:

- 1. This Resolution is adopted by the Board for the purposes of establishing compliance with Treasury Regulations Section 1.150-2 and this Resolution does not bind the Board to make any additional apportionment or bind the State to incur any indebtedness.
- 2. The Board anticipates that some or all of the school districts listed on the list of "Projects" referred to in this Resolution will pay certain capital expenditures in connection with some or all of the project's cost prior to the issuance of bonds by the State to pay for the grants for the projects. The reimbursement of such costs is consistent with the State's budgetary and financial circumstances, and in accordance with Board policy, as no other funds or accounts of the State have been budgeted or are available to pay the costs of the projects on either a short-term or a long-term basis.
- 3. The Board, acting on behalf of the State, hereby declares that it is the State's official intent to use proceeds of general obligation bonds and/or General Fund proceeds that may become available for such purpose, consistent with the requirements of law that are in effect at the time the funds are available, to provide grants, in accordance with applicable, laws and regulations.
- 4. This Resolution shall be continuously available for inspection by the general public during normal business hours at the offices of the Board at 707 3<sup>rd</sup> Street, West Sacramento, California, commencing within one week after the date of enactment of this Resolution.
- 5. Any eligibility determination does not constitute a commitment of future funding by the Board.

I, the undersigned, duly authorized as the Executive Officer of the State Allocation Board, do hereby certify the foregoing to be true and correct, and that this Resolution was adopted at a meeting of said Board on December 3, 2024 at Sacramento, California.

Rebucca Kin

State Allocation Board

# REPORT OF THE EXECUTIVE OFFICER State Allocation Board Meeting, December 3, 2024

### FACILITY HARDSHIP / REHABILITATION PROGRAM

#### SCHOOL DISTRICT DATA

School District: <u>San Bernardino City Unified</u> Application Number: 51/67876-00-003

Total District Enrollment: 49,407

County: San Bernardino

School Name: <u>Pacific High</u> Project Grade Level: <u>9-12</u> Financial Hardship: <u>No</u>

### TYPE OF REQUEST

State Allocation Board (Board) Apportionment for a School Facility Program (SFP) Seismic Mitigation Program (SMP) Replacement project.

Total Project Cost: \$10,485,384.00 Cost to the State: \$5,242,692.00

#### **DESCRIPTION**

#### DESCRIPTION OF HEALTH AND SAFETY THREAT

A report by KNA Structural Engineers, Inc., dated May 25, 2018, identifies several structural deficiencies in the Auditorium Building (Building T) located at the Pacific High School site. The report referenced deficiencies with the wall anchorage and wall support designs of the structure. All the material insufficiencies identified in the report render the Auditorium Building (Building T) at high risk of collapse in the event of seismic activity. The Auditorium Building (Building T) qualifies for the SMP based on the qualifying criteria in Education Code Section 17075.10 and SFP Regulation Section 1859.82.2.

#### SCOPE OF PROJECT

The scope of the project includes the demolition and replacement of the Auditorium Building (Building T) at the Pacific High School site.

This is a resubmittal of project 51/67876-00-002, approved at the May 24, 2023 State Allocation Board meeting.

### STATUS OF SCHOOL SITE

The District has awarded the contract and the Notice to Proceed has been issued. The construction is underway and anticipated to be completed by June 2026.

#### **QUALIFYING CRITERIA**

#### **GOVERNMENT/STATE LEVEL CONCURRENCE**

The Auditorium Building (Building T) was classified as a Most Vulnerable Category 2 Building type as defined in SFP regulations and has met qualifying criteria of the SMP. The Division of the State Architect (DSA) has approved the District for Phase One (Eligibility Evaluation) and Phase Two (Replacement Option Analysis and Design Criteria) as well as providing final plan approval. These approvals enable the District to apply for funding from the Board.

Staff Supports the District's Request: Yes

### SITE VISIT COMPLETED BY STAFF

Staff accepted detailed reports from industry specialists and DSA approval in lieu of a site visit.

#### <u>AUTHORITY</u>

See Attachment A

#### RECOMMENDATIONS

- Approve the District's request for an Apportionment for Replacement funding for the replacement of the Auditorium Building (Building T) at the Pacific High School Site, pursuant to SFP Regulation Section 1859.82.2(b) as shown on Attachment B.
- 2. Provide that the District's Modernization eligibility will be reset for the Auditorium Building (Building T) to the date of Apportionment for this project.

### <u>AUTHORITY</u>

### **Seismic Mitigation Program – Replacement Projects**

(as of August 31, 2020)

Education Code (EC) Section 17075.10(a) states:

A school district may apply for hardship assistance in cases of extraordinary circumstances. Extraordinary circumstances may include, but are not limited to, the need to repair, reconstruct, or replace the most vulnerable school facilities that are identified as a Category 2 building, as defined in the report submitted pursuant to Section 17317, determined by the department to pose an unacceptable risk of injury to its occupants in the event of a seismic event.

SFP Regulation Section 1859.82 states, "A school district may apply for Facility Hardship, including Seismic Mitigation, Program assistance in cases of extraordinary circumstances that have caused an imminent health and safety threat."

SFP Regulation Section 1859.82.2 states that "A school district is eligible for funding to repair, reconstruct, or replace the Most Vulnerable Category 2 Buildings which were originally constructed to be used as School Facilities and pose an unacceptable risk of injury to its occupants in the event of seismic activity. Program eligibility is determined by the Division of the State Architect while determination of grant funding is determined by the Board based on the following criteria.

Notwithstanding Sections 1859.93 and 1859.93.1, all applications for the seismic mitigation of the Most Vulnerable Category 2 Buildings shall be funded in the order of receipt of an Approved Application for funding. Any grants provided for the purpose of this section shall be provided as a new construction project and allocated on a 50 percent state share basis."

SFP Regulation Section 1859.82.2(a) states,

- (a) Seismic mitigation projects must meet all of the following requirements:
- (1) The construction contract was executed on or after May 20, 2006:
- (2) The project funding provided shall be for the minimum work necessary to obtain DSA approval;
- (3) The School Building is designed for occupancy by students and staff; and
- (4) The DSA concurs with a report by a structural engineer, which identifies structural deficiencies that pose an unacceptable risk of injury to its occupants in a seismic event. The structural engineers report shall conform to the guidelines prepared by the DSA, in accordance with Education Code Section 17310.

If the unacceptable risk of injury is due to the presence of faulting, liquefaction or landslide, these hazards must be documented by a geological hazards report prepared by an engineering geologist in accordance with California Building Code, Part 2, Chapter 18, section 1803A and with concurrence of the California Geological Survey

SFP Regulation Section 1859.82.2(b) states in part, "To qualify for replacement funding for School Buildings, the district must submit an Approved Application for funding and either (1) or (2) below:

- (1) For School Buildings that are lost, destroyed, or unable to be repaired, ...
- (2) For School Buildings with interior square footage to be mitigated ...."

Facility	Elementary	Middle School	High School
	School Pupils	Pupils	Pupils
Multi-Purpose (includes food service)	5.3 sq. ft. per	5.3 sq. ft. per	6.3 sq. ft. per
	pupil minimum	pupil minimum	pupil minimum
	4,000 sq. ft.	5,000 sq. ft.	8,200 sq. ft.
Toilet	3 sq. ft. per	4 sq. ft. per pupil	5 sq. ft. per pupil
	pupil minimum	minimum 300 sq.	minimum 300 sq.
	300 sq. ft.	ft.	ft.
Gymnasium (includes shower/locker area)	N/A	12.9 sq. ft. per pupil minimum 6,828 sq. ft. maximum 16,000 sq. ft.	15.3 sq. ft. per pupil minimum 8,380 sq. ft. maximum 18,000 sq. ft.
School Administration	3 sq. ft. per	3 sq. ft. per pupil	4 sq. ft. per pupil
	pupil minimum	minimum 600 sq.	minimum 800 sq.
	600 sq. ft.	ft.	ft.
Library/Media Center	2.3 sq. ft. per	3.3 sq. ft. per	4.3 sq. ft. per
	pupil plus 600	pupil plus 600	pupil plus 600
	sq. ft.,	sq. ft.	sq. ft.
	minimum 960	minimum 960 sq.	minimum 960 sq.
	sq. ft.	ft.	ft.
Kindergarten Classrooms (including Transitional Kindergarten)	1,350 sq. ft. for each replacement classroom.	NA	NA
Classrooms (1 <sup>st</sup> -12 <sup>th</sup> grade)	960 sq. ft. for each replacement classroom	960 sq. ft. for each replacement classroom	960 sq. ft. for each replacement classroom
Computer instructional support area, Industrial and Technology/Education Laboratory	960 sq. ft. for each replacement classroom.	960 sq. ft. for each replacement classroom.	960 sq. ft. for each replacement classroom.
Laboratory Classrooms (including science and consumer home economics. (Does not include Industrial and Technology/Education Laboratory)	1,300 sq. ft. for each replacement classroom.	1,300 sq. ft. for each replacement classroom.	1,300 sq. ft. for each replacement classroom.

Section 1859.61. Adjustments to the Modernization Baseline Eligibility.

- (I) Adjusted upon Board receipt of the local school board resolution acknowledging that the buildings have been removed from K-12 classroom use, as follows:
- (1) School Buildings and/or classrooms that receive replacement funding via the New Construction Grant or the Facility Hardship Square Footage Grant pursuant to Section 1859.82.1 or Section 1859.82.2.
- (2) School Buildings and/or classrooms that were originally included in the district's baseline eligibility and were later demolished or removed from classroom use due to health and/or safety concerns that meet the requirements of Regulation Section 1859.82.1 or 1859.82.2 as verified by OPSC, except the district did not have the current enrollment to support the replacement and funding of those School Buildings and/or classrooms. Buildings and/or classrooms removed from K-12 classroom use that remain on the school site will be identified on a list published on OPSC's website.

For (I)(1) the building age shall be reset to the date of the Apportionment for the corresponding project. For (I)(2) the building shall be removed from the classroom inventory used to establish modernization eligibility at the site.

SAB Meeting: December 3, 2024

APPLICANT DATA

San Bernardino City Unified PTN: 67876 - 424 Applicant:

**Application No:** 51/67876-00-003 County: San Bernardino

Pacific High District-wide School Name: Filing Basis:

#### HISTORY OF PROJECT FUNDING

						State
	Fund	Proposition	Previously		Authorized	Apportionment
	Code		Authorized		This Action	This Action
State Share						
Seismic Mitigation Grant	001-2324	GF	\$	\$	5,242,692.00 \$	5,242,692.00
Applicant Share						
District Contribution					5,242,692.00	
Total			\$ 0.00	\$_	10,485,384.00 \$	5,242,692.00
Funding Source: Genera	I Funds FY 2	2023/2024				

APPLICATION DATA		PROGRAM GRANT DATA				
Type of Project:	High School	Facility Hardship Replacement Other		4,569,278.00		
		Service Site Development	\$	576,442.00		
Addition to Existing Site:	No	Utilities	\$	96,972.00		
Recommended Acres:	38.9	Total State Share (50%)	_	5,242,692.00		
Existing Acres:	49.34	Applicant Share (50%)		5,242,692.00		
Fac. Hardship Replacement Toilet (sq. ft.):	t 0.00	Total Project Cost	\$	10,485,384.00		

Fac. Hardship Replacement 17,642.00

Other (sq.ft.):

#### STIPULATED TERMS & NEXT STEPS

A valid Fund Release Authorization (Form SAB 50-05) must be signed by the designated District Representative and must be received by the Office of Public School Construction prior to 11:59 p.m. within 180 calendar days of SAB approval of the Apportionment for this project. The form may be submitted electronically via OPSC Online or via email to OPSCApplicationReviewTeam@dgs.ca.gov.

The Applicant shall ensure that it is in compliance with all applicable laws, regulations and certifications it made on the program forms.

The Applicant is required to submit a signed Grant Agreement for the project prior to or concurrent with a valid Fund Release Authorization (Form SAB 50-05). Failure to submit an executed Grant Agreement and valid Form SAB 50-05 prior to the deadline shall result in the Apportionment being rescinded without further board action.

The Applicant is responsible for ensuring that the project is compliant with Prevailing Wage Monitoring and/or Labor Compliance Program requirements at the time construction contracts are executed and/or construction commenced.

## FACILITY HARDSHIP / REHABILITATION PROGRAM

#### SCHOOL DISTRICT DATA

School District: Cascade Union Elementary

Application Number: <u>58/69914-00-001</u>

Total District Enrollment: 1,453

County: Shasta

School Name: Meadow Lane Elementary

Project Grade Level: <u>K-8</u> Financial Hardship: No

#### TYPE OF REQUEST

State Allocation Board (Board) Apportionment for a School Facility Program (SFP) Facility Hardship Program rehabilitation project.

Total Project Cost: \$668,745.00 Cost to the State: \$401,247.00

#### **DESCRIPTION**

#### **DESCRIPTION OF HEALTH AND SAFETY THREAT**

A structural evaluation by Response Structural Engineers dated January 9, 2023, and revised on December 20, 2023, finds multiple issues with the roofing in the covered walkways adjacent to Wings 100, 200, and 500 on the Meadow Lane Elementary campus, including advanced dry-rot, spongy glulam beams, and rotted decking and fascia, likely the result of failure in the roofing system. The report states that these issues create an imminent health and safety threat to students and staff.

#### **SCOPE OF PROJECT**

The minimum work necessary to mitigate the health and safety threat includes the replacement of rotted framing, decking and fascia, strengthening of glulam beams by sistering new members along the existing beams, and treatment of the new and existing beams with an exterior grade primer and paint system.

#### STATUS OF SCHOOL SITE

The District has selected a contractor and intends to start construction at the end of the 2024-2025 school year. The goal is to have the work completed prior to start of the 2025/2026 school year in August 2025.

#### **QUALIFYING CRITERIA**

#### **GOVERNMENT/STATE LEVEL CONCURRENCE**

The Division of the State Architect has provided written concurrence that the conditions detailed in the industry specialist's report pose a threat to the health and safety of students and must be corrected, and that the work included in the approved project plans is the minimum work necessary to mitigate the identified issues.

Staff Supports the District's Request: Yes

#### SITE VISIT COMPLETED BY STAFF

Staff accepted a detailed report from an industry specialist in lieu of a site visit.

#### AUTHORITY

See Attachment A

#### **RECOMMENDATION**

Approve the District's request for an Apportionment to rehabilitate the covered walkways on the Meadow Lane Elementary campus, pursuant to SFP Regulation Section 1859.82.1, as shown on Attachment B.

#### ATTACHMENT A

#### <u>AUTHORITY</u>

### Facility Hardship Program – Rehabilitation Projects

(as of August 31, 2020)

Education Code (EC) Section 17075.10(a) states:

A school district may apply for hardship assistance in cases of extraordinary circumstances. Extraordinary circumstances may include, but are not limited to, the need to repair, reconstruct, or replace the most vulnerable school facilities that are identified as a Category 2 building, as defined in the report submitted pursuant to Section 17317, determined by the department to pose an unacceptable risk of injury to its occupants in the event of a seismic event.

SFP Regulation Section 1859.82 states, "A school district may apply for Facility Hardship, including Seismic Mitigation, Program assistance in cases of extraordinary circumstances that have caused an imminent health and safety threat."

SFP Regulation Section 1859.82.1 states that "a district is eligible for Facility Hardship funding to repair, replace, or construct School Buildings or related required components that are currently causing a health and safety threat to the students and/or staff. Projects solely to replace components that have reached the end of their useful life, perform routine maintenance or repair, issues resulting from the deferment of routine maintenance or repair, lack of current code compliance, or the addition of components that were not previously existing, do not meet the qualifying criteria of the program. However, this work may be incorporated into a qualifying Facility Hardship application if it is required to be completed to gain DSA approval."

SFP Regulation Section 1859.82.1(c) states,

Districts may qualify for funding to rehabilitate their School Buildings, components of School Buildings, or school site conditions. Factors to be considered by the Board may include (1) or (2) below:

- (1) School Buildings where the minimum cost to mitigate the health and safety threat and remain in the School Building is 50 percent or less of the Current Replacement Cost.
- (2) Components of the School Buildings or school sites conditions are causing a health and safety threat to students and/or staff.

SAB Meeting:

**December 3, 2024** 

**APPLICANT DATA** 

Applicant: Cascade Union Elementary

**PTN:** 69914 - 37

**Application No:** 58/69914-00-001

County: Shasta

School Name: Meadow Lane Elementary

		HISTORY OF	PROJ	ECT FUNDING				
	Fund Code	Proposition		Previously Authorized		Authorized This Action		State Apportionment This Action
State Share								
Facility Hardship Grant	001-2324	GF	\$		\$	401,247.00	\$	401,247.00
Applicant Share								
<b>District Contribution</b>						267,498.00		
Total			\$	0.00	\$	668,745.00	\$	401,247.00
Funding Source: G	eneral Funds	FY 2023/2024			_		-	
APPLICA	ATION DATA			Р	RO	GRAM GRANT D	<b>4</b> T <i>A</i>	4
Type of Project:	Е	lementary Schoo	l R	ehabilitation			\$	396,102.00
			P	roject Assistanc	е		\$	5,145.00
			T	otal State Share	(60°	<b>%</b> )	-	401,247.00
Recommended Acres:		7.6	Α	pplicant Share (4	40%	)		267,498.00
<b>Existing Acres:</b>		10.82	T	otal Project Cost	t		\$	668,745.00
		STIPULATED T	ERMS	& NEXT STEPS	}			

A valid Fund Release Authorization (Form SAB 50-05) must be signed by the designated District Representative and must be received by the Office of Public School Construction prior to 11:59 p.m. within 180 calendar days of SAB approval of the Apportionment for this project. The form may be submitted electronically via OPSC Online or via email to OPSCApplicationReviewTeam@dgs.ca.gov.

The Applicant shall ensure that it is in compliance with all applicable laws, regulations and certifications it made on the program forms.

The Applicant is required to submit a signed Grant Agreement for the project prior to or concurrent with a valid Fund Release Authorization (Form SAB 50-05). Failure to submit an executed Grant Agreement and valid Form SAB 50-05 prior to the deadline shall result in the Apportionment being rescinded without further board action.

The Applicant is responsible for ensuring that the project is compliant with Prevailing Wage Monitoring and/or Labor Compliance Program requirements at the time construction contracts are executed and/or construction commenced.

## FACILITY HARDSHIP / REHABILITATION PROGRAM

#### SCHOOL DISTRICT DATA

School District: <u>Junction Elementary</u> School Name: <u>Junction Elementary</u>

Application Number: <u>58/70367-00-001</u> Project Grade Level: <u>TK-8</u> Total District Enrollment: 72 Financial Hardship: Yes

County: Siskiyou

#### TYPE OF REQUEST

State Allocation Board (Board) Apportionment for a School Facility Program (SFP) Facility Hardship Program rehabilitation project.

Total Project Cost: \$646,415.00 Cost to the State: \$509,711.00

#### **DESCRIPTION**

#### DESCRIPTION OF HEALTH AND SAFETY THREAT

A report issued by Frontier Consulting Engineers on November 10, 2023, indicated that the HVAC system at Junction Elementary School, which consisted of a hydronic heating boiler system with piping designed to distribute heated water to fan coils across the premises, experienced a catastrophic failure in September 2022. This failure resulted in the complete loss of heating, cooling, ventilation, and hot water services, thereby posing a significant health and safety risk to the school's occupants and necessitating a temporary closure of the school. The report further explains the lack of sufficient heating and ventilation system resulted an unhealthy and unsafe environment for occupancy by students and staff due to the climate conditions of Somes Bar. Local weather records indicate that the Somes Bar region typically experiences average low temperatures ranging from 30 to 40 degrees Fahrenheit for eight months each year. These low temperatures align with the academic calendar, creating an untenable situation in which students and staff would be situated in facility lacking adequate heating and ventilation.

#### SCOPE OF PROJECT

The minimum work necessary to mitigate the health and safety threat involves substituting the current hydronic heating and ventilation system with a straightforward HVAC system that operates independently of a pressurized hot water system. Furthermore, it is advisable to implement a heat pump system featuring individual heat pumps for each classroom, ensuring that the overall heating system of the school does not rely on the functionality of a single unit.

#### STATUS OF SCHOOL SITE

The District contracted for the replacement HVAC system in October 2023 and the installation of the new HVAC system was completed by January 2024.

#### **QUALIFYING CRITERIA**

#### **GOVERNMENT/STATE LEVEL CONCURRENCE**

The Division of the State Architect (DSA) has provided written concurrence that supports the industry specialist's findings and recommended work to mitigate the health and safety threat.

Staff Supports the District's Request: Yes

#### SITE VISIT COMPLETED BY STAFF

Staff accepted a detailed report from an industry specialist in lieu of a site visit.

#### <u>AUTHORITY</u>

See Attachment A

#### **RECOMMENDATION**

Approve the District's request for an Apportionment to replace the existing hydronic heating and ventilation system with a simple HVAC system and install a heat pump system at the Junction Elementary site, pursuant to SFP Regulation Section 1859.82.1(c) as shown on Attachment B.

#### ATTACHMENT A

#### <u>AUTHORITY</u>

## Facility Hardship Program – Rehabilitation Projects

(as of August 31, 2020)

Education Code (EC) Section 17075.10(a) states:

A school district may apply for hardship assistance in cases of extraordinary circumstances. Extraordinary circumstances may include, but are not limited to, the need to repair, reconstruct, or replace the most vulnerable school facilities that are identified as a Category 2 building, as defined in the report submitted pursuant to Section 17317, determined by the department to pose an unacceptable risk of injury to its occupants in the event of a seismic event.

SFP Regulation Section 1859.82 states, "A school district may apply for Facility Hardship, including Seismic Mitigation, Program assistance in cases of extraordinary circumstances that have caused an imminent health and safety threat."

SFP Regulation Section 1859.82.1 states that "a district is eligible for Facility Hardship funding to repair, replace, or construct School Buildings or related required components that are currently causing a health and safety threat to the students and/or staff. Projects solely to replace components that have reached the end of their useful life, perform routine maintenance or repair, issues resulting from the deferment of routine maintenance or repair, lack of current code compliance, or the addition of components that were not previously existing, do not meet the qualifying criteria of the program. However, this work may be incorporated into a qualifying Facility Hardship application if it is required to be completed to gain DSA approval."

SFP Regulation Section 1859.82.1(c) states,

Districts may qualify for funding to rehabilitate their School Buildings, components of School Buildings, or school site conditions. Factors to be considered by the Board may include (1) or (2) below:

- (1) School Buildings where the minimum cost to mitigate the health and safety threat and remain in the School Building is 50 percent or less of the Current Replacement Cost.
- (2) Components of the School Buildings or school sites conditions are causing a health and safety threat to students and/or staff.

#### **SAB Meeting:**

December 3, 2024

APPLICANT DATA

Applicant: Junction Elementary **Application No:** 58/70367-00-001

PTN: County:

Siskiyou

70367 - 002

School Name: **Junction Elementary** 

	HISTORY OF PROJECT FUNDING									
	Fund Code	Proposition		Previously Authorized	Authorized This Action	State Apportionment This Action				
State Share										
<b>Facility Hardship Grant</b>	001-2324	GF	\$	\$	387,849.00	\$ 387,849.00				
<b>Applicant Share</b>										
<b>District Contribution</b>					136,704.00					
Financial Hardship	001-2324	GF			121,862.00	121,862.00				
Total			\$	0.00 \$	646,415.00	\$ 509,711.00				
Funding Source:	<b>General Funds F</b>	Y 2023/2024	_			<del></del>				

APPLICATION	DATA	PROGRAM GR	RANT DATA	
Type of Project: Elementary School		Rehabilitation	\$	318,920.00
		Geographic Location	\$	63,784.00
		Project Assistance	\$	5,145.00
Recommended Acres:	2.9	Total State Share (60%)		387,849.00
Existing Acres:	2.43	Applicant Share (40%)		258,566.00
Geographic Location:	20 %	Total Project Cost	\$	646,415.00

#### STIPULATED TERMS & NEXT STEPS

A valid Fund Release Authorization (Form SAB 50-05) must be signed by the designated District Representative and must be received by the Office of Public School Construction prior to 11:59 p.m. within 365 calendar days of SAB approval of the Apportionment for this project. The form may be submitted electronically via OPSC Online or via email to OPSCApplicationReviewTeam@dgs.ca.gov.

The Applicant shall ensure that it is in compliance with all applicable laws, regulations and certifications it made on the program forms.

The Applicant is required to submit a signed Grant Agreement for the project prior to or concurrent with a valid Fund Release Authorization (Form SAB 50-05). Failure to submit an executed Grant Agreement and valid Form SAB 50-05 prior to the deadline shall result in the Apportionment being rescinded without further board action.

The Applicant is responsible for ensuring that the project is compliant with Prevailing Wage Monitoring and/or Labor Compliance Program requirements at the time construction contracts are executed and/or construction commenced.

## FACILITY HARDSHIP / REHABILITATION PROGRAM

#### SCHOOL DISTRICT DATA

School District: <u>Los Angeles Unified</u> School Name: <u>Venice Senior High</u>

Application Number: <u>58/64733-00-005</u> Project Grade Level: <u>9-12</u> Total District Enrollment: 529,902 Financial Hardship: No

County: Los Angeles

#### TYPE OF REQUEST

State Allocation Board (Board) approval for Apportionment for a School Facility Program (SFP) Seismic Mitigation Program (SMP) Rehabilitation project.

Total Project Cost: \$2,885,648.00 Cost to the State: \$1,442,824.00

#### **DESCRIPTION**

#### DESCRIPTION OF HEALTH AND SAFETY THREAT

The lunch shelter at the Venice Senior High school site was built in the late 1970s and contains reinforced concrete cantilever columns. A report by IDS Group, Inc., dated February 22, 2012, identified several structural deficiencies in the lunch shelter structure. The report references insufficiencies with the structure including "insufficient strength of columns and foundations" and "excessive drift of the columns" that render the structure at high risk of collapse in the event of seismic activity. The structure qualifies for the SMP based on the qualifying criteria in Education Code Section 17075.10 and SFP Regulation Section 1859.82.2.

#### SCOPE OF PROJECT

The scope of this project includes the demolition and replacement of the lunch shelter at the Venice Senior High School site.

#### STATUS OF SCHOOL SITE

Construction was completed in 2020 and the structure is open for occupancy to students and staff.

#### **QUALIFYING CRITERIA**

#### **GOVERNMENT/STATE LEVEL CONCURRENCE**

The lunch shelter structure was classified as a Most Vulnerable Category 2 Building type as defined in SFP regulations and has met qualifying criteria of the SMP. The Division of the State Architect (DSA) has approved the District for Phase One (Eligibility Evaluation), Phase Two (Replacement Option Analysis), and final plan approval. These approvals enable the District to apply for funding from the Board.

Staff Supports the District's Request: Yes

#### SITE VISIT COMPLETED BY STAFF

Staff accepted detailed reports from industry specialists and DSA approval in lieu of a site visit.

#### <u>AUTHORITY</u>

See Attachment A

#### **RECOMMENDATION**

Approve the District's request for an Apportionment for rehabilitation funding that will be used to replace the lunch shelter structure at the Venice Senior High School site, pursuant to SFP Regulation Section 1859.82.2 as provided on Attachment B.

#### ATTACHMENT A

#### <u>AUTHORITY</u>

### Facility Hardship Program – Rehabilitation Projects

(as of August 31, 2020)

Education Code (EC) Section 17075.10(a) states:

A school district may apply for hardship assistance in cases of extraordinary circumstances. Extraordinary circumstances may include, but are not limited to, the need to repair, reconstruct, or replace the most vulnerable school facilities that are identified as a Category 2 building, as defined in the report submitted pursuant to Section 17317, determined by the department to pose an unacceptable risk of injury to its occupants in the event of a seismic event.

SFP Regulation Section 1859.82 states, "A school district may apply for Facility Hardship, including Seismic Mitigation, Program assistance in cases of extraordinary circumstances that have caused an imminent health and safety threat."

SFP Regulation Section 1859.82.1 states that "a district is eligible for Facility Hardship funding to repair, replace, or construct School Buildings or related required components that are currently causing a health and safety threat to the students and/or staff. Projects solely to replace components that have reached the end of their useful life, perform routine maintenance or repair, issues resulting from the deferment of routine maintenance or repair, lack of current code compliance, or the addition of components that were not previously existing, do not meet the qualifying criteria of the program. However, this work may be incorporated into a qualifying Facility Hardship application if it is required to be completed to gain DSA approval."

SFP Regulation Section 1859.82.1(c) states,

Districts may qualify for funding to rehabilitate their School Buildings, components of School Buildings, or school site conditions. Factors to be considered by the Board may include (1) or (2) below:

- (1) School Buildings where the minimum cost to mitigate the health and safety threat and remain in the School Building is 50 percent or less of the Current Replacement Cost.
- (2) Components of the School Buildings or school sites conditions are causing a health and safety threat to students and/or staff.

#### SAB Meeting:

December 3, 2024

APPLICANT DATA

Applicant:Los Angeles UnifiedApplication No:58/64733-00-005

geles Unified PTN: 33-00-005 County:

64733 - 5226 Los Angeles

School Name: Venice Senior High

HISTORY OF PROJECT FUNDING								
	Fund Code	Proposition		Previously Authorized		Authorized This Action	State Apportionment This Action	
State Share								
<b>Seismic Mitigation Grant</b>	001-2324	GF	\$		\$	1,442,824.00 \$	1,442,824.00	
Applicant Share								
<b>District Contribution</b>						1,442,824.00		
Total			\$	0.00	\$	2,885,648.00 \$	1,442,824.00	
Funding Source:	General Funds	FY 2023/2024	_		_			

APPLICATION DATA		PROGRAM GRA	ANT DATA	
Type of Project:	High School	Rehabilitation	\$	1,442,824.00
		Total State Share (50%)		1,442,824.00
		Applicant Share (50%)		1,442,824.00
Recommended Acres:	52.1	Total Project Cost	\$	2,885,648.00
Existing Acres:	28.8			

#### STIPULATED TERMS & NEXT STEPS

A valid Fund Release Authorization (Form SAB 50-05) must be signed by the designated District Representative and must be received by the Office of Public School Construction prior to 11:59 p.m. within 180 calendar days of SAB approval of the Apportionment for this project. The form may be submitted electronically via OPSC Online or via email to OPSCApplicationReviewTeam@dgs.ca.gov.

The Applicant shall ensure that it is in compliance with all applicable laws, regulations and certifications it made on the program forms.

The Applicant is required to submit a signed Grant Agreement for the project prior to or concurrent with a valid Fund Release Authorization (Form SAB 50-05). Failure to submit an executed Grant Agreement and valid Form SAB 50-05 prior to the deadline shall result in the Apportionment being rescinded without further board action.

The Applicant is responsible for ensuring that the project is compliant with Prevailing Wage Monitoring and/or Labor Compliance Program requirements at the time construction contracts are executed and/or construction commenced.

## FACILITY HARDSHIP / REHABILITATION PROGRAM

#### SCHOOL DISTRICT DATA

School District: <u>Los Angeles Unified</u>
Application Number: 58/64733-00-006

Total District Enrollment: 529,902

County: Los Angeles

School Name: Crenshaw Senior High

Project Grade Level: <u>9-12</u> Financial Hardship: <u>No</u>

#### TYPE OF REQUEST

State Allocation Board (Board) approval for Apportionment for a School Facility Program (SFP) Seismic Mitigation Program (SMP) Rehabilitation project.

Total Project Cost: \$1,718,472.00 Cost to the State: \$859,236.00

#### **DESCRIPTION**

#### DESCRIPTION OF HEALTH AND SAFETY THREAT

The original multipurpose building and attached lunch shelter at the Crenshaw High school site were designed in the late 1960s and contains concrete bearing shear walls with reinforced brick masonry structural elements. A report by KPFF Consulting Engineers, dated April 25, 2017, examines the multipurpose room and lunch shelter buildings and identifies several structural deficiencies in the original structure. The report references material insufficiencies and "inadequate lateral force-resisting/cantilevered diaphragms" with the lunch shelter including the existing diaphragm has inadequate shear strength and lacks lines of seismic resistance that render the facilities at high risk of collapse in the event of seismic activity. The buildings qualify for the SMP based on the qualifying criteria in Education Code Section 17075.10 and SFP Regulation Section 1859.82.2.

#### SCOPE OF PROJECT

The scope of this project includes the demolition and replacement of the unenclosed area of lunch shelter that is attached to the multipurpose room building.

#### STATUS OF SCHOOL SITE

Construction was completed in 2021, and the building is open for occupancy to students and staff.

#### **QUALIFYING CRITERIA**

#### **GOVERNMENT/STATE LEVEL CONCURRENCE**

The lunch shelter and food service area were classified as a Most Vulnerable Category 2 Building type as defined in SFP regulations and has met qualifying criteria of the SMP. The Division of the State Architect (DSA) has approved the District for Phase One (Eligibility Evaluation), Phase Two (Replacement Option Analysis) and final plan approval. These approvals enable the District to apply for funding from the Board.

Staff Supports the District's Request: Yes

#### SITE VISIT COMPLETED BY STAFF

Staff accepted detailed reports from industry specialists and DSA approval in lieu of a site visit.

#### <u>AUTHORITY</u>

See Attachment A

#### **RECOMMENDATION**

Approve the District's request for an Apportionment for rehabilitation funding that will be used to replace the unenclosed lunch shelter area that was attached to the multipurpose building at the Crenshaw Senior High School site, pursuant to SFP Regulation Section 1859.82.2 as provided on Attachment B.

#### ATTACHMENT A

#### <u>AUTHORITY</u>

### Facility Hardship Program – Rehabilitation Projects

(as of August 31, 2020)

Education Code (EC) Section 17075.10(a) states:

A school district may apply for hardship assistance in cases of extraordinary circumstances. Extraordinary circumstances may include, but are not limited to, the need to repair, reconstruct, or replace the most vulnerable school facilities that are identified as a Category 2 building, as defined in the report submitted pursuant to Section 17317, determined by the department to pose an unacceptable risk of injury to its occupants in the event of a seismic event.

SFP Regulation Section 1859.82 states, "A school district may apply for Facility Hardship, including Seismic Mitigation, Program assistance in cases of extraordinary circumstances that have caused an imminent health and safety threat."

SFP Regulation Section 1859.82.1 states that "a district is eligible for Facility Hardship funding to repair, replace, or construct School Buildings or related required components that are currently causing a health and safety threat to the students and/or staff. Projects solely to replace components that have reached the end of their useful life, perform routine maintenance or repair, issues resulting from the deferment of routine maintenance or repair, lack of current code compliance, or the addition of components that were not previously existing, do not meet the qualifying criteria of the program. However, this work may be incorporated into a qualifying Facility Hardship application if it is required to be completed to gain DSA approval."

SFP Regulation Section 1859.82.1(c) states,

Districts may qualify for funding to rehabilitate their School Buildings, components of School Buildings, or school site conditions. Factors to be considered by the Board may include (1) or (2) below:

- (1) School Buildings where the minimum cost to mitigate the health and safety threat and remain in the School Building is 50 percent or less of the Current Replacement Cost.
- (2) Components of the School Buildings or school sites conditions are causing a health and safety threat to students and/or staff.

#### SAB Meeting:

December 3, 2024

**APPLICANT DATA** 

County:

**Applicant:** Los Angeles Unified **Application No:** 58/64733-00-006

**PTN:** 64733 - 4871,5259

Application No: School Name:

Crenshaw Senior High

Los Angeles

HISTORY	OF PRO	JECT	FUNDING
---------	--------	------	---------

	Fund	Proposition		Previously	Authorized	State Apportionment			
	Code	-		Authorized	This Action	This Action			
State Share									
Seismic Mitigation Grant	001-2324	GF	\$	\$	859,236.00 \$	859,236.00			
Applicant Share									
District Contribution					859,236.00				
Total			\$	0.00 \$	1,718,472.00 \$	859,236.00			
Francisco Comment		EV 0000/0004	_						

Funding Source: General Funds FY 2023/2024

APPLICATION DATA		PROGRAM GRA	ANT DATA	
Type of Project:	High School	Rehabilitation	\$	859,236.00
		Total State Share (50%)		859,236.00
		Applicant Share (50%)		859,236.00
Recommended Acres:	33.0	Total Project Cost	\$	1,718,472.00
Existing Acres:	25.4			

#### **STIPULATED TERMS & NEXT STEPS**

A valid Fund Release Authorization (Form SAB 50-05) must be signed by the designated District Representative and must be received by the Office of Public School Construction prior to 11:59 p.m. within 180 calendar days of SAB approval of the Apportionment for this project. The form may be submitted electronically via OPSC Online or via email to OPSCApplicationReviewTeam@dgs.ca.gov.

The Applicant shall ensure that it is in compliance with all applicable laws, regulations and certifications it made on the program forms.

The Applicant is required to submit a signed Grant Agreement for the project prior to or concurrent with a valid Fund Release Authorization (Form SAB 50-05). Failure to submit an executed Grant Agreement and valid Form SAB 50-05 prior to the deadline shall result in the Apportionment being rescinded without further board action.

The Applicant is responsible for ensuring that the project is compliant with Prevailing Wage Monitoring and/or Labor Compliance Program requirements at the time construction contracts are executed and/or construction commenced.

## FACILITY HARDSHIP / REHABILITATION PROGRAM

#### SCHOOL DISTRICT DATA

School District: Mammoth Unified
Application Number: 58/73692-00-001

Total District Enrollment: <u>1,112</u>

County: Mono

School Name: Mammoth High Project Grade Level: 9-12 Financial Hardship: No

#### TYPE OF REQUEST

State Allocation Board (Board) Apportionment for a School Facility Program (SFP) Facility Hardship Program rehabilitation project.

Total Project Cost: \$208,275.00 Cost to the State: \$124,965.00

#### **DESCRIPTION**

#### DESCRIPTION OF HEALTH AND SAFETY THREAT

A report from by IMEG Consulting Engineers on September 6, 2023, states that during the construction of the Mammoth High Increment 1 project, the general contractor discovered rust scale in the steel columns located on the southern side of the multipurpose room building. On June 28, 2023, UES, the testing company, provided visual observation of the area and performed Ultrasonic Thickness (UT) testing to compare the steel wall thickness where rust was observed with the steel wall thickness where the column appeared to be free of rust. IMEG assessed the existing building's drawings, photos, UES report and UT test results finding significant damage in the steel columns which act as a main component in the building's gravity system. The report states that the observed damage presents a health and safety risk to the students occupying the facility.

#### SCOPE OF PROJECT

The minimum work necessary to mitigate the health and safety threat requires locations where the extent of the rusted zone does not appear to be significant, and where UT testing confirms that there has been a less than 10% loss of steel wall thickness, IMEG recommends that all visible rust be cleaned, and the column coated to protect future corrosion. Where columns are observed to have significant rust, such as where pitting is obvious, or a reduction in steel wall thickness is observed, IMEG recommends that the column be retrofitted due to the reduction in column strength capacity. Where UT testing indicates a loss of greater than 10% of steel wall thickness, IMEG also recommends that these columns be retrofitted.

#### STATUS OF SCHOOL SITE

On August 6, 2023, the Division of State Architect (DSA) granted plan approval for the repairs to corroded columns under CCD 24. At present, the project is 97% complete, with a projected final completion date of October 31, 2024.

#### **QUALIFYING CRITERIA**

#### GOVERNMENT/STATE LEVEL CONCURRENCE

The DSA has provided written concurrence that the conditions detailed in the industry specialist's report pose a threat to the health and safety of students and must be corrected, and that the work included in the approved project plans is the minimum work necessary to correct the identified issues.

Staff Supports the District's Request: Yes

#### SITE VISIT COMPLETED BY STAFF

Staff accepted a detailed report from an industry specialist in lieu of a site visit.

#### AUTHORITY

See Attachment A

#### **RECOMMENDATION**

Approve the District's request for an Apportionment to repair the steel columns in the multipurpose room building at the Mammoth High campus, in accordance with SFP Regulation Section 1859.82.1, as detailed in Attachment B.

#### ATTACHMENT A

#### <u>AUTHORITY</u>

### Facility Hardship Program – Rehabilitation Projects

(as of August 31, 2020)

Education Code (EC) Section 17075.10(a) states:

A school district may apply for hardship assistance in cases of extraordinary circumstances. Extraordinary circumstances may include, but are not limited to, the need to repair, reconstruct, or replace the most vulnerable school facilities that are identified as a Category 2 building, as defined in the report submitted pursuant to Section 17317, determined by the department to pose an unacceptable risk of injury to its occupants in the event of a seismic event.

SFP Regulation Section 1859.82 states, "A school district may apply for Facility Hardship, including Seismic Mitigation, Program assistance in cases of extraordinary circumstances that have caused an imminent health and safety threat."

SFP Regulation Section 1859.82.1 states that "a district is eligible for Facility Hardship funding to repair, replace, or construct School Buildings or related required components that are currently causing a health and safety threat to the students and/or staff. Projects solely to replace components that have reached the end of their useful life, perform routine maintenance or repair, issues resulting from the deferment of routine maintenance or repair, lack of current code compliance, or the addition of components that were not previously existing, do not meet the qualifying criteria of the program. However, this work may be incorporated into a qualifying Facility Hardship application if it is required to be completed to gain DSA approval."

SFP Regulation Section 1859.82.1(c) states,

Districts may qualify for funding to rehabilitate their School Buildings, components of School Buildings, or school site conditions. Factors to be considered by the Board may include (1) or (2) below:

- (1) School Buildings where the minimum cost to mitigate the health and safety threat and remain in the School Building is 50 percent or less of the Current Replacement Cost.
- (2) Components of the School Buildings or school sites conditions are causing a health and safety threat to students and/or staff.

#### **SAB Meeting:**

December 3, 2024

APPLICANT DATA

Applicant: Mammoth Unified **Application No:** 58/73692-00-001 **School Name:** Mammoth High

PTN: 73692 - 14 County: Mono

HISTORY	OF PROJEC	T FUNDING

	Fund Code	Proposition		Previously Authorized	Authorized This Action	State Apportionment This Action
State Share						
Facility Hardship Grant	001-2324	GF	\$	\$	124,965.00 \$	124,965.00
Applicant Share						
District Contribution					83,310.00	
Total			\$	0.00 \$	208,275.00 \$	124,965.00
Francisco Correso	2   F	EV 0000/0004	_			

**Funding Source:** General Funds FY 2023/2024

APPLICATION DATA		PROGRAM GR	ANT DATA	
Type of Project:	High School	Rehabilitation	\$	99,850.00
		Geographic Location	\$	19,970.00
		Project Assistance	\$	5,145.00
Recommended Acres:	19.2	Total State Share (60%)		124,965.00
Existing Acres:	13.94	Applicant Share (40%)		83,310.00
Geographic Location:	20 %	Total Project Cost	\$	208,275.00

#### STIPULATED TERMS & NEXT STEPS

A valid Fund Release Authorization (Form SAB 50-05) must be signed by the designated District Representative and must be received by the Office of Public School Construction prior to 11:59 p.m. within 180 calendar days of SAB approval of the Apportionment for this project. The form may be submitted electronically via OPSC Online or via email to OPSCApplicationReviewTeam@dgs.ca.gov.

The Applicant shall ensure that it is in compliance with all applicable laws, regulations and certifications it made on the program forms.

The Applicant is required to submit a signed Grant Agreement for the project prior to or concurrent with a valid Fund Release Authorization (Form SAB 50-05). Failure to submit an executed Grant Agreement and valid Form SAB 50-05 prior to the deadline shall result in the Apportionment being rescinded without further board action.

The Applicant is responsible for ensuring that the project is compliant with Prevailing Wage Monitoring and/or Labor Compliance Program requirements at the time construction contracts are executed and/or construction commenced.

# SCHOOL FACILITY PROGRAM ELIGIBILITY ESTABLISHMENTS

#### **PURPOSE OF REPORT**

To present the Districts' requests for School Facility Program (SFP) eligibility approval.

#### **DESCRIPTION**

The school districts shown in the following sections have complied with State Allocation Board (Board) regulations regarding new construction or modernization eligibility determinations for the projects listed.

#### **RECOMMENDATIONS**

- 1. Approve the eligibility determinations for the districts/projects shown on the Attachment.
- 2. Provide that this approval of eligibility determination for the districts/projects listed does not constitute a commitment for future funding by the Board.
- 3. For purposes of any application for funding, provide that the district must comply with all requirements of law and regulations pertaining to the SFP.

# ELIGIBILITY APPROVALS NEW CONSTRUCTION

<u>District</u>	High School Attendance Area	County	Application Number 50/	Justification Document Date	Site Baseline Eligibility K-6	Site Baseline Eligibility 7-8	Site Baseline Eligibility 9-12	Site Baseline Eligibility Non Severe	Site Baseline Eligibility Severe
Pioneer Union Elementary	District-Wide	El Dorado	50/61945-00- 000	9/23/2024	133	-101	0	0	0

# ELIGIBILITY APPROVALS MODERNIZATION

<u>District</u>	School Name	County	Application Number 57/	Justification Document Date	Site Baseline Eligibility K-6	Site Baseline Eligibility 7-8	Site Baseline Eligibility 9-12	Site Baseline Eligibility Non Severe	Site Baseline Eligibility Severe
Buellton Union Elementary	Oak Valley Elementary	Santa Barbara	57/69138-00- 000	11/08/2023	225	0	0	4	7
Palm Springs Unified	Desert Learning Academy	Riverside	57/67173-00- 000	5/26/2021	76	45	125	1	0
Pittsburg Unified	Willow Cove Elementary (Aka Village Elementary)	Contra Costa	57/61788-00- 000	10/22/2024	150	0	0	0	0
Windsor Unified	Washburn (Mattie) Elementary	Sonoma	57/75358-00- 000	9/25/2024	466	0	0	8	0

# SCHOOL FACILITY PROGRAM ELIGIBILITY ADJUSTMENTS

#### PURPOSE OF REPORT

To adjust the baseline eligibility for new construction and modernization projects under the Leroy F. Greene School Facilities Act of 1998.

#### **DESCRIPTION**

The districts listed on Attachment A have received eligibility approval for new construction. There has been a change in their baseline in accordance with the California Code of Regulations relating to the Leroy F. Greene School Facilities Act of 1998, Section 1859.51.

The districts listed on Attachment B have received eligibility approval for modernization. There has been a change in their baseline in accordance with the California Code of Regulations relating to the Leroy F. Greene School Facilities Act of 1998, Section 1859.61.

#### **RECOMMENDATIONS**

- 1. Approve an adjustment to the new construction eligibility baseline determination as shown on Attachment A.
- 2. Approve an adjustment to the modernization eligibility baseline determination as shown on Attachment B.
- 3. Provide that this approval of adjusted eligibility determination does not constitute a commitment for future funding by the State Allocation Board.

#### **KEY TO ADJUSTMENTS**

#### **NEW CONSTRUCTION ONLY**

- (a) Reduced by the number of pupils provided grants in a new construction School Facility Program (SFP) project and by the number of pupils that received a Preliminary Apportionment pursuant to Section 1859.140 or a Preliminary Charter School Apportionment pursuant to Regulation Section 1859.162.2.
- (b) Reduced by the number of pupils housed, based on the loading standards pursuant to Ed. Code Section 17071.25(a)(2)(A), in a new construction LPP project funded under the provisions of the LPP pursuant to Regulation Section 1859.12 or 1859.13.
- (c) Reduced by the number of pupils housed in additional classrooms constructed or purchased based on the loading standards, pursuant to Ed. Code Section 17071.25(a)(2)(A), in a modernization SFP project.
- (d) Adjusted as a result of audit findings made pursuant to Regulation Sections 1859.90 and 1859.105.
- (e) Increased/decreased by changes in projected enrollment in subsequent enrollment reporting years, except as provided in (j) below.
- (f) Adjusted as a result of errors or omissions by the district or by the Office of Public School Construction (OPSC).
- (g) Adjusted as result of amendments to the SFP Regulations that affect the eligibility.
- (h) Increased by the number of pupils eligible for grants pursuant to Regulation Section 1859.82.1(b)(4)(A) or 1859.82.2(b)(4)(A).
- (i) Reduced by the number of pupils housed in classrooms provided after the baseline eligibility was determined by the State Allocation Board, with 12 exceptions at Regulation Section 1859.51(i).
- (j) For Small School Districts, following a 3-year period after the district's eligibility was approved by the Board, decreased by any reduction in projected enrollment, and by any increase in pupils in the latest CDE operational grant report per Ed. Code Sec. 42268.
- (k) Adjusted for any changes in classroom inventory as a result of a reorganization election.
- (I) For classroom loading standards adopted by the Board for non-severely and severely disabled individuals with exceptional needs.
- (m) As directed by the SAB due to finding a Material Inaccuracy pursuant to Section 1859.104.1.
- (n) Increased by the number of pupils that received a Preliminary Apportionment that was rescinded pursuant to Section 1859.148 or a Preliminary Charter School Apportionment that was rescinded pursuant to Section 1859.166.
- (o) Adjusted for operational grant changes as determined/provided by the California Department of Education.
- (p) For High School Attendance Area (HSAA) districts with Preliminary Apportionments within the 2002 or 2004 Critically Overcrowded School Facilities Account, adjusted in accordance with Regulation Section 1859.51(p)(1), (2), or (3).
- (q) Adjusted by the difference between the Alternative Enrollment Projection for the current enrollment reporting year and the projected enrollment determined pursuant to Section 1859.42 for the current enrollment reporting year, or by the eligibility remaining from this calculation that can no longer be utilized if the funds made available pursuant to EC Section 17071.75(a)(1)(A) have been exhausted.
- (r) Adjusted per Ed. Code Sec. 17071.75(b)(2) by the number of pupils housed, based on the loading standards per Ed. Code Sec. 17071.25(a)(2)(A), in any classroom(s) where title was relinquished to the School District receiving the transferred classrooms.
- (s) Increased by the capacity of classrooms included in an approved application, with two qualifiers that must be met in Regulation Section 1859.51(s).

#### **KEY TO ADJUSTMENTS**

#### MODERNIZATION ONLY

- (a) Reduced by the number of pupils provided grants in a modernization SFP project or CSFP Rehabilitation project at the specific site.
- (b) Reduced by the number of pupils housed, based on the loading standard pursuant to EC Section 17071.25(a)(2), in a modernization LPP project funded under the LPP pursuant to Regulation Section 1859.14 and 1859.15.
- (c) Increased by changes in projected enrollment in subsequent enrollment reporting years.
- (d) (1) Increased for additional facilities not previously modernized with State funds, that become 25 years old, if permanent, or 20 years old, if portable or, (2) as a result of audit findings made pursuant to Regulation Sections 1859.90 and 1859.105.
- (e) Adjusted as a result of errors or omissions by the district or by the OPSC.
- (f) Adjusted as result of amendments to the Subgroup 5.5 Regulations that affect the eligibility.
- (g) For classroom loading standards adopted by the Board for non-severely and severely disabled individuals with exceptional needs.
- (h) As directed by the SAB due to finding a Material Inaccuracy pursuant to Regulation Section 1859.104.1.
- (i) Increased for facilities previously modernized with State funds, which qualify for an additional modernization apportionment pursuant to Regulation Section 1859.78.8.
- (j) Adjusted as a result of the Reconfiguration of an existing high school under the Small High School Program.
- (k) Decreased for facilities that were deemed eligible for modernization pursuant to Regulation Sections 1859.60 and 1859.61(d) and subsequently replaced, or will be replaced under a signed contract for construction or acquisition of facilities, in a project funded by the district without participation from the State.
- (I) Adjusted as a result of replaced eligible portables funded with the Overcrowding Relief Grant, per Ed. Code Section 17079 et seq.
- (m) Adjusted upon Board approval of the local school board resolution acknowledging that the buildings have been removed from K-12 use.
- (n) (1) Adjusted for a Facility Hardship or Seismic Mitigation replacement project pursuant to Regulation Section 1859.61(I)(1) or,
  - (2) Adjusted for a Facility Hardship or Seismic Mitigation replacement project pursuant to Regulation Section 1859.61(I)(2).

District: <u>Cloverdale Unified</u> Attendance Area: <u>District-Wide</u>

County: Sonoma

Application Number: <u>50/70656-00-000</u>

Adj	ustment Type	K-6	7-8	9-12	Non-Severe	Severe
Current Baseline Eligibility		74	-71	-75	14	3
Adjustment Per This Item	е	105	-29	-79	-7	-20
Net Baseline Eligibility		179	-100	-154	7	-17

District: Los Angeles Unified
Attendance Area: District-Wide

County: Los Angeles

Application Number: <u>50/64733-00-000</u>

Adjustme	ent Type	K-6	<b>7-</b> 8	9-12	Non-Severe	Severe
Current Baseline Eligibility		-54,545	7,420	-30,023	5,775	-7,846
Adjustment Per This Item	i	0	0	-108	0	0
Adjustment Per This Item	С	-50	0	-27	0	0
Net Baseline Eligibility		-54,595	7,420	-30,158	5,775	-7,846

District: San Diego Unified

Attendance Area: Hoover/Crawford

County: San Diego

Application Number: <u>50/68338-03-000</u>

Adju	stment Type	K-6	<b>7-</b> 8	9-12	Non-Severe	Severe
Current Baseline Eligibility		0	-1,915	-731	-30	55
Adjustment Per This Item	С	-75	0	0	0	0
Net Baseline Eligibility		-75	-1,915	-731	-30	55

District: San Marcos Unified
Attendance Area: District-Wide

County: San Diego

Application Number: 50/73791-00-000

Adju	ustment Type	K-6	7-8	9-12	Non-Severe	Severe
Current Baseline Eligibility		1,812	0	710	-273	128
Adjustment Per This Item	i	-75	0	0	0	0
Net Baseline Eligibility	_	1,737	0	710	-273	128

District: <u>Travis Unified</u>

Attendance Area: <u>District-Wide</u>

County: Solano

Application Number: <u>50/70565-00-000</u>

Adj	ustment Type	K-6	7-8	9-12	Non-Severe	Severe
Current Baseline Eligibility		-810	-90	76	-25	0
Adjustment Per This Item	С	-25	0	0	0	0
Adjustment Per This Item	i	-250	0	0	0	0
Net Baseline Eligibility		-1,085	-90	76	-25	0

District: Windsor Unified

Attendance Area: District-Wide

County: Sonoma

Application Number: <u>50/75358-00-000</u>

Adj	ustment Type	K-6	7-8	9-12	Non-Severe	Severe
Current Baseline Eligibility		-561	-153	158	53	36
Adjustment Per This Item	С	-200	0	0	0	0
Net Baseline Eligibility	_	-761	-153	158	53	36

District: <u>Hesperia Unified</u>

School Name: Hesperia Junior High

County: San Bernardino

Application Number: <u>57/75044-00-000</u>

Adju	ustment Type	K-6	<b>7-</b> 8	9-12	Non-Severe	Severe
Current Baseline Eligibility		0	888	0	37	3
Adjustment Per This Item	d1	0	384	0	15	0
Net Baseline Eligibility		0	1,272	0	52	3

District: Palm Springs Unified

School Name: Desert Learning Academy

County: Riverside

Application Number: <u>57/67173-00-000</u>

Adj	ustment Type	K-6	7-8	9-12	Non-Severe	Severe
Current Baseline Eligibility		76	45	125	1	0
Adjustment Per This Item	n1	-93	-32	-79	0	0
Adjustment Per This Item	С	299	86	191	0	0
Net Baseline Eligibility	_	282	99	237	1	0

District: Pittsburg Unified

School Name: Willow Cove Elementary (Aka Village Elementary)

County: Contra Costa

Application Number: <u>57/61788-00-000</u>

Adjustment Type		K-6	7-8	9-12	Non-Severe	Severe
Current Baseline Eligibility		150	0	0	0	0
Adjustment Per This Item	С	0	0	0	0	0
Adjustment Per This Item	d1	100	0	0	0	0
Adjustment Per This Item	d1	381	0	0	0	23
Net Baseline Eligibility		631	0	0	0	23

District: San Bernardino City Unified School Name: Barton Elementary

County: San Bernardino

Application Number: <u>57/67876-00-000</u>

Adj	ustment Type	K-6	7-8	9-12	Non-Severe	Severe
Current Baseline Eligibility		0	0	0	0	0
Adjustment Per This Item	d1	250	0	0	0	0
Adjustment Per This Item	С	0	0	0	0	0
Adjustment Per This Item	d1	93	0	0	6	26
Adjustment Per This Item	С	2	0	0	13	5
Net Baseline Eligibility		345	0	0	19	31

District: San Bernardino City Unified School Name: Cole Elementary

County: San Bernardino

Application Number: <u>57/67876-00-000</u>

Adj	ustment Type	K-6	7-8	9-12	Non-Severe	Severe
Current Baseline Eligibility		0	0	0	0	0
Adjustment Per This Item	d1	48	0	0	0	0
Net Baseline Eligibility		48	0	0	0	0
_ ,						

District: San Bernardino City Unified School Name: Rio Vista Elementary

County: San Bernardino

Application Number: <u>57/67876-00-000</u>

Adj	ustment Type	K-6	7-8	9-12	Non-Severe	Severe
Current Baseline Eligibility		0	0	0	0	0
Adjustment Per This Item	d1	292	0	0	0	0
Adjustment Per This Item	d1	211	0	0	0	0
Net Baseline Eligibility		503	0	0	0	0

District: San Diego Unified

School Name: La Jolla Elementary

County: San Diego

Application Number: <u>57/68338-00-000</u>

Adj	ustment Type	K-6	7-8	9-12	Non-Severe	Severe
Current Baseline Eligibility		40	0	0	6	0
Adjustment Per This Item	d1	46	0	0	0	2
Adjustment Per This Item	е	0	0	0	-6	-2
Adjustment Per This Item	f	-2	0	0	0	2
Net Baseline Eligibility	·	84	0	0	0	2

District: San Diego Unified

School Name: Spreckels Elementary

County: San Diego

Application Number: <u>57/68338-00-000</u>

Adjustment Type		K-6	7-8	9-12	Non-Severe	Severe
Current Baseline Eligibility		177	0	0	0	0
Adjustment Per This Item	е	0	0	0	0	0
Net Baseline Eligibility		177	0	0	0	0

District: San Juan Unified

School Name: Arden Intermediate

County: Sacramento

Application Number: <u>57/67447-00-000</u>

Adj	ustment Type	K-6	7-8	9-12	Non-Severe	Severe
Current Baseline Eligibility		0	0	0	0	0
Adjustment Per This Item	d1	0	97	0	1	0
Adjustment Per This Item	С	0	182	0	6	10
Adjustment Per This Item	d1	0	489	0	11	8
Net Baseline Eligibility		0	768	0	18	18

District: San Juan Unified

School Name: Barrett Intermediate

County: Sacramento

Application Number: <u>57/67447-00-000</u>

Adj	ustment Type	K-6	7-8	9-12	Non-Severe	Severe
Current Baseline Eligibility		0	0	0	0	0
Adjustment Per This Item	d1	0	135	0	0	0
Adjustment Per This Item	d1	0	360	0	31	0
Net Baseline Eligibility		0	495	0	31	0

District: San Juan Unified

School Name: Greer Elementary

County: Sacramento

Application Number: <u>57/67447-00-000</u>

Adj	ustment Type	K-6	7-8	9-12	Non-Severe	Severe
Current Baseline Eligibility		0	0	0	0	0
Adjustment Per This Item	С	62	0	0	0	0
Adjustment Per This Item	d1	289	0	0	0	0
Adjustment Per This Item	С	9	0	0	0	0
Adjustment Per This Item	d1	48	0	0	-1	0
Adjustment Per This Item	С	37	0	0	3	8
Net Baseline Eligibility	_	445	0	0	2	8

District: San Marcos Unified

School Name: Richland Elementary

County: San Diego

Application Number: <u>57/73791-00-000</u>

Adj	ustment Type	K-6	7-8	9-12	Non-Severe	Severe
Current Baseline Eligibility		24	0	0	-19	-5
Adjustment Per This Item	g	-72	0	0	59	15
Adjustment Per This Item	f	48	0	0	-38	-10
Adjustment Per This Item	d1	271	0	0	32	7
Adjustment Per This Item	i	60	0	0	3	1
Adjustment Per This Item	i	-60	0	0	-3	-1
Net Baseline Eligibility		271	0	0	34	7

District: <u>Santa Monica-Malibu Unified</u> School Name: <u>Rogers (Will) Elementary</u>

County: Los Angeles

Application Number: <u>57/64980-00-000</u>

Adj	ustment Type	K-6	<b>7-</b> 8	9-12	Non-Severe	Severe
Current Baseline Eligibility		9	0	0	0	-9
Adjustment Per This Item	g	-25	0	0	0	9
Adjustment Per This Item	f	16	0	0	0	0
Adjustment Per This Item	d1	52	0	0	0	0
Net Baseline Eligibility	-	52	0	0	0	0

District: South Pasadena Unified

School Name: Arroyo Vista Elementary

County: Los Angeles

Application Number: <u>57/65029-00-000</u>

Adj	ustment Type	K-6	7-8	9-12	Non-Severe	Severe
Current Baseline Eligibility		0	0	0	0	0
Adjustment Per This Item	g	0	0	0	0	0
Adjustment Per This Item	d1	50	0	0	0	0
Adjustment Per This Item	С	0	0	0	0	0
Adjustment Per This Item	d1	224	0	0	0	0
Adjustment Per This Item	С	0	0	0	0	0
Net Baseline Eligibility	_	274	0	0	0	0

District: <u>Sutter Union High</u> School Name: <u>Sutter High</u>

County: Sutter

Application Number: <u>57/71449-00-000</u>

justment Type	K-6	7-8	9-12	Non-Severe	Severe
	0	0	0	0	0
С	0	0	15	0	0
d1	0	0	21	0	0
С	0	0	18	0	0
d1	0	0	51	0	0
d1	0	0	21	0	0
С	0	0	1	0	0
	0	0	127	0	0
	d1 c d1 d1	c 0 d1 0 c 0 d1 0 c 0 0	c     0       d1     0       c     0       d     0       d     0       d     0       d     0       d     0       c     0       0     0	0     0     0       c     0     0     15       d1     0     0     21       c     0     0     18       d1     0     0     51       d1     0     0     21       c     0     0     1	0     0     0     0       c     0     0     15     0       d1     0     0     21     0       c     0     0     18     0       d1     0     0     51     0       d1     0     0     21     0       c     0     0     1     0

District: Thermalito Union

School Name: Poplar Avenue Elementary

County: Butte

Application Number: <u>57/61549-00-000</u>

Adj	ustment Type	K-6	7-8	9-12	Non-Severe	Severe
Current Baseline Eligibility		0	0	0	0	0
Adjustment Per This Item	е	3	0	0	0	0
Adjustment Per This Item	g	-4	0	0	4	0
Adjustment Per This Item	d1	322	0	0	6	0
Adjustment Per This Item	f	1	0	0	-1	0
Net Baseline Eligibility		322	0	0	9	0

District: Vallejo City Unified

School Name: Vallejo Senior High

County: Solano

Application Number: <u>57/70581-00-000</u>

Adj	ustment Type	K-6	7-8	9-12	Non-Severe	Severe
Current Baseline Eligibility		0	0	0	0	0
Adjustment Per This Item	е	0	0	54	0	0
Adjustment Per This Item	е	0	0	0	0	0
Adjustment Per This Item	d1	0	0	806	27	19
Net Baseline Eligibility		0	0	860	27	19

District: <u>Weed Union Elementary</u> School Name: <u>Weed Elementary</u>

County: Siskiyou

Application Number: <u>57/70482-00-000</u>

Adj	ustment Type	K-6	7-8	9-12	Non-Severe	Severe
Current Baseline Eligibility		0	0	0	0	0
Adjustment Per This Item	g	-38	0	0	2	1
Adjustment Per This Item	f	38	0	0	-2	-1
Adjustment Per This Item	е	-50	0	0	0	0
Adjustment Per This Item	d1	85	0	0	0	0
Adjustment Per This Item	n1	-277	-77	0	-1	0
Net Baseline Eligibility	_	-242	-77	0	-1	0

District: Windsor Unified

School Name: Washburn (Mattie) Elementary

County: Sonoma

Application Number: <u>57/75358-00-000</u>

Adjustment Type		K-6	7-8	9-12	Non-Severe	Severe
Current Baseline Eligibility		466	0	0	8	0
Adjustment Per This Item	d1	0	0	0	0	0
Net Baseline Eligibility	_	466	0	0	8	0

## SCHOOL FACILITY PROGRAM APPORTIONMENTS

#### **PURPOSE OF REPORT**

To present to the State Allocation Board (Board) a list of School Facility Program (SFP) applications for Apportionment.

#### **DESCRIPTION**

On September 21, 2022, the Board took action, due to the availability of General Fund proceeds, to return to making direct Apportionments while keeping the same benefits of the quick distribution of funds, as the priority funding system, by adopting proposed emergency regulations that revised the fund release deadlines from 18 months to either 180 calendar days for non-financial hardship school districts or 365 calendar days for school districts that qualify for financial hardship. The SFP new construction and modernization projects presented on the Attachment are in date order of a complete application being received by the Office of Public School Construction (OPSC) and are Ready for Apportionment. The list also includes health and safety facility hardship applications for funding that have been processed and are ready for approval regardless of received date.

#### **AUTHORITY**

SFP Regulation Section 1859.90 states:

- "(a) With the exception of an Apportionment made pursuant to Sections 1859.81.1(e) or 1859.81.2, Apportionments provided through the Priority Funding Process and subject to 1859.90.2, the OPSC will release State funds that the Board has apportioned to the district after submittal, by the district, of the Form SAB 50-05 and a Grant Agreement, pursuant to Section 1859.90.4.
- (b) With the exception of Apportionments described in paragraphs (1) and (2) of subsection (c), a district must submit the Form SAB 50-05 and Grant Agreement, within 180 calendar days of the Apportionment of the SFP grant for the project or within 365 calendar days for Apportionments that include financial hardship assistance. If the district does not submit the Form SAB 50-05 and Grant Agreement within the above specified time, the entire New Construction Adjusted Grant, or Modernization Adjusted Grant or Type I or II, part of a qualifying SFP Modernization, or Joint-Use Project Apportionment shall be rescinded without further Board action, and the pupils housed in the project, if applicable, will be added back to the district's baseline eligibility. The district may refile a new

Application for the project subject to district eligibility and available State funds at the time of resubmittal.

. . . . "

#### **BACKGROUND**

As part of the Governor's approved Budget Act for the 2022-2023 fiscal year, one-time General Fund dollars were appropriated to the Board in the amount of \$1.3 billion for new construction and modernization projects under the SFP, as well as \$1,960.5 million was appropriated from the Governor's approved Budget Act for the 2023-2024 fiscal year. As a result of receiving funding for the SFP that is not contingent on bond sales, the Board was able to return to using an existing regulatory process that allows for Apportionments to be made on a flow basis outside the current Priority Funding process, which is designed to accommodate twice yearly bond sales. Making Apportionments on a flow basis will enable school districts to more quickly and efficiently access much needed cash for construction projects. In order to ensure that cash moves quickly once allocated to school districts, regulations were changed to shorten the deadlines for fund release from 18 months to either 180 calendar days or 365 calendar days for districts that qualify for financial hardship.

School districts must submit the Grant Agreement and a valid *Fund Release Authorization* (Form SAB 50-05) 180 calendar days from Board approval for non-financial hardship projects and 365 calendar days from Board approval for financial hardship projects.

#### **RECOMMENDATIONS**

- 1. Approve the SFP applications as presented on the Attachment.
- 2. Specify that the projects are subject to the fund release deadlines as outlined in SFP Regulation Section 1859.90.

#### ATTACHMENT School Facility Program Apportionments State Allocation Board Meeting, December 3, 2024

County	District	School Site	Application Number	Received Date	Grant Amount
SACRAMENTO	SAN JUAN UNIFIED	BARRETT INTERMEDIATE	57/67447-00-071	9/3/2021	\$5,777,591.00
RIVERSIDE	VAL VERDE UNIFIED	VICTORIANO ELEMENTARY	57/75242-00-009	9/23/2021	\$5,335,792.00
SAN DIEGO	SAN MARCOS UNIFIED	RICHLAND ELEMENTARY	57/73791-00-011	10/12/2021	\$3,372,110.00
SAN BERNARDINO	MOUNTAIN VIEW ELEMENTARY	PARK VIEW ELEMENTARY	50/67785-00-003	10/13/2021	\$24,704,140.88
SANTA CRUZ	SANTA CRUZ CITY HIGH	SANTA CRUZ HIGH	57/69823-00-014	10/13/2021	\$498,206.00
RIVERSIDE	VAL VERDE UNIFIED	BETHUNE (MARY MCLEOD) ELEMENTARY	57/75242-00-010	10/13/2021	\$4,712,921.00
RIVERSIDE	VAL VERDE UNIFIED	EL POTRERO PRE-SCHOOL	57/75242-00-011	10/14/2021	\$1,736,262.00
CONTRA COSTA	LIBERTY UNION HIGH	HERITAGE HIGH	50/61721-00-009	10/15/2021	\$7,402,095.00
SAN BERNARDINO	SAN BERNARDINO CITY UNIFIED	DEL ROSA ELEMENTARY	57/67876-00-115	10/15/2021	\$5,716,266.00
SAN BERNARDINO	SAN BERNARDINO CITY UNIFIED	WARM SPRINGS ELEMENTARY	57/67876-00-116	10/15/2021	\$5,346,566.00
SONOMA	WINDSOR UNIFIED	WASHBURN (MATTIE) ELEMENTARY	57/75358-00-005	10/20/2021	\$3,081,535.00
LOS ANGELES	LOWELL JOINT ELEMENTARY	JORDAN ELEMENTARY (RSP)	57/64766-00-004	10/26/2021	\$3,380,016.00
SUTTER	SUTTER UNION HIGH	SUTTER HIGH	57/71449-00-003	10/27/2021	\$1,528,079.33
LOS ANGELES	LOS ANGELES UNIFIED	SHERMAN OAKS CENTER FOR ENRICHED STUDIES	57/64733-00-736	10/29/2021	\$15,702,718.00
SANTA BARBARA	BUELLTON UNION ELEMENTARY	OAK VALLEY ELEMENTARY	57/69138-00-003	11/1/2021	\$898,574.00
SOLANO	VALLEJO CITY UNIFIED	HIGHLAND ELEMENTARY	57/70581-00-021	11/2/2021	\$1,771,746.00
SOLANO	VALLEJO CITY UNIFIED	VALLEJO SENIOR HIGH	57/70581-00-022	11/2/2021	\$9,736,114.00
LOS ANGELES	COMPTON UNIFIED	COMPTON HIGH	57/73437-01-044	11/9/2021	\$17,608,992.00
BUTTE	THERMALITO UNION	POPLAR AVENUE ELEMENTARY	57/61549-00-007	11/15/2021	\$2,661,736.00
SAN BERNARDINO	SAN BERNARDINO CITY UNIFIED	RIO VISTA ELEMENTARY	57/67876-00-117	11/15/2021	\$1,703,500.00
SAN BERNARDINO	SAN BERNARDINO CITY UNIFIED	BARTON ELEMENTARY	57/67876-00-118	11/15/2021	\$1,972,124.00
SAN BERNARDINO	SAN BERNARDINO CITY UNIFIED	COLE ELEMENTARY	57/67876-00-119	11/15/2021	\$469,838.00
SACRAMENTO	SAN JUAN UNIFIED	ARDEN INTERMEDIATE	57/67447-00-072	11/17/2021	\$7,017,065.00
CONTRA COSTA	PITTSBURG UNIFIED	WILLOW COVE ELEMENTARY (AKA VILLAGE ELEMENTARY)	57/61788-00-012	12/7/2021	\$4,491,605.00
SAN DIEGO	SAN DIEGO UNIFIED	LA JOLLA ELEMENTARY	57/68338-00-270	12/9/2021	\$884,448.00
SAN DIEGO	SAN DIEGO UNIFIED	CLAIREMONT CANYONS ACAD. (AKA LINDBERGH ELEM.)	57/68338-00-271	12/9/2021	\$822,217.00
SAN DIEGO	SAN DIEGO UNIFIED	SPRECKELS ELEMENTARY	57/68338-00-272	12/10/2021	\$1,171,802.00
SACRAMENTO	SAN JUAN UNIFIED	GREER ELEMENTARY	57/67447-00-073	12/17/2021	\$2,574,565.00

Program	Amount (in Dollars)
New Construction	\$32,106,235.88
Modernization	\$109,972,388.33
Total	\$142,078,624.21

**Recommended Acres:** 

**Existing Acres:** 

#### APPLICANT DATA

Applicant:San Juan UnifiedPTN:67447 - 597Application No:57/67447-00-071County:Sacramento

School Name: Barrett Intermediate

		HISTORY O	F PRO	DJECT FUNDING			
	Fund Code	Proposition		Previously Authorized	Authorized This Action		State Apportionment This Action
State Share							
Mod/Add. Grant	001-2324	GF	\$	\$	5,777,591.00	\$	5,777,591.00
Applicant Share							
<b>District Contribution</b>					3,851,727.33		
Total			\$	0.00 \$	9,629,318.33	\$	5,777,591.00
Funding Source:	General Funds FY	2023/2024	_			_	

APPLICATION DATA		PROGRAM (	GRANT DATA	
Type of Project:	Middle School	Accessibility Fire Grant	\$	1,671,937.00
Pupils Assigned Under 50 Yrs:		Base Grant - Over 50Yr	\$	3,997,969.00
7-8:	330	Fire Detection	\$	107,685.00
Non-Severe:	: 21	Total State Share (60%)		5,777,591.00
		Applicant Share (40%)		3,851,727.33
Pupils Assigned Over 50 Yrs:		Total Project Cost	\$	9,629,318.33
7-8:	165			
Non-Severe:	: 10			

#### STIPULATED TERMS & NEXT STEPS

A valid Fund Release Authorization (Form SAB 50-05) must be signed by the designated District Representative and must be received by the Office of Public School Construction prior to 11:59 p.m. within 180 calendar days of SAB approval of the Apportionment for this project. The form may be submitted electronically via OPSC Online or via email to OPSCApplicationReviewTeam@dgs.ca.gov.

18.4

21.9

The Applicant shall ensure that it is in compliance with all applicable laws, regulations and certifications it made on the program forms.

The Applicant is required to submit a signed Grant Agreement for the project prior to or concurrent with a valid Fund Release Authorization (Form SAB 50-05). Failure to submit an executed Grant Agreement and valid Form SAB 50-05 prior to the deadline shall result in the Apportionment being rescinded without further board action.

	או וכ	<b>ANIT</b>	. DV.	ГΛ
$\Delta$ F F	-10	$\sim$ 13 I	$\boldsymbol{\nu}$	. ~

 Applicant:
 Val Verde Unified
 PTN:
 75242 - 174

 Application No:
 57/75242-00-009
 County:
 Riverside

School Name: Victoriano Elementary

HISTORY OF PROJECT FUNDING									
	Fund Code	Proposition		Previously Authorized	Authorized This Action		State Apportionment This Action		
State Share Mod/Add. Grant Applicant Share	001-2324	GF	\$	\$	5,335,792.00	\$	5,335,792.00		
District Contribution Total			<b>\$</b> -	0.00 \$	3,557,194.67 <b>8,892,986.67</b>	- \$	5,335,792.00		

Funding Source: General Funds FY 2023/2024

APPLICATION DATA			PROGRAM GRANT DATA			
Type of Project:	Eleme	ntary School	Accessibility Fire Grant	\$	1,415,414.00	
Pupils Assigned Under 50 Yrs:	K-6:	524	Base Grant - Under 50Yr	\$	3,920,378.00	
Non-	-Severe:	41	Total State Share (60%)		5,335,792.00	
	Severe:	13	Applicant Share (40%)		3,557,194.67	
			Total Project Cost	\$	8,892,986.67	
December ded Asses		44.4				

Recommended Acres: 11.4 Existing Acres: 12.66

### **STIPULATED TERMS & NEXT STEPS**

A valid Fund Release Authorization (Form SAB 50-05) must be signed by the designated District Representative and must be received by the Office of Public School Construction prior to 11:59 p.m. within 180 calendar days of SAB approval of the Apportionment for this project. The form may be submitted electronically via OPSC Online or via email to OPSCApplicationReviewTeam@dgs.ca.gov.

The Applicant shall ensure that it is in compliance with all applicable laws, regulations and certifications it made on the program forms.

The Applicant is required to submit a signed Grant Agreement for the project prior to or concurrent with a valid Fund Release Authorization (Form SAB 50-05). Failure to submit an executed Grant Agreement and valid Form SAB 50-05 prior to the deadline shall result in the Apportionment being rescinded without further board action.

General Funds FY 2023/2024

**Funding Source:** 

#### APPLICANT DATA

Applicant:San Marcos UnifiedPTN:73791 - 171Application No:57/73791-00-011County:San DiegoSchool Name:Richland Elementary

HISTORY OF PROJECT FUNDING								
	Fund Code	Proposition		Previously Authorized	Authorized This Action	State Apportionment This Action		
State Share Mod/Add. Grant Applicant Share	001-2324	GF	\$	\$	3,372,110.00 \$	3,372,110.00		
District Contribution Total			<b>\$</b> _	0.00 \$	2,248,073.33 <b>5,620,183.33</b> \$	3,372,110.00		

APPLICATION D	ATA		PROGRAM (	GRANT DATA	
Type of Project:	Eleme	ntary School	2 Stop Elevator	\$	160,429.00
Pupils Assigned Under 50 Yrs:	K-6:	0	Accessibility Fire Grant	\$	91,539.00
Non-	-Severe:	0	Base Grant - Over 50Yr	\$	3,051,298.00
	Severe:	0	Fire Detection	\$	68,844.00
			Total State Share (60%)		3,372,110.00
Pupils Assigned Over 50 Yrs:	K-6:	271	Applicant Share (40%)		2,248,073.33
Non-	-Severe:	34	Total Project Cost	\$	5,620,183.33
	Severe:	7			
Recommended Acres:		12.0			
Existing Acres:		7.8			

#### STIPULATED TERMS & NEXT STEPS

A valid Fund Release Authorization (Form SAB 50-05) must be signed by the designated District Representative and must be received by the Office of Public School Construction prior to 11:59 p.m. within 180 calendar days of SAB approval of the Apportionment for this project. The form may be submitted electronically via OPSC Online or via email to OPSCApplicationReviewTeam@dgs.ca.gov.

The Applicant shall ensure that it is in compliance with all applicable laws, regulations and certifications it made on the program forms.

The Applicant is required to submit a signed Grant Agreement for the project prior to or concurrent with a valid Fund Release Authorization (Form SAB 50-05). Failure to submit an executed Grant Agreement and valid Form SAB 50-05 prior to the deadline shall result in the Apportionment being rescinded without further board action.

**School Name:** 

API			

Applicant: Mountain View Elementary **Application No:** 50/67785-00-003

Park View Elementary

PTN: County: 67785 - 11 San Bernardino

Filing Basis: District-wide

# HISTORY OF PROJECT FUNDING

						State
Fund	Proposition		Previously		Authorized	Apportionment
Code			Authorized		This Action	This Action
001-2324	GF	\$		\$	24,704,140.88 \$	24,704,140.88
					24,704,140.88	
		\$	0.00	\$	49,408,281.76 \$	24,704,140.88
	Code	Code	Code	Code Authorized  001-2324 GF \$	Code Authorized  001-2324 GF \$ \$	Code         Authorized         This Action           001-2324         GF         \$ 24,704,140.88 \$           24,704,140.88         24,704,140.88

**Funding Source:** General Funds FY 2023/2024

APPLICATION DATA		PROGRAM GR	ANT DATA		
Type of Project:	Elementary School	2% of Appraised or Actual Value \$ 29			
Pupils Assigned:	<b>K-6:</b> 825	Automatic Sprinkler System	\$	225,067.00	
	Non-Severe: 13	Base Grant	\$	13,395,531.00	
Number of Classrooms:	34	DTSC Fees	\$	4,730.88	
Addition to Existing Site:	No	Fire Detection	\$	16,403.00	
Master Plan Acres:	14.0	General Site	\$	1,074,920.00	
Recommended Acres:	13.7	NC Site Acquisition	\$	7,310,000.00	
Existing Acres:	0.0	Off Site	\$	534,781.00	
Proposed Acres:	10.0	Service Site Development	\$	1,721,235.00	
		Utilities	\$	129,073.00	
		Total State Share (50%)		24,704,140.88	
		Applicant Share (50%)		24,704,140.88	
		Total Project Cost	\$	49,408,281.76	

A valid Fund Release Authorization (Form SAB 50-05) must be signed by the designated District Representative and must be received by the Office of Public School Construction prior to 11:59 p.m. within 180 calendar days of SAB approval of the Apportionment for this project. The form may be submitted electronically via OPSC Online or via email to OPSCApplicationReviewTeam@dgs.ca.gov.

STIPULATED TERMS & NEXT STEPS

The Applicant shall ensure that it is in compliance with all applicable laws, regulations and certifications it made on the program forms.

The Applicant is required to submit a signed Grant Agreement for the project prior to or concurrent with a valid Fund Release Authorization (Form SAB 50-05). Failure to submit an executed Grant Agreement and valid Form SAB 50-05 prior to the deadline shall result in the Apportionment being rescinded without further board action.

Applicant:Santa Cruz City HighPTN:69823 - 84Application No:57/69823-00-014County:Santa CruzSchool Name:Santa Cruz High

HISTORY OF PROJECT FUNDING

	-							
	Fund F Code	Proposition		Previously Authorized		Authorized This Action		State Apportionment This Action
State Share								
Mod/Add. Grant	001-2324	GF	\$		\$	498,206.00	\$	498,206.00
<b>Applicant Share</b>								
<b>District Contribution</b>						332,137.33		
Total			<b>\$</b> —	0.00	<b>\$</b>	830,343.33	\$	498,206.00
Funding Source:	General Funds FY 20	023/2024	=		_		_	

APPLICATION DATA	PROGRAM GRANT DATA			
Type of Project:	High School	Accessibility Fire Grant	\$	105,783.00
Pupils Assigned Under 50 Yrs:		Base Grant - Over 50Yr	\$	293,128.00
9-12	0	Fire Detection	\$	5,157.00
Non-Severe:	0	Small Size Project	\$	35,175.00
Severe:	0	Urban / Security / Impacted Site	\$	58,963.00
		Total State Share (60%)		498,206.00
Pupils Assigned Over 50 Yrs:		Applicant Share (40%)		332,137.33
9-12	20	Total Project Cost	\$	830,343.33

Severe: 1

Recommended Acres: 36

Existing Acres: 18.4

Non-Severe:

STIPULATED TERMS & NEXT STEPS

2

A valid Fund Release Authorization (Form SAB 50-05) must be signed by the designated District Representative and must be received by the Office of Public School Construction prior to 11:59 p.m. within 180 calendar days of SAB approval of the Apportionment for this project. The form may be submitted electronically via OPSC Online or via email to OPSCApplicationReviewTeam@dgs.ca.gov.

The Applicant shall ensure that it is in compliance with all applicable laws, regulations and certifications it made on the program forms.

The Applicant is required to submit a signed Grant Agreement for the project prior to or concurrent with a valid Fund Release Authorization (Form SAB 50-05). Failure to submit an executed Grant Agreement and valid Form SAB 50-05 prior to the deadline shall result in the Apportionment being rescinded without further board action.

#### **SAB Meeting:**

December 3, 2024

# APPLICANT DATA

 Applicant:
 Val Verde Unified
 PTN:
 75242 - 173

 Application No:
 57/75242-00-010
 County:
 Riverside

School Name: Bethune (Mary Mcleod) Elementary

HISTORY OF PROJECT FUNDING

	Fund Code	Proposition		Previously Authorized	Authorized This Action		State Apportionment This Action
State Share							
Mod/Add. Grant	001-2324	GF	\$	\$	4,712,921.00	\$	4,712,921.00
<b>Applicant Share</b>							
<b>District Contribution</b>					3,141,947.33		
Total			\$ _	0.00 \$	7,854,868.33	\$	4,712,921.00
- " 0			=			=	·

Funding Source: General Funds FY 2023/2024

APPLICATION DATA			PROGRAM GRANT DATA			
Type of Project:	Eleme	ntary School	Accessibility Fire Grant	\$	443,302.00	
Pupils Assigned Under 50 Yrs:	K-6:	611	Base Grant - Under 50Yr	\$	4,269,619.00	
Non-	-Severe:	20	Total State Share (60%)		4,712,921.00	
	Severe:	18	Applicant Share (40%)		3,141,947.33	
			Total Project Cost	\$	7,854,868.33	

Recommended Acres: 10.1 Existing Acres: 12.3

#### STIPULATED TERMS & NEXT STEPS

A valid Fund Release Authorization (Form SAB 50-05) must be signed by the designated District Representative and must be received by the Office of Public School Construction prior to 11:59 p.m. within 180 calendar days of SAB approval of the Apportionment for this project. The form may be submitted electronically via OPSC Online or via email to OPSCApplicationReviewTeam@dgs.ca.gov.

The Applicant shall ensure that it is in compliance with all applicable laws, regulations and certifications it made on the program forms.

The Applicant is required to submit a signed Grant Agreement for the project prior to or concurrent with a valid Fund Release Authorization (Form SAB 50-05). Failure to submit an executed Grant Agreement and valid Form SAB 50-05 prior to the deadline shall result in the Apportionment being rescinded without further board action.

Applicant: Val Verde Unified PTN: 75242 - 171 57/75242-00-011 Riverside **Application No:** County:

El Potrero Pre-School **School Name:** 

	HISTORY OF PR	ROJECT FUNDING		
Fund Code	Proposition	Previously Authorized	Authorized This Action	State Apportionment This Action
			_	

**State Share** Mod/Add. Grant 001-2324 **GF** \$ 1,736,262.00 \$ 1,736,262.00 **Applicant Share** 

**District Contribution** 

1,157,508.00 Total 0.00 \$ 2,893,770.00

**Funding Source:** General Funds FY 2023/2024

APPLICATION DATA			PROGRAM GRANT DATA			
Type of Project:	Eleme	ntary School	Accessibility Fire Grant	\$	447,599.00	
Pupils Assigned Under 50 Yrs:		Base Grant - Under 50Yr	\$	1,150,592.00		
	Non-Severe:	51	Small Size Project	\$	138,071.00	
	Severe:	26	Total State Share (60%)		1,736,262.00	
			Applicant Share (40%)		1,157,508.00	
			Total Project Cost	\$	2,893,770.00	

3.6 **Recommended Acres:** 7.0 **Existing Acres:** 

# STIPULATED TERMS & NEXT STEPS

A valid Fund Release Authorization (Form SAB 50-05) must be signed by the designated District Representative and must be received by the Office of Public School Construction prior to 11:59 p.m. within 180 calendar days of SAB approval of the Apportionment for this project. The form may be submitted electronically via OPSC Online or via email to OPSCApplicationReviewTeam@dgs.ca.gov.

The Applicant shall ensure that it is in compliance with all applicable laws, regulations and certifications it made on the program forms.

The Applicant is required to submit a signed Grant Agreement for the project prior to or concurrent with a valid Fund Release Authorization (Form SAB 50-05). Failure to submit an executed Grant Agreement and valid Form SAB 50-05 prior to the deadline shall result in the Apportionment being rescinded without further board action.

The Applicant is responsible for ensuring that the project is compliant with Prevailing Wage Monitoring and/or Labor Compliance Program requirements at the time construction contracts are executed and/or construction commenced.

1,736,262.00

Applicant:Liberty Union HighPTN:61721 - 77Application No:50/61721-00-009County:Contra CostaSchool Name:Heritage HighFiling Basis:District-wide

HISTORY OF PROJECT FUNDING							
	Fund Code	Proposition		Previously Authorized		Authorized This Action	State Apportionment This Action
State Share NC/Add. Grant	001-2324	GF	\$		\$	7,402,095.00 \$	7,402,095.00
Applicant Share District Contribution Total					0.00 \$	7,402,095.00 <b>14,804,190.00</b> \$	7,402,095.00

Funding Source:	General Funds FY 2023/2024	

APPLICATION [	DATA	PROGRAM O	RANT DATA	
Type of Project:	High School	Automatic Sprinkler System	\$	104,967.00
Pupils Assigned:		Base Grant	\$	6,812,583.00
	<b>9-12</b> : 321	Fire Detection	\$	13,482.00
Number of Classrooms:	12	Service Site Development	\$	452,359.00
Addition to Existing Site:	No	Utilities	\$	18,704.00
Master Plan Acres:	66.1	Total State Share (50%)	-	7,402,095.00
Recommended Acres:	66.1	Applicant Share (50%)		7,402,095.00
Existing Acres: 53.0		Total Project Cost	\$	14,804,190.00
	STIPULATE	D TERMS & NEXT STEPS		

A valid Fund Release Authorization (Form SAB 50-05) must be signed by the designated District Representative and must be received by the Office of Public School Construction prior to 11:59 p.m. within 180 calendar days of SAB approval of the Apportionment for this project. The form may be submitted electronically via OPSC Online or via email to OPSCApplicationReviewTeam@dgs.ca.gov.

The Applicant shall ensure that it is in compliance with all applicable laws, regulations and certifications it made on the program forms.

The Applicant is required to submit a signed Grant Agreement for the project prior to or concurrent with a valid Fund Release Authorization (Form SAB 50-05). Failure to submit an executed Grant Agreement and valid Form SAB 50-05 prior to the deadline shall result in the Apportionment being rescinded without further board action.

-		
ΔΡΡΙ	ICANT	ΠΔΤΔ

San Bernardino City Unified PTN: 67876 - 368 Applicant: Application No: 57/67876-00-115 County: San Bernardino

**School Name:** Del Rosa Elementary

#### **HISTORY OF PROJECT FUNDING**

	Fund Code	Proposition		Previously Authorized	Authorized This Action	State Apportionment This Action
State Share						
Mod/Add. Grant	001-2324	GF	\$	\$	5,716,266.00 \$	5,716,266.00
<b>Applicant Share</b>						
<b>District Contribution</b>					3,810,844.00	
Total			<b>\$</b> _	0.00 \$	9,527,110.00 \$	5,716,266.00
Funding Course.	Oananal Euroda E	V 0000/0004	=			

Funding Source: General Funds FY 2023/2024

APPLICATION D	ATA		PROGRAM GRANT DATA			
Type of Project:	Eleme	ntary School	Accessibility Fire Grant	\$	161,607.00	
Pupils Assigned Under 50 Yrs:	K-6:	740	Base Grant - Over 50Yr	\$	5,386,908.00	
Non-	-Severe:	16	Fire Detection	\$	167,751.00	
	Severe:	7	Total State Share (60%)		5,716,266.00	
			Applicant Share (40%)		3,810,844.00	
Pupils Assigned Over 50 Yrs:	K-6:	65	Total Project Cost	\$	9,527,110.00	

**Pupils Assigned Over 50 Yrs:** 2 Non-Severe:

> 1 Severe:

**Recommended Acres:** 9.8

8.88 **Existing Acres:** 

#### STIPULATED TERMS & NEXT STEPS

A valid Fund Release Authorization (Form SAB 50-05) must be signed by the designated District Representative and must be received by the Office of Public School Construction prior to 11:59 p.m. within 180 calendar days of SAB approval of the Apportionment for this project. The form may be submitted electronically via OPSC Online or via email to OPSCApplicationReviewTeam@dgs.ca.gov.

The Applicant shall ensure that it is in compliance with all applicable laws, regulations and certifications it made on the program forms.

The Applicant is required to submit a signed Grant Agreement for the project prior to or concurrent with a valid Fund Release Authorization (Form SAB 50-05). Failure to submit an executed Grant Agreement and valid Form SAB 50-05 prior to the deadline shall result in the Apportionment being rescinded without further board action.

Applicant:San Bernardino City UnifiedPTN:67876 - 369Application No:57/67876-00-116County:San Bernardino

School Name: Warm Springs Elementary

HISTORY OF PROJECT FUNDING									
	Fund Code	Proposition	ı	Previously Authorized	Authorized This Action	State Apportionment This Action			
State Share									
Mod/Add. Grant Applicant Share	001-2324	GF	\$	\$	5,346,566.00 \$	5,346,566.00			
District Contribution					3,564,377.33				
Total			\$ _	0.00 \$	8,910,943.33 \$	5,346,566.00			
Funding Source:	General Funds FY	2023/2024							

APPLICATION D		PROGRAM GRANT DATA				
Type of Project:	Eleme	ntary School	Accessibility Fire Grant	150,966.00		
Pupils Assigned Under 50 Yrs:	K-6:	838	Base Grant - Under 50Yr	\$	5,032,190.00	
			Fire Detection	\$	163,410.00	
			Total State Share (60%)	·	5,346,566.00	
			Applicant Share (40%)		3,564,377.33	
Recommended Acres:		9.8	Total Project Cost	\$	8,910,943.33	
Existing Acres:		10.59				

# STIPULATED TERMS & NEXT STEPS

A valid Fund Release Authorization (Form SAB 50-05) must be signed by the designated District Representative and must be received by the Office of Public School Construction prior to 11:59 p.m. within 180 calendar days of SAB approval of the Apportionment for this project. The form may be submitted electronically via OPSC Online or via email to OPSCApplicationReviewTeam@dgs.ca.gov.

The Applicant shall ensure that it is in compliance with all applicable laws, regulations and certifications it made on the program forms.

The Applicant is required to submit a signed Grant Agreement for the project prior to or concurrent with a valid Fund Release Authorization (Form SAB 50-05). Failure to submit an executed Grant Agreement and valid Form SAB 50-05 prior to the deadline shall result in the Apportionment being rescinded without further board action.

 Applicant:
 Windsor Unified
 PTN:
 75358 - 74

 Application No:
 57/75358-00-005
 County:
 Sonoma

School Name: Washburn (Mattie) Elementary

		HISTORY OF	PRO	DJECT FUNDING		
	Fund Code	Proposition		Previously Authorized	Authorized This Action	State Apportionment This Action
State Share Mod/Add. Grant	001-2324	GF	\$	\$	3,081,535.00	\$ 3,081,535.00
Applicant Share District Contribution Total			<b>s</b> –	0.00 \$	2,054,356.67 <b>5.135.891.6</b> 7	 3.081.535.00

Funding Source: General Funds FY 2023/2024

APPLICATION DATA			PROGRAM GRANT DATA			
Type of Project:	Eleme	ntary School	Accessibility Fire Grant	\$	87,023.00	
Pupils Assigned Under 50 Yrs:	K-6:	466	Base Grant - Under 50Yr	\$	2,900,762.00	
Non-	Non-Severe:		Fire Detection	\$	93,750.00	
			Total State Share (60%)		3,081,535.00	
			Applicant Share (40%)		2,054,356.67	
			Total Project Cost	\$	5,135,891.67	

Recommended Acres: 8.4
Existing Acres: 14.68

#### STIPULATED TERMS & NEXT STEPS

A valid Fund Release Authorization (Form SAB 50-05) must be signed by the designated District Representative and must be received by the Office of Public School Construction prior to 11:59 p.m. within 180 calendar days of SAB approval of the Apportionment for this project. The form may be submitted electronically via OPSC Online or via email to OPSCApplicationReviewTeam@dgs.ca.gov.

The Applicant shall ensure that it is in compliance with all applicable laws, regulations and certifications it made on the program forms.

The Applicant is required to submit a signed Grant Agreement for the project prior to or concurrent with a valid Fund Release Authorization (Form SAB 50-05). Failure to submit an executed Grant Agreement and valid Form SAB 50-05 prior to the deadline shall result in the Apportionment being rescinded without further board action.

**Funding Source:** 

General Funds FY 2023/2024

4 0 0 1	10.41	<u> </u>	<u> </u>
APPI	I(:Ar	4 I I	ΔΙΔ

Applicant:Lowell Joint ElementaryPTN:64766 - 012Application No:57/64766-00-004County:Los Angeles

School Name: Jordan Elementary (Rsp)

	HISTORY OF PROJECT FUNDING										
	Fund Code	Proposition		Previously Authorized		Authorized This Action		State Apportionment This Action			
State Share Mod/Add. Grant Applicant Share	001-2324	GF	\$	5	\$	3,380,016.00	\$	3,380,016.00			
District Contribution Total			<b>\$</b> _	0.00 \$	<b>\$</b> _	2,253,344.00 <b>5,633,360.00</b>	<b>\$</b> _	3,380,016.00			

APPLICATION D	ATA		PROGRAM GRANT DATA			
Type of Project:	Eleme	ntary School	Accessibility Fire Grant	\$	96,045.00	
Pupils Assigned Under 50 Yrs:	K-6:	140	Base Grant - Over 50Yr	\$	3,201,486.00	
-			Fire Detection	\$	82,485.00	
Pupils Assigned Over 50 Yrs:	K-6:	283	Total State Share (60%)		3,380,016.00	
			Applicant Share (40%)		2,253,344.00	
			Total Project Cost	\$	5,633,360.00	
Recommended Acres:		9.8				

Existing Acres: 11.7

# STIPULATED TERMS & NEXT STEPS

A valid Fund Release Authorization (Form SAB 50-05) must be signed by the designated District Representative and must be received by the Office of Public School Construction prior to 11:59 p.m. within 180 calendar days of SAB approval of the Apportionment for this project. The form may be submitted electronically via OPSC Online or via email to OPSCApplicationReviewTeam@dgs.ca.gov.

The Applicant shall ensure that it is in compliance with all applicable laws, regulations and certifications it made on the program forms

The Applicant is required to submit a signed Grant Agreement for the project prior to or concurrent with a valid Fund Release Authorization (Form SAB 50-05). Failure to submit an executed Grant Agreement and valid Form SAB 50-05 prior to the deadline shall result in the Apportionment being rescinded without further board action.

County:

**Application No:** 

#### APPLICANT DATA

Applicant: Sutter Union High PTN: 71449 - 13,14 57/71449-00-003 Sutter

**School Name:** Sutter High

	HISTORY OF PROJECT FUNDING										
	Fund Code	Proposition		Previously Authorized	Authorized This Action	State Apportionment This Action					
State Share Mod/Add. Grant Applicant Share	001-2324	GF	\$	\$	1,467,809.00 \$	1,467,809.00					
District Contribution Financial Hardship	001-2324	GF	_		918,269.00 60,270.33	60,270.33					
Total			\$_	0.00 \$	2,446,348.33 \$	1,528,079.33					

**Funding Source:** General Funds FY 2023/2024

APPLICATION DATA			PROGRAM GRANT DATA			
Type of Project:		High School	Accessibility Fire Grant	\$	40,315.00	
Pupils Assigned Under 50 Yrs:			Base Grant - Over 50Yr	\$	1,343,831.00	
	9-12	38	Fire Detection	\$	24,765.00	
			Project Assistance	\$	5,145.00	
Pupils Assigned Over 50 Yrs:			Small Size Project	\$	53,753.00	
	9-12	89	Total State Share (60%)		1,467,809.00	
			Applicant Share (40%)		978,539.33	
			Total Project Cost	\$	2,446,348.33	
Recommended Acres:		29.1				
Existing Acres:		88.49				

#### STIPULATED TERMS & NEXT STEPS

A valid Fund Release Authorization (Form SAB 50-05) must be signed by the designated District Representative and must be received by the Office of Public School Construction prior to 11:59 p.m. within 365 calendar days of SAB approval of the Apportionment for this project. The form may be submitted electronically via OPSC Online or via email to OPSCApplicationReviewTeam@dgs.ca.gov.

The Applicant shall ensure that it is in compliance with all applicable laws, regulations and certifications it made on the program forms.

The Applicant is required to submit a signed Grant Agreement for the project prior to or concurrent with a valid Fund Release Authorization (Form SAB 50-05). Failure to submit an executed Grant Agreement and valid Form SAB 50-05 prior to the deadline shall result in the Apportionment being rescinded without further board action.

The Applicant is responsible for ensuring that the project is compliant with Prevailing Wage Monitoring and/or Labor Compliance Program requirements at the time construction contracts are executed and/or construction commenced.

The Applicant qualifies for financial hardship pursuant to School Facility Program Regulation Section 1859.81(c)(1). The Applicant's outstanding bonded indebtedness as of September 25, 2024, is at least 60 percent of its total bonding capacity.

 Applicant:
 Los Angeles Unified
 PTN:
 64733 - 5673

 Application No:
 57/64733-00-736
 County:
 Los Angeles

School Name: Sherman Oaks Center For Enriched Studies

HISTORY (	OF PROJEC	CT FUNDING
-----------	-----------	------------

	Fund Code	Proposition	Previously Authorized	Authorized This Action	State Apportionment This Action
State Share					
Mod/Add. Grant	001-2324	GF	\$ \$	15,702,718.00 \$	15,702,718.00
Applicant Share					
District Contribution				10,468,478.67	
Total			\$ 0.00 \$	26,171,196.67 \$	15,702,718.00

Funding Source: General Funds FY 2023/2024

APPLICATION DATA			PROGRAM GRANT DATA			
Type of Project:		High School	Accessibility Fire Grant	\$	369,281.00	
Pupils Assigned Under 50 Yrs:	K-6:	0	Base Grant - Over 50Yr	\$	12,309,357.00	
	7-8:	29	Fire Detection	\$	239,850.00	
	9-12	1	Urban / Security / Impacted Site	\$	2,784,230.00	
			Total State Share (60%)		15,702,718.00	
Pupils Assigned Over 50 Yrs:	K-6:	102	Applicant Share (40%)		10,468,478.67	
	7-8:	519	Total Project Cost	\$	26,171,196.67	

Recommended Acres: 58.0 Existing Acres: 21.53

9-12

579

#### STIPULATED TERMS & NEXT STEPS

A valid Fund Release Authorization (Form SAB 50-05) must be signed by the designated District Representative and must be received by the Office of Public School Construction prior to 11:59 p.m. within 180 calendar days of SAB approval of the Apportionment for this project. The form may be submitted electronically via OPSC Online or via email to OPSCApplicationReviewTeam@dgs.ca.gov.

The Applicant shall ensure that it is in compliance with all applicable laws, regulations and certifications it made on the program forms.

The Applicant is required to submit a signed Grant Agreement for the project prior to or concurrent with a valid Fund Release Authorization (Form SAB 50-05). Failure to submit an executed Grant Agreement and valid Form SAB 50-05 prior to the deadline shall result in the Apportionment being rescinded without further board action.

Applicant:Buellton Union ElementaryPTN:69138 - 5Application No:57/69138-00-003County:Santa Barbara

School Name: Oak Valley Elementary

HISTORY OF PROJECT FUNDING									
	Fund Code	Proposition		Previously Authorized	Authorized This Action		State Apportionment This Action		
State Share									
Mod/Add. Grant	001-2324	GF	\$	\$	681,851.23	\$	681,851.23		
Mod/Add. Grant	001-2223	GF			216,722.77		216,722.77		
<b>Applicant Share</b>									
<b>District Contribution</b>					599,049.33				
Total			\$	0.00 \$	1,497,623.33	\$	898,574.00		
Funding Source:	<b>General Funds FY</b>	2023/2024							

APPLICATION DATA			PROGRAM GRANT DATA			
Type of Project:	Eleme	ntary School	Accessibility Fire Grant	\$	25,012.00	
Pupils Assigned Under 50 Yrs:	K-6:	108	Base Grant - Under 50Yr	\$	833,722.00	
Non-	-Severe:	4	Prevailing Wage Monitoring	\$	1,346.00	
	Severe:	7	Project Assistance	\$	5,145.00	
			Small Size Project	\$	33,349.00	
			Total State Share (60%)		898,574.00	
			Applicant Share (40%)		599,049.33	
Recommended Acres:		11.2	Total Project Cost	\$	1,497,623.33	
Existing Acres:		10.6				

# STIPULATED TERMS & NEXT STEPS

A valid Fund Release Authorization (Form SAB 50-05) must be signed by the designated District Representative and must be received by the Office of Public School Construction prior to 11:59 p.m. within 180 calendar days of SAB approval of the Apportionment for this project. The form may be submitted electronically via OPSC Online or via email to OPSCApplicationReviewTeam@dgs.ca.gov.

The Applicant shall ensure that it is in compliance with all applicable laws, regulations and certifications it made on the program forms.

The Applicant is required to submit a signed Grant Agreement for the project prior to or concurrent with a valid Fund Release Authorization (Form SAB 50-05). Failure to submit an executed Grant Agreement and valid Form SAB 50-05 prior to the deadline shall result in the Apportionment being rescinded without further board action.

Total

#### APPLICANT DATA

 Applicant:
 Vallejo City Unified
 PTN:
 70581 - 106

 Application No:
 57/70581-00-021
 County:
 Solano

School Name: Highland Elementary

			 0020110110111		
					State
	Fund	Proposition	Previously	Authorized	Apportionment
	Code		<b>Authorized</b>	This Action	This Action
State Share					
Mod/Add. Grant	001-2324	GF	\$	\$ 1,771,746.00 \$	1,771,746.00
Applicant Share					
District Contribution				1,181,164.00	

0.00 \$

2,952,910.00

1,771,746.00

HISTORY OF PROJECT FUNDING

Funding Source: General Funds FY 2023/2024

APPLICATION DATA			PROGRAM GRANT DATA			
Type of Project:	Eleme	ntary School	Accessibility Fire Grant	\$	48,616.00	
Pupils Assigned Under 50 Yrs:	K-6:	0	Base Grant - Over 50Yr	\$	1,620,538.00	
Non	-Severe:	0	Fire Detection	\$	37,770.00	
			Small Size Project	\$	64,822.00	
Pupils Assigned Over 50 Yrs:	K-6:	190	Total State Share (60%)		1,771,746.00	
Non	-Severe:	2	Applicant Share (40%)		1,181,164.00	
			Total Project Cost	\$	2,952,910.00	

Recommended Acres: 9.9 Existing Acres: 6.23

# STIPULATED TERMS & NEXT STEPS

A valid Fund Release Authorization (Form SAB 50-05) must be signed by the designated District Representative and must be received by the Office of Public School Construction prior to 11:59 p.m. within 180 calendar days of SAB approval of the Apportionment for this project. The form may be submitted electronically via OPSC Online or via email to OPSCApplicationReviewTeam@dgs.ca.gov.

The Applicant shall ensure that it is in compliance with all applicable laws, regulations and certifications it made on the program forms.

The Applicant is required to submit a signed Grant Agreement for the project prior to or concurrent with a valid Fund Release Authorization (Form SAB 50-05). Failure to submit an executed Grant Agreement and valid Form SAB 50-05 prior to the deadline shall result in the Apportionment being rescinded without further board action.

 Applicant:
 Vallejo City Unified
 PTN:
 70581 - 105

 Application No:
 57/70581-00-022
 County:
 Solano

School Name: Vallejo Senior High

HISTOR\	OF PRO	LIFCT	FUNDING

	Fund Code	Proposition		Previously Authorized	Authorized This Action	State Apportionment This Action
State Share						
Mod/Add. Grant Applicant Share	001-2324	GF	\$	\$	9,736,114.00	\$ 9,736,114.00
District Contribution					6,490,742.67	
Total			\$ _	0.00 \$	16,226,856.67	\$ 9,736,114.00

Funding Source: General Funds FY 2023/2024

APPLICATION DATA		PROGRAM (	RANT DATA	
Type of Project:	High School	Accessibility Fire Grant	\$	275,551.00
Pupils Assigned Under 50 Yrs:		Base Grant - Over 50Yr	\$	9,185,033.00
9-12	0	Fire Detection	\$	158,373.00
Non-Severe:	0	Utilities	\$	117,157.00
Severe:	0	Total State Share (60%)		9,736,114.00
		Applicant Share (40%)		6,490,742.67
Pupils Assigned Over 50 Yrs:		Total Project Cost	\$	16,226,856.67

**9-12** 710

Non-Severe: 27

Severe: 19

Recommended Acres: 40.7 Existing Acres: 30.2

# STIPULATED TERMS & NEXT STEPS

A valid Fund Release Authorization (Form SAB 50-05) must be signed by the designated District Representative and must be received by the Office of Public School Construction prior to 11:59 p.m. within 180 calendar days of SAB approval of the Apportionment for this project. The form may be submitted electronically via OPSC Online or via email to OPSCApplicationReviewTeam@dgs.ca.gov.

The Applicant shall ensure that it is in compliance with all applicable laws, regulations and certifications it made on the program forms.

The Applicant is required to submit a signed Grant Agreement for the project prior to or concurrent with a valid Fund Release Authorization (Form SAB 50-05). Failure to submit an executed Grant Agreement and valid Form SAB 50-05 prior to the deadline shall result in the Apportionment being rescinded without further board action.

Applicant:Compton UnifiedPTN:73437 - 140Application No:57/73437-01-044County:Los AngelesSchool Name:Compton High

	Fund Code	Proposition		Previously Authorized	Authorized This Action	State Apportionment This Action
State Share Mod/Add. Grant Applicant Share	001-2324	GF	\$	\$	17,608,992.00 \$	17,608,992.00
District Contribution Total			<b>\$</b> -	0.00 \$	11,739,328.00 29,348,320.00 \$	17,608,992.00

Funding Source: General Funds FY 2023/2024

APPLICATION DATA		PROGRAM (	RANT DATA	4
Type of Project:	High School	2 Stop Elevator	\$	160,429.00
Pupils Assigned Under 50 Yrs:		<b>Accessibility Fire Grant</b>	\$	419,748.00
9-12	0	Base Grant - Over 50Yr	\$	13,991,594.00
Non-Severe:	0	Fire Detection	\$	238,902.00
Severe:	0	Utilities	\$	2,798,319.00
Pupils Assigned Over 50 Yrs:		Total State Share (60%) Applicant Share (40%)		17,608,992.00 11,739,328.00
9-12	1143	Total Project Cost	\$	29,348,320.00
Non-Severe:	43	-		
Severe:	1			
Recommended Acres:	40.7			
Existing Acres:	37.0			

# STIPULATED TERMS & NEXT STEPS

A valid Fund Release Authorization (Form SAB 50-05) must be signed by the designated District Representative and must be received by the Office of Public School Construction prior to 11:59 p.m. within 180 calendar days of SAB approval of the Apportionment for this project. The form may be submitted electronically via OPSC Online or via email to OPSCApplicationReviewTeam@dgs.ca.gov.

The Applicant shall ensure that it is in compliance with all applicable laws, regulations and certifications it made on the program forms.

The Applicant is required to submit a signed Grant Agreement for the project prior to or concurrent with a valid Fund Release Authorization (Form SAB 50-05). Failure to submit an executed Grant Agreement and valid Form SAB 50-05 prior to the deadline shall result in the Apportionment being rescinded without further board action.

**Funding Source:** 

General Funds FY 2023/2024

APPLICANT DAT	Α
---------------	---

 Applicant:
 Thermalito Union
 PTN:
 61549 - 26

 Application No:
 57/61549-00-007
 County:
 Butte

School Name: Poplar Avenue Elementary

HISTORY OF PROJECT FUNDING									
	Fund Code	Proposition		Previously Authorized		Authorized This Action		State Apportionment This Action	
State Share Mod/Add. Grant Applicant Share	001-2324	GF	\$	:	\$	2,661,736.00	\$	2,661,736.00	
District Contribution Total			<b>\$</b> _	0.00	<b>\$</b> _	1,774,490.67 <b>4,436,226.67</b>	<b>\$</b> _	2,661,736.00	

APPLICATION DATA			PROGRAM GRANT DATA				
Type of Project:	Eleme	ntary School	Accessibility Fire Grant	\$	74,472.00		
Pupils Assigned Under 50 Yrs:	K-6:	145	Base Grant - Over 50Yr	\$	2,482,395.00		
Non	-Severe:	5	Fire Detection	\$	66,030.00		
			Project Assistance	\$	5,145.00		
Pupils Assigned Over 50 Yrs:	K-6:	177	Utilities	\$	33,694.00		
Non	-Severe:	4	Total State Share (60%)		2,661,736.00		
			Applicant Share (40%)		1,774,490.67		
			Total Project Cost	\$	4,436,226.67		
Pacammandad Across		73					

Recommended Acres: 7.3
Existing Acres: 11.57

# STIPULATED TERMS & NEXT STEPS

A valid Fund Release Authorization (Form SAB 50-05) must be signed by the designated District Representative and must be received by the Office of Public School Construction prior to 11:59 p.m. within 180 calendar days of SAB approval of the Apportionment for this project. The form may be submitted electronically via OPSC Online or via email to OPSCApplicationReviewTeam@dgs.ca.gov.

The Applicant shall ensure that it is in compliance with all applicable laws, regulations and certifications it made on the program forms.

The Applicant is required to submit a signed Grant Agreement for the project prior to or concurrent with a valid Fund Release Authorization (Form SAB 50-05). Failure to submit an executed Grant Agreement and valid Form SAB 50-05 prior to the deadline shall result in the Apportionment being rescinded without further board action.

Total

2,839,166.67 \$

4 DDI	10	A A I T		T A
APPL	и.	AN	LDA	IA

Applicant:San Bernardino City UnifiedPTN:67876 - 347Application No:57/67876-00-117County:San Bernardino

School Name: Rio Vista Elementary

HISTORY OF PROJECT FUNDING									
	Fund Code	Proposition		Previously Authorized		Authorized This Action	State Apportionment This Action		
State Share Mod/Add. Grant Applicant Share	001-2324	GF	\$		\$	1,703,500.00 \$	1,703,500.00		
District Contribution			_			1,135,666.67			

0.00 \$

Funding Source: General Funds FY 2023/2024

APPLICATION D	ATA		PROGRAM GRANT DATA				
Type of Project:	Eleme	ntary School	Accessibility Fire Grant	\$	48,100.00		
Pupils Assigned Under 50 Yrs:	K-6:	267	Base Grant - Under 50Yr	\$	1,603,335.00		
			Fire Detection	\$	52,065.00		
			Total State Share (60%)		1,703,500.00		
			Applicant Share (40%)		1,135,666.67		
Recommended Acres:		9.8	Total Project Cost	\$	2,839,166.67		
Existing Acres:		6.45					

#### STIPULATED TERMS & NEXT STEPS

A valid Fund Release Authorization (Form SAB 50-05) must be signed by the designated District Representative and must be received by the Office of Public School Construction prior to 11:59 p.m. within 180 calendar days of SAB approval of the Apportionment for this project. The form may be submitted electronically via OPSC Online or via email to OPSCApplicationReviewTeam@dgs.ca.gov.

The Applicant shall ensure that it is in compliance with all applicable laws, regulations and certifications it made on the program forms.

The Applicant is required to submit a signed Grant Agreement for the project prior to or concurrent with a valid Fund Release Authorization (Form SAB 50-05). Failure to submit an executed Grant Agreement and valid Form SAB 50-05 prior to the deadline shall result in the Apportionment being rescinded without further board action.

The Applicant is responsible for ensuring that the project is compliant with Prevailing Wage Monitoring and/or Labor Compliance Program requirements at the time construction contracts are executed and/or construction commenced.

1,703,500.00

Applicant:San Bernardino City UnifiedPTN:67876 - 346Application No:57/67876-00-118County:San Bernardino

School Name: Barton Elementary

HISTORY (	OF PROJEC	CT FUNDING
-----------	-----------	------------

_						State
	Fund	Proposition		Previously	Authorized	Apportionment
	Code			Authorized	This Action	This Action
State Share						
Mod/Add. Grant	001-2324	GF	\$	\$	1,972,124.00	\$ 1,972,124.00
Applicant Share						
District Contribution					1,314,749.33	
Total			\$ _	0.00 \$	3,286,873.33	\$ 1,972,124.00

Funding Source: General Funds FY 2023/2024

APPLICATION D	ATA		PROGRAM GRANT DATA			
Type of Project:	Elemer	ntary School	Accessibility Fire Grant	\$	53,894.00	
Pupils Assigned Under 50 Yrs:	K-6:	94	Base Grant - Over 50Yr	\$	1,796,452.00	
Non	-Severe:	15	Fire Detection	\$	49,920.00	
	Severe:	26	Small Size Project	\$	71,858.00	
			Total State Share (60%)		1,972,124.00	
Pupils Assigned Over 50 Yrs:	K-6:	48	Applicant Share (40%)		1,314,749.33	
Non	-Severe:	2	Total Project Cost	\$	3,286,873.33	

Severe: 4

Recommended Acres: 9.8 Existing Acres: 10.35

#### STIPULATED TERMS & NEXT STEPS

A valid Fund Release Authorization (Form SAB 50-05) must be signed by the designated District Representative and must be received by the Office of Public School Construction prior to 11:59 p.m. within 180 calendar days of SAB approval of the Apportionment for this project. The form may be submitted electronically via OPSC Online or via email to OPSCApplicationReviewTeam@dgs.ca.gov.

The Applicant shall ensure that it is in compliance with all applicable laws, regulations and certifications it made on the program forms.

The Applicant is required to submit a signed Grant Agreement for the project prior to or concurrent with a valid Fund Release Authorization (Form SAB 50-05). Failure to submit an executed Grant Agreement and valid Form SAB 50-05 prior to the deadline shall result in the Apportionment being rescinded without further board action.

783,063.33 \$

Total

#### APPLICANT DATA

Applicant:San Bernardino City UnifiedPTN:67876 - 323Application No:57/67876-00-119County:San Bernardino

School Name: Cole Elementary

		IIIOTOKI O	 SOLOT I GIVEIIV	•		
	Fund Code	Proposition	Previously Authorized		Authorized This Action	State Apportionment This Action
State Share Mod/Add. Grant	001-2324	GF	\$	\$	469,838.00 \$	469,838.00
Applicant Share District Contribution					313 225 33	

0.00 \$

HISTORY OF PROJECT FUNDING

Funding Source: General Funds FY 2023/2024

APPLICATION D	ATA		PROGRAM GRANT DATA				
Type of Project:	Elemei	ntary School	Accessibility Fire Grant	\$	12,012.00		
Pupils Assigned Under 50 Yrs:	K-6:	0	Base Grant - Over 50Yr	\$	400,416.00		
, -			Fire Detection	\$	9,360.00		
Pupils Assigned Over 50 Yrs:	K-6:	48	Small Size Project	\$	48,050.00		
			Total State Share (60%)	-	469,838.00		
			Applicant Share (40%)		313,225.33		
Recommended Acres:		9.5	Total Project Cost	\$	783,063.33		
Existing Acres:		9.76	-		<u> </u>		

#### STIPULATED TERMS & NEXT STEPS

A valid Fund Release Authorization (Form SAB 50-05) must be signed by the designated District Representative and must be received by the Office of Public School Construction prior to 11:59 p.m. within 180 calendar days of SAB approval of the Apportionment for this project. The form may be submitted electronically via OPSC Online or via email to OPSCApplicationReviewTeam@dgs.ca.gov.

The Applicant shall ensure that it is in compliance with all applicable laws, regulations and certifications it made on the program forms.

The Applicant is required to submit a signed Grant Agreement for the project prior to or concurrent with a valid Fund Release Authorization (Form SAB 50-05). Failure to submit an executed Grant Agreement and valid Form SAB 50-05 prior to the deadline shall result in the Apportionment being rescinded without further board action.

The Applicant is responsible for ensuring that the project is compliant with Prevailing Wage Monitoring and/or Labor Compliance Program requirements at the time construction contracts are executed and/or construction commenced.

469,838.00

4,678,043.33

11,695,108.33

7,017,065.00

0.00 \$

**District Contribution** 

Total

ΔPP		ΔΝΤ	Γ ΝΔ	ТΔ
$\sim$ 1	-10	$\neg$		

Applicant:San Juan UnifiedPTN:67447 - 586Application No:57/67447-00-072County:Sacramento

School Name: Arden Intermediate

	Fund	Proposition	Previously	Authorized	State Apportionment
	Code		<b>Authorized</b>	This Action	This Action
State Share					
Mod/Add. Grant	001-2324	GF	\$	\$ 7,017,065.00 \$	7,017,065.00
<b>Applicant Share</b>					

HISTORY OF PROJECT FUNDING

Funding Source: General Funds FY 2023/2024

APPLICATION DATA	PROGRAM GRANT DATA			
Type of Project:	Middle School	2 Stop Elevator	\$	160,429.00
Pupils Assigned Under 50 Yrs:		Accessibility Fire Grant	\$	194,876.00
7-8:	385	Base Grant - Over 50Yr	\$	6,495,854.00
Non-Severe:	: 9	Fire Detection	\$	165,906.00
Severe	: 11	Total State Share (60%)		7,017,065.00
		Applicant Share (40%)		4,678,043.33
Pupils Assigned Over 50 Yrs:		Total Project Cost	\$	11,695,108.33
7.0	202			

**7-8:** 383 **Non-Severe:** 9

Severe: 7

Recommended Acres: 15.0

Existing Acres: 17.2

# **STIPULATED TERMS & NEXT STEPS**

A valid Fund Release Authorization (Form SAB 50-05) must be signed by the designated District Representative and must be received by the Office of Public School Construction prior to 11:59 p.m. within 180 calendar days of SAB approval of the Apportionment for this project. The form may be submitted electronically via OPSC Online or via email to OPSCApplicationReviewTeam@dgs.ca.gov.

The Applicant shall ensure that it is in compliance with all applicable laws, regulations and certifications it made on the program forms.

The Applicant is required to submit a signed Grant Agreement for the project prior to or concurrent with a valid Fund Release Authorization (Form SAB 50-05). Failure to submit an executed Grant Agreement and valid Form SAB 50-05 prior to the deadline shall result in the Apportionment being rescinded without further board action.

Applicant: Pittsburg Unified PTN: 61788 - 79.83 57/61788-00-012 Contra Costa **Application No:** County:

**School Name:** Willow Cove Elementary (Aka Village Elementary)

HISTORY	OF	PRO.	JECT	FUN	IDING

	Fund Code	Proposition	ı	Previously Authorized	Authorized This Action	State Apportionment This Action
State Share						
Mod/Add. Grant Applicant Share	001-2324	GF	\$	\$	4,491,605.00 \$	4,491,605.00
District Contribution					2,994,403.33	
Total			<b>\$</b> _	0.00 \$	7,486,008.33 \$	4,491,605.00
Funding Source:	General Funds EV	2023/2024				

Funding Source: General Funds FY 2023/2024

APPLICATION DATA			PROGRAM GRANT DATA			
Type of Project:	Eleme	ntary School	Accessibility Fire Grant	\$	126,880.00	
Pupils Assigned Under 50 Yrs:	K-6:	631	Base Grant - Under 50Yr	\$	4,229,329.00	
	Severe:	23	Fire Detection	\$	135,396.00	
			Total State Share (60%)		4,491,605.00	
			Applicant Share (40%)		2,994,403.33	
			Total Project Cost	\$	7,486,008.33	

**Recommended Acres:** 11.8 **Existing Acres:** 11.5

# STIPULATED TERMS & NEXT STEPS

A valid Fund Release Authorization (Form SAB 50-05) must be signed by the designated District Representative and must be received by the Office of Public School Construction prior to 11:59 p.m. within 180 calendar days of SAB approval of the Apportionment for this project. The form may be submitted electronically via OPSC Online or via email to OPSCApplicationReviewTeam@dgs.ca.gov.

The Applicant shall ensure that it is in compliance with all applicable laws, regulations and certifications it made on the program

The Applicant is required to submit a signed Grant Agreement for the project prior to or concurrent with a valid Fund Release Authorization (Form SAB 50-05). Failure to submit an executed Grant Agreement and valid Form SAB 50-05 prior to the deadline shall result in the Apportionment being rescinded without further board action.

La Jolla Elementary

School Name:

#### APPLICANT DATA

 Applicant:
 San Diego Unified
 PTN:
 68338 - 1533

 Application No:
 57/68338-00-270
 County:
 San Diego

		HISTORY OF	PRC	DJECT FUNDING		
	Fund I Code	Proposition		Previously Authorized	Authorized This Action	State Apportionment This Action
State Share Mod/Add. Grant Applicant Share	001-2324	GF	\$	\$	884,448.00 \$	884,448.00
District Contribution Total Funding Source:	General Funds FY 2	023/2024	\$ <u></u>	0.00 \$	589,632.00 1,474,080.00 \$	884,448.00

APPLICATION DATA			PROGRAM GRANT DATA			
Type of Project:	Elemer	ntary School	Accessibility Fire Grant	\$	22,617.00	
Pupils Assigned Under 50 Yrs:	K-6:	0	Base Grant - Over 50Yr	\$	753,908.00	
	Severe:	0	Fire Detection	\$	17,454.00	
			Small Size Project	\$	90,469.00	
Pupils Assigned Over 50 Yrs:	K-6:	84	Total State Share (60%)		884,448.00	
	Severe:	2	Applicant Share (40%)		589,632.00	
			Total Project Cost	\$	1,474,080.00	

Recommended Acres: 9.8 Existing Acres: 8.52

# STIPULATED TERMS & NEXT STEPS

A valid Fund Release Authorization (Form SAB 50-05) must be signed by the designated District Representative and must be received by the Office of Public School Construction prior to 11:59 p.m. within 180 calendar days of SAB approval of the Apportionment for this project. The form may be submitted electronically via OPSC Online or via email to OPSCApplicationReviewTeam@dgs.ca.gov.

The Applicant shall ensure that it is in compliance with all applicable laws, regulations and certifications it made on the program forms.

The Applicant is required to submit a signed Grant Agreement for the project prior to or concurrent with a valid Fund Release Authorization (Form SAB 50-05). Failure to submit an executed Grant Agreement and valid Form SAB 50-05 prior to the deadline shall result in the Apportionment being rescinded without further board action.

 Applicant:
 San Diego Unified
 PTN:
 68338 - 1415

 Application No:
 57/68338-00-271
 County:
 San Diego

School Name: Clairemont Canyons Acad. (Aka Lindbergh Elem.)

HISTORY	OF PROJECT	FUNDING
---------	------------	---------

	Fund Code	Proposition		Previously Authorized	Authorized This Action		State Apportionment This Action
State Share							
Mod/Add. Grant	001-2324	GF	\$	\$	822,217.00	\$	822,217.00
<b>Applicant Share</b>							
District Contribution					548,144.67		
Total			\$ _	0.00 \$	1,370,361.67	\$	822,217.00
From alliana Commons	Oanaral Francis FV	/ 0000/0004	=		•	=	,

Funding Source: General Funds FY 2023/2024

APPLICATION D	ATA		PROGRAM GRANT DATA			
Type of Project:	Elemer	ntary School	Accessibility Fire Grant	\$	21,022.00	
Pupils Assigned Under 50 Yrs:	K-6:	0	Base Grant - Over 50Yr	\$	700,728.00	
			Fire Detection	\$	16,380.00	
Pupils Assigned Over 50 Yrs:	K-6:	84	Small Size Project	\$	84,087.00	
			Total State Share (60%)		822,217.00	
			Applicant Share (40%)		548,144.67	
Recommended Acres:		9.5	Total Project Cost	\$	1,370,361.67	
Existing Acres:		6.96				

#### STIPULATED TERMS & NEXT STEPS

A valid Fund Release Authorization (Form SAB 50-05) must be signed by the designated District Representative and must be received by the Office of Public School Construction prior to 11:59 p.m. within 180 calendar days of SAB approval of the Apportionment for this project. The form may be submitted electronically via OPSC Online or via email to OPSCApplicationReviewTeam@dgs.ca.gov.

The Applicant shall ensure that it is in compliance with all applicable laws, regulations and certifications it made on the program forms.

The Applicant is required to submit a signed Grant Agreement for the project prior to or concurrent with a valid Fund Release Authorization (Form SAB 50-05). Failure to submit an executed Grant Agreement and valid Form SAB 50-05 prior to the deadline shall result in the Apportionment being rescinded without further board action.

**Funding Source:** 

General Funds FY 2023/2024

4 DDI	10	A A I T		T A
APPL	и.	AN	LDA	IA

 Applicant:
 San Diego Unified
 PTN:
 68338 - 1452

 Application No:
 57/68338-00-272
 County:
 San Diego

School Name: Spreckels Elementary

HISTORY OF PROJECT FUNDING										
	Fund Code	Proposition		Previously Authorized	Authorized This Action		State Apportionment This Action			
State Share Mod/Add. Grant Applicant Share	001-2324	GF	\$	\$	1,171,802.00	\$	1,171,802.00			
District Contribution Total			<b>\$</b> _	0.00	781,201.33 <b>1,953,003.3</b> 3		1,171,802.00			

APPLICATION D	ATA		PROGRAM GRANT DATA					
Type of Project: Elementary School		ntary School	Accessibility Fire Grant	\$	31,887.00			
Pupils Assigned Under 50 Yrs: K-6: 177		177	Base Grant - Under 50Yr	\$	1,062,885.00			
			Fire Detection	\$	34,515.00			
			Small Size Project	\$	42,515.00			
			Total State Share (60%)		1,171,802.00			
Recommended Acres:		11.7	Applicant Share (40%)		781,201.33			
Existing Acres:		8.82	Total Project Cost	\$	1,953,003.33			

# STIPULATED TERMS & NEXT STEPS

A valid Fund Release Authorization (Form SAB 50-05) must be signed by the designated District Representative and must be received by the Office of Public School Construction prior to 11:59 p.m. within 180 calendar days of SAB approval of the Apportionment for this project. The form may be submitted electronically via OPSC Online or via email to OPSCApplicationReviewTeam@dgs.ca.gov.

The Applicant shall ensure that it is in compliance with all applicable laws, regulations and certifications it made on the program forms.

The Applicant is required to submit a signed Grant Agreement for the project prior to or concurrent with a valid Fund Release Authorization (Form SAB 50-05). Failure to submit an executed Grant Agreement and valid Form SAB 50-05 prior to the deadline shall result in the Apportionment being rescinded without further board action.

APPLICANT DAT	ГΑ
---------------	----

 Applicant:
 San Juan Unified
 PTN:
 67447 - 535

 Application No:
 57/67447-00-073
 County:
 Sacramento

School Name: Greer Elementary

HISTORY OF PROJECT FUNDING											
	Fund Code	Proposition		Previously Authorized	Authorized This Action		State Apportionment This Action				
State Share Mod/Add. Grant Applicant Share	001-2324	GF	\$	\$	2,574,565.00	\$	2,574,565.00				
District Contribution			<u> </u>	0.00 \$	1,716,376.67 <b>4.290.941.67</b>		2,574,565.00				
Total			\$ _	0.00 \$	4,290,941.67	\$_	_				

Funding Source: General Funds FY 2023/2024

APPLICATION D	ATA		PROGRAM GRANT DATA					
Type of Project: Elementary School		Accessibility Fire Grant	\$	72,721.00				
Pupils Assigned Under 50 Yrs:	K-6:	387	Base Grant - Over 50Yr	\$	2,424,039.00			
			Fire Detection	\$	77,805.00			
Pupils Assigned Over 50 Yrs:	K-6:	12	Total State Share (60%)		2,574,565.00			
			Applicant Share (40%)		1,716,376.67			
			Total Project Cost	\$	4,290,941.67			
Recommended Acres:		9.8						
Existing Acres:		9.0						

#### STIPULATED TERMS & NEXT STEPS

A valid Fund Release Authorization (Form SAB 50-05) must be signed by the designated District Representative and must be received by the Office of Public School Construction prior to 11:59 p.m. within 180 calendar days of SAB approval of the Apportionment for this project. The form may be submitted electronically via OPSC Online or via email to OPSCApplicationReviewTeam@dgs.ca.gov.

The Applicant shall ensure that it is in compliance with all applicable laws, regulations and certifications it made on the program forms.

The Applicant is required to submit a signed Grant Agreement for the project prior to or concurrent with a valid Fund Release Authorization (Form SAB 50-05). Failure to submit an executed Grant Agreement and valid Form SAB 50-05 prior to the deadline shall result in the Apportionment being rescinded without further board action.

# REPORT OF THE EXECUTIVE OFFICER State Allocation Board Meeting, December 3, 2024

# SCHOOL FACILITY PROGRAM UNFUNDED APPROVALS

(Lack of AB 55 Loans)

# PURPOSE OF REPORT

To present to the State Allocation Board (Board) a list of School Facility Program (SFP) applications for unfunded approval.

# **DESCRIPTION**

The projects listed on the Attachment represent SFP New Construction, Modernization, Charter School and/or Overcrowding Relief Grant projects in date order of a complete application being received by the Office of Public School Construction (OPSC).

# **AUTHORITY**

SFP Regulation Section 1859.2 defines an Unfunded List (Lack of AB 55 Loans) as an information list of unfunded projects that was created due to the State's inability to provide interim financing from the Pooled Money Investment Account (AB 55 loans) to fund school construction projects as declared in the Department of Finance Budget Letter #33 issued on December 18, 2008.

SFP Regulation Section 1859.95 states:

"When the Board has no funds to apportion ..., the Board will also accept and process applications for apportionment for purposes of developing an Unfunded List based on the date the application is ready for Apportionment, with the exception of New Construction funding applications that utilize eligibility generated by the Alternative Enrollment Projection.

An application for funding included on an Unfunded List is eligible for reimbursement subject to adjustments in the New Construction Grants amount pursuant to Section 1859.77."

# **BACKGROUND**

At the March 11, 2009 SAB meeting, the Board requested that Staff continue to process applications to the Board for unfunded approval, up to the bonding authority. The Attachment reflects applications being presented for unfunded approval, including SFP modernization and new construction projects in date order of a complete application being received by the OPSC. The list also includes health and safety facility hardship applications for funding that have been processed and are ready for approval regardless of received date. The unfunded approval of the applications as reflected on the Attachment does not constitute a guarantee of future funding.

# **RECOMMENDATIONS**

- 1. Approve the SFP application(s) as presented on the Attachment.
- 2. Provide that these unfunded approvals do not constitute a guarantee of future funding.

# ATTACHMENT UNFUNDED APPROVALS (Lack of AB 55 Loans)

(Lack of AB 55 Loans) State Allocation Board Meeting, December 3, 2024

County	Dis	strict	School Site	Application Number	Received Date	Grant Amount
SANTA CLARA	GILROY UNIFIED	GILROY PREP		54/69484-00-003	7/17/2024	\$2,470,458.60
SANTA CLARA	GILROY UNIFIED	GILROY PREP		54/69484-00-004	7/17/2024	\$1,659,451.80

Program	Amount (in Dollars)
Charter	\$4,129,910.40
Total	\$4,129,910.40

			New Construction - Adjusted Grant Approva						
APPLICANT DATA									
Applicant:	Navigator Schools	PTN:	69484-131						
Application No:	54/69484-00-003	County:	Santa Clara						
School Name:	Gilroy Prep	District:	Gilroy Unified						
		Filing Basis:	District Wide						
	HISTOR	Y OF PROJECT FUNDING							

	HISTORY OF PROJECT FONDING										
	Fund Code	Proposition		Preliminary Apportionment		Preliminary Apportionment This Action		Authorized This Action		Unfunded Approval This Action	
State Share											
CSFP Grant	951-540	51	\$	1,677,966.30	\$	(1,677,966.30)					
CSFP Grant	051-540	51		186,440.70		(186,440.70)	\$	186,440.70			
CSFP Grant	947-510	47						367,931.30	\$	367,931.30	
CSFP Grant	955-540	55						867,298.00		867,298.00	
Applicant Share											
CSFA Lease Amount	951-544	51		1,677,966.30		(1,677,966.30)		1,235,229.30		1,235,229.30	
CSFA Lease Amount	051-544	51		186,440.70		(186,440.70)		186,440.70			
Total			\$	3,728,814.00	\$	(3,728,814.00)	\$	2,843,340.00	\$	2,470,458.60	

Funding Source: Proposition 47 Bonds/2002-Nov.; Proposition 55 Bonds/2004-Mar.; Proposition 51 Bonds/2016-Nov.

APPLIC	ATION DATA		PROGRAM GRANT DATA				
Type of Project:		Middle School	Base Grant	\$	788,500.00		
Pupils Assigned:	K-6	50	Service Site	\$	472,090.00		
Number of Classrooms:		2	Utilities	\$	65,510.00		
Addition to an Existing Site:		Yes	Small Size	\$	94,620.00		
Recommended Acres:		14.6	Fire Alarm	\$	950.00		
Master Plan Acres:		14.6	Total State Share (50%)	\$	1,421,670.00		
Proposed Acres:			Applicant Share (50%)	\$	1,421,670.00		
Existing Acres:		7.38	Total Project Cost	\$	2,843,340.00		

#### STIPULATED TERMS & NEXT STEPS

This application is placed on the Unfunded List (Lack of AB 55 Loans) pursuant to the Board's action on March 11, 2009. This approval does not constitute a guarantee or commitment of future state funding.

The Applicant shall ensure that it is in compliance with all applicable laws, regulations and certifications it made on the program forms.

The Applicant is required to submit a signed Grant Agreement for the project prior to or concurrent with a valid Fund Release Authorization (Form SAB 50-05). SAB 50-05). Failure to submit an executed Grant Agreement and valid Form SAB 50-05 prior to the deadline shall result in the Apportionment being rescinded without further board action.

The Applicant is responsible for ensuring that the project is compliant with Prevailing Wage Monitoring and/or Labor Compliance Program requirements at the time construction contracts are executed and/or construction commenced.

The Applicant previously received \$372,881.40 for advance funding for design costs.

This approval is pending a current financial soundness determination by the California School Finance Authority at their next regularly scheduled board meeting.

	APPLICANT DATA								
Applicant:	Navigator Schools	PTN:	69484-131						
Application No:	54/69484-00-004	County:	Santa Clara						
School Name:	Gilroy Prep	District:	Gilroy Unified						
		Filing Basis:	District Wide						

HISTORY OF PROJECT FUNDING										
						Preliminary				Unfunded
	Fund	Proposition		Preliminary		Apportionment		Authorized		Approval
	Code			Apportionment		This Action		This Action		This Action
State Share										
CSFP Grant	951-540	51	\$	799,776.90	\$	(799,776.90)				
CSFP Grant	051-540	51		88,864.10		(88,864.10)	\$	88,864.10		
CSFP Grant	955-540	55						829,725.90	\$	829,725.90
Applicant Share										
CSFA Lease Amount	951-544	51		799,776.90		(799,776.90)		829,725.90		829,725.90
CSFA Lease Amount	051-544	51		88,864.10		(88,864.10)		88,864.10		
Total			\$	1,777,282.00	\$	(1,777,282.00)	\$	1,837,180.00	\$ _	1,659,451.80
Francisco Correso						(0046.1)				

runumy Source. Proposition 55 Bonds/2004-Mar.; Proposition 51 Bonds/2016-	nding Source: Prop	tion 55 Bonds/2004-Mar.; Proposition 51 Bonds/2016-Nov.
---	--------------------	---

APPLICATION DATA		PROGRAM G	RANT DATA	
Type of Project:	Middle School	Base Grant	\$	788,500.00
Toilet Square Feet:	503	Small Size	\$	94,620.00
Other Square Feet:	4,676	Urban/Security	\$	160,265.00
Number of Classrooms:	2	Accessibility/Fire Code		23,655.00
Addition to an Existing Site:	Yes	Off-Set for 57/69484-00-003	\$	(148,450.00)
Recommended Acres:	14.6	Total State Share (50%)	\$	918,590.00
Existing Acres:	7.38	Applicant Share (50%)	\$	918,590.00
		Total Project Cost	\$	1,837,180.00

#### STIPULATED TERMS & NEXT STEPS

This application is placed on the Unfunded List (Lack of AB 55 Loans) pursuant to the Board's action on March 11, 2009. This approval does not constitute a guarantee or commitment of future state funding.

The Applicant shall ensure that it is in compliance with all applicable laws, regulations and certifications it made on the program forms.

The Applicant is required to submit a signed Grant Agreement for the project prior to or concurrent with a valid Fund Release Authorization (Form SAB 50-05). Failure to submit an executed Grant Agreement and valid Form SAB 50-05 prior to the deadline shall result in the Apportionment being rescinded without further board action.

The Applicant is responsible for ensuring that the project is compliant with Prevailing Wage Monitoring and/or Labor Compliance Program requirements at the time construction contracts are executed and/or construction commenced.

The Applicant previously received \$177,728.20 for advance funding for design costs.

This approval is pending a current financial soundness determination by the California School Finance Authority at their next regularly scheduled board meeting.

Applicant:Central Union ElementaryPTN:63883 - 15Application No:57/63883-00-002County:Kings

School Name: Neutra Elementary

# **HISTORY OF PROJECT FUNDING**

	Fund Code	Proposition	Previously Authorized	Authorized This Action	State Apportionment This Action
State Share					
Mod/Add. Grant	001-2223	GF	\$ 426,996.00		
Mod/Add. Grant	001-2324	GF	\$	3,187,212.00 \$	3,187,212.00
<b>Applicant Share</b>					
<b>District Contribution</b>			177,883.00	25,737.00	
Financial Hardship	001-2223	GF	106,781.00		
Financial Hardship	001-2324	GF		2,276,954.00	2,276,954.00
Total			\$ 711,660.00 \$	5,489,903.00 \$	5,464,166.00

Funding Source: Proposition 51 Bonds/2016-Nov., General Funds FY 2022/2023

APPLICATION DATA			PROGRAM G	RANT DATA	ı
Type of Project:	Elemer	ntary School	Accessibility Fire Grant	\$	102,242.00
Pupils Assigned Under 50 Yrs:	K-6:	341	Base Grant - Over 50Yr	\$	3,408,076.00
Non-Severe: 12		Fire Detection	\$	98,745.00	
			Project Assistance	\$	5,145.00
Pupils Assigned Over 50 Yrs:	K-6:	134	Total State Share (60%)		3,614,208.00
Non-Severe:		5	Applicant Share (40%)		2,587,355.00
			Total Project Cost	\$	6,201,563.00

Recommended Acres: 7.6
Existing Acres: 11.34

# STIPULATED TERMS & NEXT STEPS

A valid Fund Release Authorization (Form SAB 50-05) must be signed by the designated District Representative and must be received by the Office of Public School Construction prior to 11:59 p.m. within 365 calendar days of SAB approval of the Apportionment for this project. The form may be submitted electronically via OPSC Online or via email to OPSCApplicationReviewTeam@dgs.ca.gov.

The Applicant shall ensure that it is in compliance with all applicable laws, regulations and certifications it made on the program forms.

The Applicant is required to submit a signed Grant Agreement for the project prior to or concurrent with a valid Fund Release Authorization (Form SAB 50-05). Failure to submit an executed Grant Agreement and valid Form SAB 50-05 prior to the deadline shall result in the Apportionment being rescinded without further board action.

The Applicant is responsible for ensuring that the project is compliant with Prevailing Wage Monitoring and/or Labor Compliance Program requirements at the time construction contracts are executed and/or construction commenced.

The Applicant qualifies for financial hardship pursuant to School Facility Program Regulation Section 1859.81(c)(5). The Applicant qualifies for financial hardship using other evidence of reasonable effort as approved by the Board on 9/21/2022.

# REPORT OF THE EXECUTIVE OFFICER State Allocation Board Meeting, December 3, 2024

# SCHOOL DISTRICT APPEAL REQUEST

# SCHOOL DISTRICT DATA

School District: <u>Jacoby Creek Elementary</u>

Application Number: <u>50/62893-00-001</u>

Total District Enrollment: 462

County: <u>Humboldt</u>

School Name: Jacoby Creek Elementary

Project Grade Level: K-8 Financial Hardship: Yes

# PURPOSE OF REPORT

To present the District's request to approve a change in scope for a School Facility Program (SFP) New Construction application that received funding at Jacoby Creek Elementary School.

# **DESCRIPTION**

On January 24, 2024, the District received a direct apportionment in the amount of \$7,465,399.78 for a New Construction project at the Jacoby Creek Elementary School. The project as originally approved consisted of eight permanent construction classrooms.

The District submitted a *School District Appeal Request* (Form SAB 189) on September 17, 2024 for State Allocation Board (Board) consideration of a scope change that differs from what was originally submitted by the District and approved by the Board. The total number of classrooms in the project will not change, only the construction type of some of the classrooms. The project will now consist of five portable classroom buildings and three permanent classrooms, instead of the previously authorized eight permanent construction buildings.

The District has not requested an increase in funding for the change in scope, and the change in scope has no bearing on the original application's funding order.

# <u>AUTHORITY</u>

See Attachment A.

# BACKGROUND

District and Project History

The Jacoby Creek Elementary School District is K-8 school district located in Bayside in Humboldt County. The District currently serves a student population of 462.

Jacoby Creek Elementary School District received an Apportionment with Financial Hardship (FH) approval as a result of an appeal on January 24, 2024. The Board's approval included the Apportionment for the new construction application (50/62893-00-001) at Jacoby Creek Elementary School in the amount of \$7,465,399.78, with a District contribution of \$452,510.00 (see Attachment B).

### BACKGROUND (cont.)

Following the Board's approval and apportionment, the District determined that it was unable to construct the project as originally designed due to increased construction costs and budgetary constraints. However, by acquiring portable classroom buildings for a portion of the project, the District will be able to bring the project costs back within the previously apportioned state grant and matching financial hardship amounts. This change will require new approvals from the California Department of Education (CDE) as well as the Division of the State Architect (DSA), necessitating a change in scope request for the original project.

Therefore, the District submitted a Form SAB 189 on September 17, 2024, requesting the Board's approval of a change in project scope from eight permanent construction classrooms to three permanent classrooms and five portable classroom buildings, with no additional funds requested.

### Status of the Project

The District intends to submit plans for review to CDE and DSA in November 2024, anticipating a supersede CDE approval by end of November or early December 2024 and new DSA approval by mid-February 2025. The District's project has a 365-day time limit on fund release deadline of January 24, 2025. Approval of the District's appeal request is necessary before the school district is able to submit a valid Form SAB 50-05 for the release of funds, as the contract to purchase the portable buildings makes up a portion of the scope needed to meet the fund release requirements. The District will enter into the remainder of the contracts for site work associated with building installation following CDE and DSA approval of the plans.

### STAFF ANALYSIS/STATEMENTS

### **District Position**

The District requests approval of a change in scope for the following considerations:

- The District determined that in the six years between design, application submittal, and apportionment, the new estimated costs for the original design were well over a million dollars higher than the available funding.
- Even after value engineering to the maximum extent possible, the District was unable to bring the original design under budget.
- The District has found a solution to acquire high quality portable buildings of approximately the same size as the original design that can be placed in the same locations on the campus. Using the portable buildings will enable to the District to add the capacity necessary to meet the classroom needs for the project.

The full text of the District's request is included as Attachment C.

### **Staff Position**

The District requests to amend the originally approved scope of work of its SFP New Construction funding application (50/62893-00-001). The District is requesting to change

### STAFF ANALYSIS/STATEMENTS (cont.)

the project scope by switching five of the originally approved eight classrooms from permanent to portable construction.

Applications for funding for the construction of a project are accompanied by CDE and DSA approved plans. The Board's approval of the project funding is full and final and based on the plans accompanying the project. Flexibility is recognized as part of SFP projects; however, the intent or project scope must be maintained. In some extenuating circumstances, staff may present a school district's request for a scope change to the Board. General guidelines for scope changes have been in place since 2005. A change of scope in certain situations may be permitted if the following conditions are met:

- CDE and DSA have approved the changes in the plans.
- The amended project meets the 60 percent commensurate requirement.
- The original intent/purpose of the project is maintained.

The District has demonstrated that these conditions are being addressed. The District stated in the appeal request that CDE and DSA approvals will be necessary and has started the process to obtain those approvals. The District will submit plans to CDE for review in November and receive an updated plan approval letter shortly thereafter. The District will upload plans for DSA review on November 13 and anticipates DSA approval by mid-February 2025.

The 60 percent commensurate requirement states that school districts must demonstrate that the estimated construction costs in its project are equal to or greater than 60 percent of the combined state share and district share for the project. The District provided updated construction costs estimated for site development and portable classrooms. Staff verified that the estimated construction cost of the amended project scope is still greater than 60 percent of the combined state share and district share funding amount that was previously approved by the Board at the January 24, 2024 meeting.

The original intent/purpose of the project is maintained. The number of classrooms, location of classrooms, and purpose of the classrooms remain the same as the original plans.

Additionally, the District received no advantage in the ability to submit the application by first designing permanent classrooms so there is no issue with "line jumping." Therefore, staff has reviewed the District's request and determined that the outcome of the scope change still meets all criteria to qualify for the SFP New Construction Program.

### Conclusion

Staff supports the District's request for a scope change revising the project scope from the new construction of eight permanent construction classrooms to three permanent classrooms and five portable classroom buildings, with no additional funds requested.

The changed project scope still meets all necessary criteria to qualify for SFP funding.

### STAFF ANALYSIS/STATEMENTS (cont.)

The District remains eligible for the resulting amended request for three permanent classrooms and five portable buildings. The scope change does not result in an increase in the funding amount of the previously approved Apportionment. However, the District has confirmed that they will submit their new DSA approvals to OPSC upon receipt of their finalization. If the new plan verification review results in a reduction in site development grants, an amended funding item corresponding to the amended project scope will be presented to the Board at a later date.

Staff supports the District's appeal.

### **RECOMMENDATIONS**

Approve the District's appeal request with the following additions:

- 1. Approve the District's appeal request to change five of the original eight classrooms from permanent to portable construction for OPSC Application Number 50/63073-00-002.
- 2. Require the District to submit the updated DSA and CDE plan approval letters to OPSC for review and verification of the originally approved grants.

### ATTACHMENT A

### **AUTHORITY**

### **Education Code Section 17072.35.**

A grant for new construction may be used for any and all costs necessary to adequately house new pupils in any approved project, and those costs may only include the cost of design, engineering, testing, inspection, plan checking, construction management, site acquisition and development, evaluation and response action costs relating to hazardous substances at a new or existing schoolsite, demolition, construction, acquisition and installation of portable classrooms, landscaping, necessary utility costs, utility connections and other fees, equipment including telecommunication equipment to increase school security, furnishings, and the upgrading of electrical systems or the wiring or cabling of classrooms in order to accommodate educational technology. A grant for new construction may also be used to acquire an existing government or privately owned building, or a privately financed school building, and for the necessary costs of converting the government or privately owned building for public school use. A grant for new construction may also be used for the costs of designs and materials that promote the efficient use of energy and water, the maximum use of natural lighting and indoor air quality, the use of recycled materials and materials that emit a minimum of toxic substances, the use of acoustics conducive to teaching and learning, and other characteristics of high performance schools.

### SFP Regulation Section 1859.2. Definitions

For the purpose of these regulations, the terms set forth below shall have the following meanings, subject to the provisions of the Act:

. . . .

"Approved Application(s)" means a district has submitted the application and all documents to the Office of Public School Construction that are required to be submitted with the application as identified in the General Information Section of Forms SAB 50-01; SAB 50-02; SAB 50-03; and SAB 50-04, as specified in Section 1859.2.

. . .

"Form SAB 50-04" means the *Application For Funding*, Form SAB 50-04 (Revised 05/20), which is incorporated by reference.

. .

"New Construction Grant" means the funding provided pursuant to Education Code Section 17072.10(a) and Sections 1859.71 and 1859.71.1.

### SFP Regulation Section 1859.21. SFP Application for Funding.

A School District seeking funding for a modernization or new construction project shall complete and file with the OPSC, the Form SAB 50-04.

January 24, 2024

**New Construction - Adjusted Grant Approval** 

APPLICANT DATA

Applicant: Jacoby Creek Elementary

50/62893-00-001

SAB Meeting:

**Application No:** 

PTN: County:

**School Name:** Jacoby Creek Elementary

District-wide Filing Basis:

62893 - 8 Humboldt

HISTORY	OF	PRO.	JECT	FUNDING	•
IIIOIONI	VI.	FINO	$J \perp C \mid I$	I CIADIIA	_

						State
	Fund	Proposition	Previously		Authorized	Apportionment
	Code		Authorized		This Action	This Action
State Share						
NC/Add. Grant	001-2324	GF	\$	\$	3,958,955.00 \$	3,958,955.00
<b>Applicant Share</b>						
<b>District Contribution</b>					452,510.22	
Financial Hardship	001-2324	GF			3,506,444.78	3,506,444.78
Total			\$ 0.00	\$	7,917,910.00 \$	7,465,399.78
Funding Source:	Gonoral Fund	lc 2022/2024		_		

General Funds 2023/2024

APPLICATION I	DATA	PROGRAM (	RANT DATA	
Type of Project:	Elementary School	Automatic Sprinkler System	\$	53,178.00
Pupils Assigned:	<b>K-6</b> : 177	Base Grant	\$	3,133,263.00
	<b>7-8</b> : 18	Fire Detection	\$	3,813.00
Number of Classrooms:	8	Project Assistance	\$	9,775.00
Addition to Existing Site:	No	Service Site Development	\$	758,926.00
Use of Grants 1859.77.3(a):	No	Total State Share (50%)		3,958,955.00
Use of Grants 1859.77.3(b):	Yes	Applicant Share (50%)		3,958,955.00
Master Plan Acres:	12.7	Total Project Cost	\$	7,917,910.00
Recommended Acres:	12 7			

6.6 **Existing Acres:** 

**Proposed Acres:** 0.0

### STIPULATED TERMS & NEXT STEPS

A valid Fund Release Authorization (Form SAB 50-05) must be signed by the designated District Representative and must be received by the Office of Public School Construction prior to 11:59 p.m. within 365 calendar days of SAB approval of the Apportionment for this project. The form may be submitted electronically via OPSC Online or via email to OPSCApplicationReviewTeam@dgs.ca.gov.

The Applicant shall ensure that it is in compliance with all applicable laws, regulations and certifications it made on the program forms.

The Applicant is required to submit a signed Grant Agreement for the project prior to or concurrent with a valid Fund Release Authorization (Form SAB 50-05). Failure to submit an executed Grant Agreement and valid Form SAB 50-05 prior to the deadline shall result in the Apportionment being rescinded without further board action.

The Applicant is responsible for ensuring that the project is compliant with Prevailing Wage Monitoring and/or Labor Compliance Program requirements at the time construction contracts are executed and/or construction commenced.

The Applicant qualifies for financial hardship pursuant to School Facility Program Regulation Section 1859.81(c)(5). The Applicant qualifies for financial hardship using other evidence of reasonable effort as approved by the Board on January 24, 2024.

### ATTACHMENT C

STATE OF CALIFORNIA

**SCHOOL DISTRICT APPEAL REQUEST** 

STATE ALLOCATION BOARD OFFICE OF PUBLIC SCHOOL CONSTRUCTION

SAB 189 (REV 10/09)	Page 2 of 2
SCHOOL DISTRICT	APPLICATION NUMBER
Jacoby Creek School District	50/62893-00-001
Jacoby Creek Elementary School	Humboldt
district representative Melanie Nannizzi	F-MAIL ADDRESS mnannizzi@jcsk8.org
Purpose of Request:	
for 5 of the classrooms in the new construction a change of scope request is necessary to bring the financial hardship assistance for this project and	riginally planned "stick built" permanent construction application apportioned in January 2024. The ne project within budget. The District received has no additional local funds available to make up classrooms as originally designed. Without approval
Basis of Request:  Law (Statute)	·
Regulation	
Other (specify) SAB Change of Scope Policy	
Description:	
Please see attached narrative request.	
SIGNATURE OF AUTHORIZED DISTRICT REPRESENTATIVE	DATE 9/17/24



1617 Old Arcata Road Bayside, CA 95524 (707) 822-4896 www.jcsk8.org Superintendent/Principal Melanie Nannizzi

### Request to Change the Scope of Application Number 50/62893-00-001

The Jacoby Creek School District respectfully requests that the State Allocation Board allow a change of scope to its new construction project, Office of Public School Construction (OPSC) Application Number 50/62893-00-001, to switch from permanent construction to portable construction for 5 of the 8 new classrooms approved.

### **Reason for Request**

The project was originally designed and approved by the Division of the State Architect in 2018. The full funding application was apportioned at the January 24, 2024, State Allocation Board meeting in the amount of \$7,917,910, including financial hardship assistance provided by the State Allocation Board as part of a prior appeal request. The District's available contribution for the project included in the funding amount was \$452,510 which was used to fund design costs. The District is grateful for the Board's approval of the financial hardship assistance under the appeal request as there are no additional local funds available to contribute to this project. Unfortunately, due to escalating construction costs in the six years between design, application submittal, and apportionment, the new estimated costs for the original design are well over a million dollars higher than the available funding. Even after value engineering to the maximum extent possible, there is no way to bring the original design under budget. The District has found a solution to acquire high quality portable buildings of approximately the same size as the original design that can be placed in the same locations on the campus. Using the portable buildings will enable the District to add the capacity necessary to meet the classroom needs for the project. This solution will require very few changes to the sitework and can be accomplished within the required program timelines. However, because of this change, new approvals from the California Department of Education as well as the Division of the State Architect will be required, necessitating a change in scope request for the original project.

### **Change of Scope Policy Considerations**

The change of scope request is consistent with the State Allocation Board Change of Scope policy as well as with past change of scope requests that the State Allocation Board has approved as outlined below:

- DSA and CDE Approvals will be obtained
  - The District understands that CDE and DSA approvals will be necessary and has started the process to obtain those approvals. The District is about to contract with the building manufacturer to obtain the construction drawings for the buildings so that the plans can be submitted to DSA in October. As soon as the drawings are obtained, the request will be submitted to CDE to update the plan approval.
- The amended plans will meet the 60 percent commensurate requirement.

#### ATTACHMENT C



1617 Old Arcata Road Bayside, CA 95524 (707) 822-4896 www.jcsk8.org Superintendent/Principal Melanie Nannizzi

- The 60% threshold for this project is \$4,750,746. To date, expected costs are as follows:
  - Contract for New Construction current phase = \$2,289,169
  - Building Cost Only for portable classrooms = \$2,338,800
  - Costs of site work and to install the portable classrooms = Not yet bid, estimated at \$2,760,000
- The original intent/purpose of the project is maintained.
  - The number of classrooms is the same.
  - The location of the classrooms is the same.
  - The purpose of the classrooms is the same (1 Transitional Kindergarten, 1 Science, 3 standard grades 1-8 classrooms).
- There is no issue with "line jumping".
  - The District received no advantage in the ability to submit the application by first designing permanent classrooms. Permanent classroom design typically takes longer than portable classroom design.
- Funding Amounts are not impacted.
  - As the same number of classrooms are being built, there is no change to the base grant amount.
  - The District acknowledges that OPSC will review the new DSA approved plans to ensure that no site development grants are impacted, though very few changes are expected as the buildings remain in the same footprints.

#### Conclusion

While the District certainly would have preferred to use the original stick-built design, the escalating costs of construction have made that impossible. Use of portable buildings will bring the project costs back within the previously apportioned state grant and matching financial hardship funding amounts. The District appreciates the Board's consideration and approval of this change so that the project may move forward.

### SCHOOL DISTRICT DATA

Application Number: 50/66464-00-022 School District: Capistrano Unified

County: <u>Orange</u> School Name: <u>Esencia K-8</u>

Financial Hardship: No

### **PURPOSE OF REPORT**

To recommend accounting revisions to close out a completed project.

### **DESCRIPTION**

A review of expenditures reported by the District has been made in accordance with School Facility Program (SFP) Regulation Section 1859.106 and the revisions indicated are necessary to close out this completed project.

The District incurred additional eligible expenditures per SFP Regulation Sections 1859.74 and 1859.106 and may receive additional Department of Toxic Substances Control (DTSC) funding in the amount of \$114.00. The District has concurred with these findings and is eligible for an additional apportionment of the State share in the amount of \$57.00.

### **Detail of Final Cost & Financing**

Budget Item	Currently Approved	Required Change	Revised Approval
2% of Appraised or Actual Value	\$677,200.00	\$0.00	\$677,200.00
Automatic Sprinkler System	264,732.00	0.00	264,732.00
Base Grant	15,275,121.00	0.00	15,275,121.00
DTSC Fees	693.00	57.00	750.00
Fire Detection	19,680.00	0.00	19,680.00
General Site	1,217,296.00	0.00	1,217,296.00
NC Site Acquisition Appraised/Actual	16,930.000.00	0.00	16,930,000.00
Off Site	12,565.00	0.00	12,565.00
Service Site Development	1,179,909.71	0.00	1,179,909.71
Utilities	34,677.48	0.00	34,677.48
Total State Apportionment	\$35,611,874.19	\$57.00	\$35,611,931.19

Financing	Currently Approved	Required Change	Revised Approval	
State (SFP)	\$35,611,874.19	\$57.00	\$35,611,931.19	
District Contribution	35,611,874.19	57.00	35,611,931.19	
Total Project Costs	\$71,223,748.38	\$114.00	\$71,223,862.38	

### **RECOMMENDATIONS**

- 1. Approve an increase of \$114.00 in the total project cost from \$71,223,748.38 to \$71,223,862,38.
- 2. Approve an increase of \$57.00 in the State Apportionment [Bonds/2016-Nov.; 051-500] from \$35,611,874.19 to \$35,611,931.19.
- 3. Approve an increase of \$57.00 in the District Contribution from \$35,611,874.19 to \$35,611,931.19.

### SCHOOL DISTRICT DATA

Application Number: 50/64725-05-002 School District: Long Beach Unified

County: <u>Los Angeles</u> School Name: <u>Browning High</u>

Financial Hardship: No

### **PURPOSE OF REPORT**

To recommend accounting revisions to close out a completed project.

### **DESCRIPTION**

A review of expenditures reported by the District has been made in accordance with School Facility Program (SFP) Regulation Section 1859.106 and the revisions indicated are necessary to close out this completed project.

The District incurred additional eligible expenditures per SFP Regulation Sections 1859.74 and 1859.106 and may receive additional hazardous waste and Department of Toxic Substances Control (DTSC) funding in the amount of \$151,964.50. The District was also over-funded for site acquisition costs in the amount of \$90,583.00 and site other in the amount of \$3,623.00. The District has concurred with these findings and is eligible for an additional apportionment of the State share in the amount of \$57,758.50.

### **Detail of Final Cost & Financing**

Budget Item	Currently Approved	Required Change	Revised Approval
2% of Appraised or Actual Value	\$ 90,583.00	\$ (3,623.00)	\$ 86,960.00
Automatic Sprinkler System	212,334.00	0.00	212,334.00
Base Grant	13,790,188.00	0.00	13,790,188.00
DTSC Fees	8,620.00	13,257.50	21,877.50
Fire Detection	27,982.00	0.00	27,982.00
General Site	794,305.00	0.00	794,305.00
Hazardous Waste Removal	628,930.07	138,707.00	767,637.07
Multi Level Construction	1,654,822.56	0.00	1,654,822.56
NC Site Acquisition Appraised/Actual	2,264,586.00	(90,583.00)	2,174,003.00
Off Site	257,114.33	0.00	257,114.33
Service Site Development	1,265,417.67	0.00	1,265,417.67
Utilities	2,490.46	0.00	2,490.46
Total State Apportionment	\$20,997,373.09	\$ 57,758.50	\$ 21,055,131.59

Financing	Currently Approved	Required Change	Revised Approval
State (SFP)	\$ 20,997,373.09	\$ 57,758.50	\$ 21,055,131.59
District Contribution	20,997,373.09	57,758.50	21,055,131.59
Total Project Costs	\$ 41,994,746.18	\$ 115,517.00	\$ 42,110,263.18

### **RECOMMENDATIONS**

- 1. Approve an increase of \$115,517.00 in the total project cost from \$41,994,746.18 to \$42,110,263.18.
- 2. Approve an increase of \$57,758.50 in the State Apportionment [Bonds/2016-Nov.; 051-500] from \$20,997,373.09 to \$21,055,131.59.
- 3. Approve an increase of \$57,758.50 in the District Contribution from \$20,997,373.09 to \$21,055,131.59.

### SCHOOL DISTRICT DATA

Application Number: 50/65243-00-011 School District: Madera Unified School Name: Matilda Torres High

Financial Hardship: No

### **PURPOSE OF REPORT**

To recommend accounting revisions to close out a completed project.

### **DESCRIPTION**

A review of expenditures reported by the District has been made in accordance with School Facility Program (SFP) Regulation Section 1859.106 and the revisions indicated are necessary to close out this completed project.

The District incurred additional eligible expenditures per SFP Regulation Sections 1859.74 and 1859.106 and may receive additional Department of Toxic Substances Control (DTSC) funding in the amount of \$44,565.00. The District was also over-funded for hazardous waste removal costs in the amount of \$121,021.00. The District has concurred with these findings and agrees to return the State funds in the amount of \$38,228.00.

### **Detail of Final Cost & Financing**

Budget Item	Currently Approved	Required Change	Revised Approval
2% of Appraised or Actual Value	\$87,692.94	-	\$87,692.94
Automatic Sprinkler System	431,514.00	-	431,514.00
Base Grant	27,989,118.00	-	27,989,118.00
DTSC Fees	4,638.00	\$22,282.50	26,920.50
Fire Detection	55,998.00	-	55,998.00
General Site	2,161,598.00	-	2,161,598.00
Hazardous Waste Removal	62,212.00	(60,510.50)	1,701.50
NC Site Acquisition Appraised/Actual	2,192,323.56	-	2,192,323.56
Off Site	1,201,509.00	-	1,201,509.00
Relocation Costs	71,467.00	-	71,467.00
Service Site Development	3,955,165.00	-	3,955,165.00
Utilities	133,435.00	-	133,435.00
<b>Total State Apportionment</b>	\$38,346,670.50	(\$38,228.00)	\$38,308,442.50

Financing	Currently Approved	Required Change	Revised Approval
State (SFP)	\$38,346,670.50	(\$38,228.00)	\$38,308,442.50
District Contribution	38,346,670.50	(38,228.00)	38,308,442.50
Total Project Costs	\$76,693,341.00	(\$76,456.00)	\$76,616,885.00

### **RECOMMENDATIONS**

- 1. Approve a decrease of \$76,456.00 in the total project cost from \$76,693,341.00 to \$76,616,885.00.
- 2. Approve a decrease of \$38,228.00 in the State Apportionment [Bonds/2016-Nov.; 051-500] from \$38,346,670.50 to \$38,308,442.50.
- 3. Approve a decrease of \$38,228.00 in the District Contribution from \$38,346,670.50 to \$38,308,442.50.
- 4. Require the District to return State funds in the amount of \$38,228.00.

### REPORT OF THE EXECUTIVE OFFICER State Allocation Board Meeting, December 3, 2024

# SCHOOL FACILITY PROGRAM SUBSTANTIAL PROGRESS TIME EXTENSIONS (Design/Site)

### **PURPOSE OF REPORT**

To present the District's request for a time extension to show substantial progress for the School Facility Program (SFP) projects attached.

### **DESCRIPTION**

The SFP regulations requires that a District which receives a design grant approval must demonstrate substantial progress has been made on the project within 18 months of receiving the fund release. Evidence of substantial progress can be demonstrated by showing any of the following:

- 1. Submittal of an approved New Construction or Modernization Adjusted Grant funding application.
- Submittal of a Districts certification that the final building plans for the project have been submitted to and accepted by the Division of the State Architect (DSA) for review and approval.
- 3. Submittal of an approved separate site funding application pursuant to Section 1859.81.1(a) or an approved environmental hardship funding application pursuant to Section 1859.75.1.
- 4. Submittal to the Office of Public School Construction (OPSC) of evidence satisfactory to the State Allocation Board (SAB) detailing the reason(s) that plans have not been completed and accepted by the DSA.

### **AUTHORITY**

Pursuant to Regulation Section 1859.105 (c)(4), sufficient evidence of substantial progress shall include other evidence satisfactory to the SAB detailing the reason(s) that plans have not been completed and accepted by the DSA. If the SAB determines that substantial progress has been made, the SAB shall condition its finding of substantial progress upon the District commitment to complete and submit an Approved Adjusted Grant application within 18 months from the date of the SAB's determination of substantial progress.

### **STAFF COMMENTS**

The Attachment represents the project applications in which the District received a design grant apportionment and a subsequent fund release. The District has submitted acceptable explanation of why a substantial progress extension is required. Staff recommends approval of the request for additional time to submit evidence that Substantial Progress has been met on the design grant.

### **RECOMMENDATIONS**

- 1. Approve the District's request for a determination of substantial progress with regard to the SFP applications, as indicated on the Attachment.
- 2. Failure to comply with either requirement as indicated on the Attachment will result in the project apportionments being reduced to costs incurred or rescinded.

### **ATTACHMENT**

Substantial Progress Time Extensions SCHOOL FACILITY PROGRAM State Allocation Board Meeting, December 3, 2024

	Project Numbers	School District / County / School Name	Summary of School District Narrative	Staff Recommendations
	50/61622-00-002	Williams Unified Colusa Williams Elementary	The projects received Design Grant apportionments on February 22, 2023.  Williams Unified School District is pursuing a	Require the District to submit acceptable plans to the DSA by September 3, 2025.
Design Grant	50/61622-00-003	Williams Unified Colusa Williams Junior/Senior High	bond in November, and the outcome will directly impact the scope of design for two projects, one at the elementary school and the other at the junior/senior high school. As the District does not currently qualify for financial hardship, the bond's success is critical. This is	Require the District to submit complete and approvable Adjusted Grant funding applications to OPSC by June 3, 2026.  If both conditions are not not by
			the only information the District has at this time.  Because of these circumstances, the District is requesting an 18-month extension to meet the substantial progress requirements.	If both conditions are not met by June 3, 2026, OPSC will proceed to rescind or reduce the projects to costs incurred.

### REPORT OF THE EXECUTIVE OFFICER State Allocation Board Meeting, December 3, 2024

## SCHOOL FACILITY PROGRAM SUBSTANTIAL PROGRESS REDUCTION TO COSTS INCURRED

### **PURPOSE OF REPORT**

To present School Facility Program (SFP) project apportionment to be reduced to eligible costs incurred.

### **DESCRIPTION**

The SFP projects listed on the Attachment are financial hardship and non-financial hardship districts that received a separate design or adjusted grant fund release. The Districts have either requested to have their projects reduced to costs incurred or have not met the substantial progress requirement and have indicated they will be unable to move forward with the SFP projects listed on the Attachment. The Districts have requested their apportionments be reduced to costs incurred to recognize eligible costs for the separate design phase or adjusted grant phase.

### <u>AUTHORITY</u>

Pursuant to Education Code Section 17076.10(b), sufficient evidence of substantial progress for the design, site and adjusted grant apportionments shall be due 18 months from the date any funds were released to the district. The SFP Regulation Section 1859.105 requires that when an apportionment is reduced to project costs incurred or rescinded, all State funds not used to finance eligible expenditures are to be returned to the State Allocation Board (SAB). The SFP Regulations also stipulate that interest earned on State funds, which is not used to finance eligible expenditures, is due to the SAB.

### **RECOMMENDATIONS**

- 1. Find that the Districts are unable to meet the substantial progress requirements or indicated that they will be unable to move forward with the projects listed on the Attachment.
- 2. Reduce the funded apportionments to costs incurred or recission for the projects listed on the Attachment.

### ATTACHMENT

### **SCHOOL FACILITY PROGRAM**

### SUBSTANTIAL PROGRESS REDUCTION TO COSTS INCURRED

State Allocation Board Meeting, December 3, 2024

### **Pupil Grant Adjustments**

### **Grant Adjustments**

Type of Grant	District County Application Number	Type of Original Pupils Assigned to Apportionment	Number of Original Pupils Assigned to Apportionment	Number of Pupils Returned to the District's Baseline	State/FH Contribution	District Contribution	Interest	Amount of Eligible Expenditures	Reduction in Apportionment
Design Grant	Burnt Ranch Elementary Trinity 58/71662-00-001	N/A	N/A	N/A	\$ 22,232.00	\$ 11,215.00	\$ 14.56	\$ 24,194.59	\$ 7,724.18
Adjusted Grant	Rowland Unified Los Angeles 59/73452-00-007	N/A	N/A	N/A	\$ 507,780.00	\$ 507,780.00	\$ 0.00	\$ 104,933.66	\$ 455,313.17
Adjusted Grant	Rowland Unified Los Angeles 59/73452-00-008	N/A	N/A	N/A	\$ 256,812.00	\$ 256,812.00	\$ 0.00	\$ 55,787.30	\$ 228,918.35

**Total of Reduction** in Apportionment:

\$ 691,955.70

Resolution: 2024-12-18

### State of California State Allocation Board

## CALIFORNIA PRESCHOOL, TRANSITIONAL KINDERGARTEN AND FULL-DAY KINDERGARTEN FACILITIES GRANT PROGRAM

This Resolution of the State Allocation Board (hereafter referred to as the "Board") is applicable to the appropriate sections of the Education Code and is described and filed in the office of the Executive Officer and will be made available to all interested parties as the Resolution pertains to the documents attached hereto. Said documents were acted upon by the Board at its meeting on December 3, 2024.

WHEREAS, the Board has determined to be approvable a number of projects for new construction or retrofit eligibility of California preschool, transitional kindergarten and/or kindergarten facilities for school districts, it is making apportionments and/or adjustments for the grant amounts for projects that meet the Board's criteria for the apportionment of grants pursuant to Education Code Section 17375.

### NOW THEREFORE, BE IT RESOLVED:

- 1. The Board anticipates that the school district(s) will pay certain capital expenditures in connection with some or all of the project(s) cost.
- 2. The Board, acting on behalf of the State, hereby declares that it is the State's official intent to use General Fund proceeds that are available for such purpose, consistent with the requirements of law that are in effect at the time the funds are available, to provide grants, in accordance with applicable laws and regulations.
- 3. This Resolution shall be continuously available for inspection by the general public during normal business hours at the office of the Board at 707 3<sup>rd</sup> Street, 4<sup>th</sup> Floor, West Sacramento, California, commencing within one week after the date of enactment of this Resolution.

I, the undersigned, duly authorized as the Executive Officer of the State Allocation Board, do hereby certify the foregoing to be true and correct, and that this Resolution was adopted at a meeting of said Board on December 3, 2024 at Sacramento, California.

Rebucca Lin

Rebecca Kirk Executive Officer

State Allocation Board

### SCHOOL DISTRICT DATA

**Application No:** 70/62679-00-001 **County:** Humboldt

School District: Arcata Elementary School Name: Arcata Elementary

### **PROJECT DATA**

Type of Project:	New Construction	Application Filing Basis:	Site Specific
Total Pupils Assigned:	25	Total Classrooms:	1
Preschool:	0	Preschool:	0
Transitional K:	25	Transitional K:	1
Kindergarten:	0	Kindergarten:	0
Financial Hardship Requested:	Yes	Recommended Acres:	
Preference Points:	40	Existing Acres:	

### **ADJUSTED GRANT DATA**

### PROJECT FINANCING

TK New Construction Fire Detection/Alarm Project Assistance	\$399,575.00 475.00 9,775.00	State Share This Project District Share	\$ 824,515.00
Site Development Conversion Grant State Grant Total	139,852.00 274,838.00 824,515.00	Cash Contribution Financial Hardship	54,852.60 219,985.40
District Share Total Project Cost	274,838.00 \$ 1,099,353.00	Total Project Cost	\$ 1,099,353.00

### **HISTORY OF PROJECT COST AND APPORTIONMENT**

	Fund Code	Previously Authorized	Authorized This Action	Apportionment This Action
State Share				
New Construction/Additional Grant	1027-2122	\$834,565.00	\$ (10,050.00)	\$ (10,050.00)
District Share				
Cash Contribution		54,852.60		
Financial Hardship	1027-2122	223,335.40	(3,350.00)	(3,350.00)
Total	_	\$ 1,112,753.00	\$ (13,400.00)	\$ (13,400.00)

### Funding Source: General Fund California Preschool, Transitional Kindergarten and Full-Day Kindergarten Facilities Grant Program

This project is being amended as a result of the removal of the previously authorized additional grant for automatic sprinkler system, which was not included in the approved plans and specifications.

The District shall ensure that it is in compliance with all applicable laws, regulations and certifications it made on the program forms.

This project is subject to the Grant Agreement submittal pursuant to Regulation Section 1860.17.

The District is responsible for ensuring that the project is compliant with Prevailing Wage Monitoring and/or Labor Compliance Program requirements at the time construction contracts are executed and/or construction commenced.

The District qualifies for financial hardship pursuant to Regulation Section 1860.14(a)(1). The District has demonstrated it is financially unable to provide all or a part of the matching funds and is levying the developer fees or equal alternative revenue source justified by law. The District's outstanding bonded indebtedness at the date of request (July 28, 2023) is at least 60 percent of its total bonding capacity.

Advance funds in the amount of \$159,830.00 were previously released to the District. The remaining funds in the amount of \$884,670.40 (\$1,099,353.00 less advance funds released and available district contribution) will be released by OPSC upon the receipt of a valid, signed Grant Agreement as specified in Regulation Section 1860.17 and a complete Fund Release Request (Form SAB 70-02)

Pursuant to Regulation Section 1860.19(b)(4), any savings, including interest, unexpended or unencumbered after one year from the completion of the project, as specified in Section 1860.18, must be returned to the State.

### SCHOOL DISTRICT DATA

**Application No:** 70/70227-00-001 **County:** Siskiyou

School District: Delphic Elementary School Name: Delphic Elementary

### **PROJECT DATA**

Type of Project:	New Construction	Application Filing Basis:	Site Specific
Total Pupils Assigned:	25	Total Classrooms:	1
Preschool:	0	Preschool:	0
Transitional K:	25	Transitional K:	1
Kindergarten:	0	Kindergarten:	0
Financial Hardship Requested:	Yes	<b>Recommended Acres:</b>	
Preference Points:	55	Existing Acres:	

### **ADJUSTED GRANT DATA**

### PROJECT FINANCING

TK New Construction Fire Detection/Alarm	\$ 399,575.00 475.00	State Share This Project	\$ 824,515.00
Project Assistance	9,775.00	District Share	
Site Development	139,852.00	Cash Contribution	6,124.00
Conversion Grant	274,838.00	Financial Hardship	268,714.00
State Grant Total	824,515.00	Total Project Cost	\$ 1,099,353.00
District Share	274,838.00	·	
Total Project Cost	\$ 1,099,353.00		

### HISTORY OF PROJECT COST AND APPORTIONMENT

	Fund Code	Previously Authorized	Authorized This Action	Apportionment This Action
State Share				
New Construction/Additional Grant	1027-2122	\$ 834,565.00	\$ (10,050.00)	\$ (10,050.00)
District Share				
Cash Contribution		6,124.00		
Financial Hardship	1027-2122	272,064.00	(3,350.00)	(3,350.00)
Total	_	\$ 1,112,753.00	\$ (13,400.00)	\$ (13,400.00)

### Funding Source: General Fund California Preschool, Transitional Kindergarten and Full-Day Kindergarten Facilities Grant Program

This project is being amended as a result of the removal of the previously authorized additional grant for automatic sprinkler system, which was not included in the approved plans and specifications.

The District shall ensure that it is in compliance with all applicable laws, regulations and certifications it made on the program forms.

This project is subject to the Grant Agreement submittal pursuant to Regulation Section 1860.17.

The District is responsible for ensuring that the project is compliant with Prevailing Wage Monitoring and/or Labor Compliance Program requirements at the time construction contracts are executed and/or construction commenced.

The District qualifies for financial hardship pursuant to Regulation Section 1860.14(a)(3). The District has demonstrated it is financially unable to provide all or a part of the matching funds and is levying the developer fees or equal alternative revenue source justified by law. The District's total bonding capacity (as of May 22, 2023) is \$5 million or less.

Advance funds in the amount of \$159,830.00 were previously released to the District. The remaining funds in the amount of \$933,399.00 (\$1,099,353.00 less advance funds released and available district contribution) will be released by OPSC upon the receipt of a valid, signed Grant Agreement as specified in Regulation Section 1860.17 and a complete Fund Release Request (Form SAB 70-02)

Pursuant to Regulation Section 1860.19(b)(4), any savings, including interest, unexpended or unencumbered after one year from the completion of the project, as specified in Section 1860.18, must be returned to the State.

### SCHOOL DISTRICT DATA

**Application No:** 70/70334-00-001 **County:** Siskiyou

School District: Happy Camp Union Elementary School Name: Happy Camp Elementary

### PROJECT DATA

Type of Project: New Construction		on <b>Application Filing Basis:</b> Site Spe		
Total Pupils Assigned:	25	Total Classrooms:	1	
Preschool:	0	Preschool:	0	
Transitional K:	25	Transitional K:	1	
Kindergarten <i>:</i>	0	Kindergarten:	0	
Financial Hardship Requested:	Yes	Recommended Acres:		
Preference Points:	48	Existing Acres:		

#### **ADJUSTED GRANT DATA**

### PROJECT FINANCING

TK New Construction Automatic Fire Detection/Alarm	\$399,575.00 475.00	State Share This Project	\$824,515.00
Project Assistance	9,775.00		
Site Development	139,852.00	<u>District Share</u>	
Conversion Grant	274,838.00	Cash Contribution	146,156.00
State Grant Total	824,515.00	Financial Hardship	128,682.00
District Share	274,838.00	Total Project Cost	\$1,099,353.00
Total Project Cost	\$1,099,353.00		

### HISTORY OF PROJECT COST AND APPORTIONMENT

	Fund Code	Previously Authorized	Authorized This Action	Apportionment This Action
State Share				
New Construction/Additional Grant	1027-2122	\$ 834,565.00	\$ (10,050.00)	\$ (10,050.00)
District Share				
Cash Contribution		146,156.00		
Financial Hardship	1027-2122	132,032.00	(3,350.00)	(3,350.00)
Total		\$ 1,112,753.00	\$ (13,400.00)	\$ (13,400.00)

### Funding Source: General Fund California Preschool, Transitional Kindergarten and Full-Day Kindergarten Facilities Grant Program

This project is being amended as a result of the removal of the previously authorized additional grant for Automatic Sprinkler System, which was not included in the approved plans and specifications.

The District shall ensure that it is in compliance with all applicable laws, regulations and certifications it made on the program forms.

This project is subject to the Grant Agreement submittal pursuant to Regulation Section 1860.17.

The District is responsible for ensuring that the project is compliant with Prevailing Wage Monitoring and/or Labor Compliance Program requirements at the time construction contracts are executed and/or construction commenced.

The District qualifies for financial hardship pursuant to Regulation Section 1860.14(a)(3). The District has demonstrated it is financially unable to provide all or a part of the matching funds and is levying the developer fees or equal alternative revenue source justified by law. The District's total bonding capacity (as of April 25, 2023) is \$5 million or less.

Advance funds in the amount of \$159,830.00 were previously released to the District. The remaining funds in the amount of \$793,367.00 (\$1,099,353.00 less district cash contribution and advance funds released) will be released by OPSC upon the receipt of a valid, signed Grant Agreement as specified in Regulation Section 1860.17 and a complete Fund Release Request (Form SAB 70-02).

With the exception of School Districts receiving Financial Hardship funding, a portion of the School District's required matching share will be equal to a 25 percent District share and a 50 percent District share for New Construction, pursuant to Regulation Sections 1860.11.

Pursuant to Regulation Section 1860.19(b)(4), any savings, including interest, unexpended or unencumbered after one year from the completion of the project, as specified in Section 1860.18, must be returned to the State.

### SCHOOL DISTRICT DATA

**Application No:** 70/70359-00-001 **County:** Siskiyou

School District: Hornbrook Elementary

School Name: Hornbrook Elementary

### **PROJECT DATA**

Type of Project:	New Construction	Application Filing Basis:	Site Specific
Total Pupils Assigned:	25	Total Classrooms:	1
Preschool:	0	Preschool:	0
Transitional K:	25	Transitional K:	1
Kindergarten:	0	Kindergarten:	0
Financial Hardship Requested:	No	Recommended Acres:	
Preference Points:	37	Existing Acres:	

### **ADJUSTED GRANT DATA**

### **PROJECT FINANCING**

TK New Construction	\$ 399,575.00	State Share	
Fire Detection/Alarm	475.00	This Project	\$ 824,515.00
Project Assistance	9,775.00		
Site Development	139,852.00	<u>District Share</u>	
Conversion Grant	274,838.00	Cash Contribution	274,838.00
State Grant Total	824,515.00	Financial Hardship	
District Share	274,838.00	Total Project Cost	\$ 1,099,353.00
Total Project Cost	\$ 1,099,353.00		

### HISTORY OF PROJECT COST AND APPORTIONMENT

	Fund Code	Previously Authorized	Authorized This Action	Apportionment This Action
State Share				
New Construction/Additional Grant	1027-2122	\$ 834,565.00	\$ (10,050.00)	\$ (10,050.00)
District Share				
Cash Contribution		278,188.00	(3,350.00)	
Financial Hardship				
Total		\$ 1,112,753.00	\$ (13,400.00)	\$ (10,050.00)

### Funding Source: General Fund California Preschool, Transitional Kindergarten and Full-Day Kindergarten Facilities Grant Program

This project is being amended as a result of the removal of the previously authorized additional grant for automatic sprinkler system, which was not included in the approved plans and specifications.

The District shall ensure that it is in compliance with all applicable laws, regulations and certifications it made on the program forms.

This project is subject to the Grant Agreement submittal pursuant to Regulation Section 1860.17.

The District is responsible for ensuring that the project is compliant with Prevailing Wage Monitoring and/or Labor Compliance Program requirements at the time construction contracts are executed and/or construction commenced.

Advance funds in the amount of \$159,830.00 were previously released to the District. The remaining funds in the amount of \$664,685.00 (\$1,099,353.00 less advance funds released and available district contribution) will be released by OPSC upon the receipt of a valid, signed Grant Agreement as specified in Regulation Section 1860.17 and a complete Fund Release Request (Form SAB 70-02)

Pursuant to Regulation Section 1860.19(b)(4), any savings, including interest, unexpended or unencumbered after one year from the completion of the project, as specified in Section 1860.18, must be returned to the State.

### **SCHOOL DISTRICT DATA**

**Application No:** 70/72462-00-003 **County:** Ventura

School District: Hueneme Elementary School Name: Ansgar Larsen Elementary

### PROJECT DATA

Type of Project: New Construction		Application Filing Basis:	Site Specific
Total Pupils Assigned:	100	Total Classrooms:	4
Preschool:	0	Preschool:	0
Transitional K:	100	Transitional K:	4
Kindergarten:	0	Kindergarten:	0
Financial Hardship Requested:	No	Recommended Acres:	
Preference Points:	22	Existing Acres:	

### **ADJUSTED GRANT DATA**

### **PROJECT FINANCING**

TK New Construction Automatic Fire Detection/Alarm	\$1,598,300.00 1,900.00 559,405.00	State Share This Project	\$3,239,408.00
Site Development Conversion Grant State Grant Total	1,079,803.00 3,239,408.00	District Share Cash Contribution	1,079,803.00
District Share  Total Project Cost	1,079,803.00 \$4,319,211.00	Financial Hardship  Total Project Cost	\$4,319,211.00

### HISTORY OF PROJECT COST AND APPORTIONMENT

	Fund Code	Previously Authorized	Authorized This Action	Apportionment This Action
State Share				
New Construction/Additional Grant	1027-2122	\$ 3,826,209.00	\$ (586,801.00)	\$ (586,801.00)
District Share				
Cash Contribution		1,639,803.00	(560,000.00)	
Financial Hardship				
Total	· -	\$ 5,466,012.00	<b>\$ (</b> 1,146,801.00)	\$ (586,801.00)

### Funding Source: General Fund California Preschool, Transitional Kindergarten and Full-Day Kindergarten Facilities Grant Program

This project is being amended as a result of the removal of 1) one previously authorized Full-Day Kindergarten classroom at the District's request. This classroom was not included in the District's approved plans and specifications; and 2) the previously authorized additional grant for Automatic Sprinkler System, which was not included in the approved plans and specifications.

The District shall ensure that it is in compliance with all applicable laws, regulations and certifications it made on the program forms.

This project is subject to the Grant Agreement submittal pursuant to Regulation Section 1860.17.

The District is responsible for ensuring that the project is compliant with Prevailing Wage Monitoring and/or Labor Compliance Program requirements at the time construction contracts are executed and/or construction commenced.

Advance funds in the amount of \$799,150.00 were previously released to the District. The remaining funds in the amount of \$2,440,258.00 (\$4,319,211.00 less district cash contribution and advance funds released) will be released by OPSC upon the receipt of a valid, signed Grant Agreement as specified in Regulation Section 1860.17 and a complete Fund Release Request (Form SAB 70-02).

With the exception of School Districts receiving Financial Hardship funding, a portion of the School District's required matching share will be equal to a 25 percent District share and a 50 percent District share for New Construction, pursuant to Regulation Sections 1860.11.

Pursuant to Regulation Section 1860.19(b)(4), any savings, including interest, unexpended or unencumbered after one year from the completion of the project, as specified in Section 1860.18, must be returned to the State.

### SCHOOL DISTRICT DATA

**Application No:** 70/70417-00-001 **County:** Siskiyou

School District: Montague Elementary

School Name: Montague Elementary

### PROJECT DATA

Type of Project:	New Construction	Application Filing Basis:	Site Specific	
Total Pupils Assigned:	50	Total Classrooms:	2	
Preschool:	0	Preschool:	0	
Transitional K:	25	Transitional K:	1	
Kindergarten:	25	Kindergarten:	1	
Financial Hardship Requested:	Yes	Recommended Acres:		
Preference Points:	44	Existing Acres:		

### **ADJUSTED GRANT DATA**

### PROJECT FINANCING

TK New Construction	\$399,575.00	State Share	
FDK New Construction	399,575.00	This Project	\$1,364,415.00
Automatic Fire Detection/Alarm	950.00		
Project Assistance	9,775.00	<u>District Share</u>	
Site Development	279,703.00	Cash Contribution	416.25
Conversion Grant	274,837.00	Financial Hardship	814,323.75
State Grant Total	1,364,415.00	Total Project Cost	\$2,179,155.00
District Share	814,740.00		
Total Project Cost	\$2,179,155.00		

### **HISTORY OF PROJECT COST AND APPORTIONMENT**

	Fund Code	Previously Authorized	Authorized This Action	Apportionment This Action
State Share				
New Construction/Additional Grant	1027-2122	\$ 1,381,166.00	\$ (16,751.00)	\$ (16,751.00)
<b>District Share</b>				
Cash Contribution		416.25		
Financial Hardship	1027-2122	824,372.75	(10,049.00)	(10,049.00)
Total		\$ 2,205,955.00	\$ (26,800.00)	\$ (26,800.00)

### Funding Source: General Fund California Preschool, Transitional Kindergarten and Full-Day Kindergarten Facilities Grant Program

This project is being amended as a result of the removal of the previously authorized additional grant for Automatic Sprinkler System, which was not included in the approved plans and specifications.

The District shall ensure that it is in compliance with all applicable laws, regulations and certifications it made on the program forms.

This project is subject to the Grant Agreement submittal pursuant to Regulation Section 1860.17.

The District is responsible for ensuring that the project is compliant with Prevailing Wage Monitoring and/or Labor Compliance Program requirements at the time construction contracts are executed and/or construction commenced.

The District qualifies for financial hardship pursuant to Regulation Section 1860.14(a)(3). The District has demonstrated it is financially unable to provide all or a part of the matching funds and is levying the developer fees or equal alternative revenue source justified by law. The District's total bonding capacity (as of *April 20*, 2023) is \$5 million or less.

Advance funds in the amount of \$319,660.00 were previously released to the District. The remaining funds in the amount of \$1,859,078.75 (\$2,179,155.00 less district cash contribution and advance funds released) will be released by OPSC upon the receipt of a valid, signed Grant Agreement as specified in Regulation Section 1860.17 and a complete Fund Release Reguest (Form SAB 70-02).

With the exception of School Districts receiving Financial Hardship funding, a portion of the School District's required matching share will be equal to a 25 percent District share and a 50 percent District share for New Construction OR a 25 percent District share and a 40 percent District share for Retrofit, pursuant to Regulation Sections 1860.11 and 1860.13.

Pursuant to Regulation Section 1860.19(b)(4), any savings, including interest, unexpended or unencumbered after one year from the completion of the project, as specified in Section 1860.18, must be returned to the State.

### SCHOOL DISTRICT DATA

**Application No:** 70/70490-00-001 **County:** Siskiyou

School District: Willow Creek Elementary

School Name: Willow Creek Elementary

### **PROJECT DATA**

Type of Project:	New Construction	truction Application Filing Basis:	
Total Pupils Assigned:	25	Total Classrooms:	1
Preschool:	0	Preschool:	0
Transitional K:	25	Transitional K:	1
Kindergarten:	0	Kindergarten:	0
Financial Hardship Requested:	Yes	Recommended Acres:	
Preference Points:	64	Existing Acres:	

#### **ADJUSTED GRANT DATA**

### PROJECT FINANCING

TK New Construction Fire Detection/Alarm System	\$399,575.00 475.00	State Share This Project	\$824,515.00
Site Development	139,852.00	<b></b>	
Project Assistance	9,775.00	District Share	
Conversion Grant	274,838.00	Cash Contribution	25,988.00
State Grant Total	824,515.00	Financial Hardship	248,850.00
District Share	274,838.00	Total Project Cost	\$1,099,353.00
Total Project Cost	\$ 1,099,353.00		

### HISTORY OF PROJECT COST AND APPORTIONMENT

	Fund Code	Previously Authorized	Authorized This Action	Apportionment This Action
State Share				
New Construction/Additional Grant	1027-2122	\$ 834,565.00	\$(10,050.00)	\$(10,050.00)
District Share				
Cash Contribution		25,988.00		
Financial Hardship	1027-2122	252,200.00	(3,350.00)	(3,350.00)
Total	-	\$ 1,112,753.00	\$ (13,400.00)	\$(13,400.00)

### Funding Source: General Fund California Preschool, Transitional Kindergarten and Full-Day Kindergarten Facilities Grant Program

This project is being amended as a result of the removal of the previously authorized additional grant for automatic sprinkler system, which was not included in the approved plans and specifications.

The District shall ensure that it is in compliance with all applicable laws, regulations and certifications it made on the program forms.

This project is subject to the Grant Agreement submittal pursuant to Regulation Section 1860.17.

The District is responsible for ensuring that the project is compliant with Prevailing Wage Monitoring and/or Labor Compliance Program requirements at the time construction contracts are executed and/or construction commenced.

The District qualifies for financial hardship pursuant to Regulation Section 1860.14(a)(3). The District has demonstrated it is financially unable to provide all or a part of the matching funds and is levying the developer fees or equal alternative revenue source justified by law. The District's total bonding capacity (as of August 2, 2023) is \$5 million or less.

Advance funds in the amount of \$159,830.00 were previously released to the District. The remaining funds in the amount of \$913,535.00 (\$1,099,353.00 less advance funds released and available district contribution) will be released by OPSC upon the receipt of a valid, signed Grant Agreement as specified in Regulation Section 1860.17 and a complete Fund Release Request (Form SAB 70-02)

Pursuant to Regulation Section 1860.19(b)(4), any savings, including interest, unexpended or unencumbered after one year from the completion of the project, as specified in Section 1860.18, must be returned to the State.

### REPORT OF THE EXECUTIVE OFFICER State Allocation Board Meeting, December 3, 2024

## CALIFORNIA PRESCHOOL, TRANSITIONAL KINDERGARTEN AND FULL-DAY KINDERGARTEN FACILITIES GRANT PROGRAM REQUEST FOR EXTENSION TO FUND RELEASE DEADLINE

### **PURPOSE OF REPORT**

To present Ducor Union Elementary School District's (District) request for a second extension to the deadline to submit the *Fund Release Authorization* (Form SAB 70-02) for its California Preschool, Transitional Kindergarten and Full-Day Kindergarten Facilities Grant Program (Program) funding application.

### **DESCRIPTION**

School Districts participating in the Program must submit a complete Form SAB 70-02 within 18 months of receiving an apportionment pursuant to Program Regulation Section 1860.16(f). In addition to the complete Form, applicants must also enter into a binding contract for at least 90 percent of the building construction activities of the project. On September 25, 2024, the Board approved an extension of five months for the District's new construction project of one transitional kindergarten classroom, application number 70/71894-00-002. This item requests an additional extension to February 1, 2025, which results in a total extension of nine months to the original deadline.

### <u>AUTHORITY</u>

Regulation Section 1860.16(f) states:

For an Apportionment received pursuant to Section 1860.7(b) and 1860.7(d), where submittal of the necessary CDE plan approval and/or DSA-approved plans and specifications were not required at the time the Board granted an Apportionment, the School District has up to 18 months to submit the required approvals and a complete *Fund Release Request* (Form SAB 70-02) from the date of the first Apportionment. The School District may submit in writing other evidence satisfactory to the Board of circumstances beyond the control of the School District that precludes the School District from submitting the required CDE plan approval, DSA-approved plans and specifications, and a complete Form SAB 70-02 within 18 months from the date of the first Apportionment. If the required submittals or other evidence in writing are not received within 18 months of the first Apportionment, the Apportionment shall be rescinded and the Full-Day Kindergarten Facilities Grant will return to the Program for reallocation without further Board action.

(1) School Districts submitting other evidence shall have up to three years from the date of the first Apportionment to submit the required approvals and a complete *Fund Release Authorization* (Form SAB 70-02). This shall not extend the deadline in Section 1860.18.

### **BACKGROUND**

The Program provides funding to construct new school facilities and retrofit existing school facilities for the purpose of expanding existing programs or providing new programs for preschool, transitional kindergarten, and full-day kindergarten pupils. On September 27, 2023, the Board approved Staff's policy recommendations to modify funding deadlines and requirements for projects apportioned during the third and fourth funding rounds of the Program, as well as conforming regulatory amendments for future applications. The approval included an amendment to Program Regulation Section 1860.16(f) that allows the School District to submit "in writing other evidence satisfactory to the Board of circumstances beyond the control of the School District that precludes the School District from submitting the required CDE plan approval, DSA-approved plans and specifications, and a complete Form SAB 70-02 within 18 months from the date of the first Apportionment." These regulatory amendments were approved by the Office of Administrative Law on October 1, 2024.

### **STAFF ANALYSIS/COMMENTS**

On September 25, 2024, the Board approved the District's request for an extension to October 31, 2024 (Attachment A). However, due to circumstances beyond the District's control, it has submitted a second extension request on October 15, 2024, to request additional time to meet the fund release requirements. The project consists of one transitional kindergarten classroom and is delayed due to ongoing challenges obtaining a construction bid within budget. The District has value engineered the project to the maximum extent possible, however current construction costs far exceed available District funds. The lack of sufficient funds is the only remaining obstacle preventing the District from awarding a contract for this project. The District obtained the necessary plan approvals from the Division of the State Architect and California Department of Education. Since the approval of the previous extension request, the District placed a General Obligation Bond on the local November 5, 2024 election ballot for \$4.7 million. If successful, these funds would permit the District to move forward on the project with the assurance of being able to cover the District share and submit a complete Form SAB 70-02 by February 1, 2025.

The District's initial apportionment was on November 28, 2022 with an original deadline to submit a complete Form SAB 70-02 by May 28, 2024. If the extension request is approved, the new deadline to submit a complete Form SAB 70-02 will be February 1, 2025.

Staff has reviewed the District's request, which is included as Attachment B, and determined that it provides satisfactory evidence to justify the requested extension. Staff supports the District's request for a second extension to submit the Form SAB 70-02 by February 1, 2025. However, the approval of this extension does not extend the three-year deadline to complete the project and submit a complete Expenditure Report (Form SAB 70-03) with final expenditures by November 28, 2025.

### **RECOMMENDATION**

Approve the District's request for an extension to February 1, 2025. Require that the District submit a complete Form SAB 70-02 for application number 70/71894-00-002 by February 1, 2025, or the apportionment will be rescinded without further Board action.

### ATTACHMENT A

REPORT OF THE EXECUTIVE OFFICER
State Allocation Board Meeting, September 25, 2024

# CALIFORNIA PRESCHOOL, TRANSITIONAL KINDERGARTEN AND FULL-DAY KINDERGARTEN FACILITIES GRANT PROGRAM REQUEST FOR EXTENSION TO FUND RELEASE DEADLINE

### **PURPOSE OF REPORT**

To present Ducor Union Elementary School District's (District) request for an extension to the deadline to submit the *Fund Release Authorization* (Form SAB 70-02) for its California Preschool, Transitional Kindergarten and Full-Day Kindergarten Facilities Grant Program (Program) funding application.

### **DESCRIPTION**

School Districts participating in the Program must submit a complete Form SAB 70-02 within 18 months of receiving an apportionment, pursuant to the Board's policy adopted on September 27, 2023, as amendments to Program Regulation Section 1860.16(f). In addition to the completed Form, applicants must also submit the required approvals from the California Department of Education (CDE) and Division of the State Architect (DSA) and comply with all other requirements listed on the Form instructions and certifications, including but not limited to, entering into a binding contract for at least 90 percent of the building construction activities of the project. This item requests an extension of five months to this deadline for the District's new construction project, application number 70/71894-00-002.

### **AUTHORITY**

As approved on September 27, 2023, Section 1860.16(f) of the Program Regulations read as follows:

For an Apportionment received pursuant to Section 1860.7(b) and 1860.7(d), where submittal of the necessary CDE plan approval and/or DSA-approved plans and specifications were not required at the time the Board granted an Apportionment, the School District has up to 18 months to submit the required approvals and a complete *Fund Release Request* (Form SAB 70-02) from the date of the first Apportionment. The School District may submit in writing other evidence satisfactory to the Board of circumstances beyond the control of the School District that precludes the School District from submitting the required CDE plan approval, DSA-approved plans and specifications, and a complete Form SAB 70-02 within 18 months from the date of the first Apportionment. If the required submittals or other evidence in writing are not received within 18 months of the first Apportionment, the Apportionment shall be rescinded and the Full-Day Kindergarten Facilities Grant will return to the Program for reallocation without further Board action.

(1) School Districts submitting other evidence shall have up to three years from the date of the first Apportionment to submit the required approvals and a complete *Fund Release Authorization* (Form SAB 70-02). This shall not extend the deadline in Section 1860.18.

#### **BACKGROUND**

The Program provides funding to construct new school facilities and retrofit existing school facilities for the purpose of expanding existing programs or providing new programs for preschool, transitional kindergarten, and full-day kindergarten pupils. On September 27, 2023, the Board approved Staff's policy recommendations to modify funding deadlines and requirements for projects apportioned during the third and fourth funding rounds of the Program, as well as conforming regulatory amendments for future applications. The approval included an amendment to Program Regulation Section 1860.18 (f) that allows the School District to submit "in writing other evidence satisfactory to the Board of circumstances beyond the control of the School District that precludes the School District from submitting the required CDE plan approval, DSA-approved plans and specifications, and a complete Form SAB 70-02 within 18 months from the date of the first Apportionment." These regulatory amendments are currently proceeding through the regulatory process.

#### **STAFF ANALYSIS/COMMENTS**

The project will consist of one transitional kindergarten classroom. On May 28, 2024, OPSC received the District's request for an extension to submit a complete Form SAB 70-02 due to circumstances beyond its control. The project has been delayed due to challenges obtaining a construction bid within budget. The District has already obtained final plan approvals from the Division of the State Architect and California Department of Education. The District plans to rebid the project and submit a complete Form SAB 70-02 by October 31, 2024.

The District's initial apportionment was on November 28, 2022 with a current deadline to submit a complete Form SAB 70-02 by October 31, 2024. If the extension request is approved, the new deadline to submit a complete Form SAB 70-02 will be October 31, 2024.

Staff has reviewed the District's request, which is included as an Attachment, and determined that it provides satisfactory evidence to justify the requested extension. Staff supports the District's request for a five-month extension to submit the Form SAB 70-02. However, the approval of this extension does not extend the three-year deadline to complete the project and submit a complete Expenditure Report (Form SAB 70-03) with final expenditures by November 28, 2025.

#### **RECOMMENDATION**

Approve the District's request for an extension to October 31, 2024. Require that the District submit the Form SAB 70-02 for application number 70/71894-00-002 by October 31, 2024, or the apportionment will be rescinded without further Board action.

# **Ducor Union Elementary School District**

23761 Ave 56-PO Box 249 Ducor, CA 93218 559-534-2261

May 29, 2024

OPSC Application Review Team 707 Third Street West Sacramento, CA 95605

RE: Program Fund Release Authorization

Subject:

**Ducor Union Elementary School District California Preschool** Transitional Kindergarten and Full Day Kindergarten Facilities Grant Project Number 70/71894-00-002 Request for Additional

time on Fund Release Requirements

Dear Friends at OPSC,

The Ducor Union Elementary School District is requesting an extension until October 31, 2024, to submit final release documents for the CPTKFDKFGP Project. The project was approved and received an Advanced Design Apportionment at the November 28, 2022, State Allocation Board Meeting. The District's fund release deadline is May 28, 2024.

The District is a Small Rural School District with one site and qualifies as a Financial Hardship District. Despite funding challenges and the lack of sufficient funding to complete this small school project due to isolation, the District has remained diligent in attempting to move forward. However, the current funding model does not provide sufficient funding to cover the projected costs. DUESD does not possess the liquid fluidity to backfill the nearly \$300,000.00 deficit. The district was identified as budgetarily qualified in the 2023-24 school year and is currently working to extract itself from this quagmire. The building is definitely needed, and the district would like more time to develop the options.

The District faces many challenges to meet the budget allocation, and sadly despite our best efforts to attract potential bidders, only one company responded, and this bid exceeded the allocation. We are currently in the process of searching for additional funding to complete the project, but this additional funding will need to be secured in the open market. We do have an architectural company under contract, and we just recently received approval for these plans. The date of the DSA counter approval and site, foundation, and utilities was May 10, 2024. The district went out to bid on May 14, 2024 and received one response that exceeded the allocation.

The District respectfully requests an extension for the above-referenced project. The Project has achieved both DSA and CDE approvals. The Project was bid on May 14, 2024. The District is requesting a time extension until October 31, 2024, to submit the

70-02. The time extension will allow the District time to either re-bid the Project, value engineer the Project or pursue other means or mechanisms to bring the Project within budget.

If you have any questions or if I can be of further service, please contact me directly at 559-786-9140. I do appreciate your time and consideration.

Sincerely yours,

Robert M. Hudson Ed.D.

Interim Superintendent

# **Ducor Union Elementary School District**

23761 Ave 56-PO Box 249 Ducor, CA 93218 559-534-2261

October 15, 2024

OPSC Application Review Team 707 Third Street West Sacramento, CA 95605

RE: Program Fund Release Authorization

Subject:

Ducor Union Elementary School District California Preschool Transitional Kindergarten and Full Day Kindergarten Facilities Grant Project Number 70/71894-00-002 Request for Additional

time on Fund Release Requirements

Dear Friends at OPSC,

The Ducor Union Elementary School District is requesting an extension until February 1, 2025, to submit final release documents for the CPTKFDKFGP Project. The project was approved and received an Advanced Design Apportionment at the November 28, 2022, State Allocation Board Meeting. The District's fund release deadline is May 28, 2024.

The District is a Small Rural School District with one site and qualifies as a Financial Hardship District. Despite funding challenges and the lack of sufficient funding to complete this small school project due to isolation, the District has remained diligent in attempting to move forward. However, the current funding model does not provide sufficient funding to cover the projected costs. DUESD does not possess sufficient liquid fluidity to backfill the \$300,000.00 deficit. The district was identified as budgetarily qualified in the 2023-24 school year and is currently working to extract itself from this quagmire.

Since our last extension request, the District has placed a General Obligation Bond on November 5, 2024, election for 4.7 million dollars. If successful that would permit the district to move forward on the project with the assurance of being able to cover the additional cost and conditions required in the building project. Unfortunately, our previous extension expires on October 31, 2024, five days before the General Election. An extension to February 1, 2025, would allow us sufficient time to realign our financing and revive the project.

The District respectfully requests an extension for the above-referenced project. The Project has achieved both DSA and CDE approvals. The Project was bid on May 14, 2024. The District is requesting a time extension until February 1, 2025, to submit the 70-02. The time extension will allow the District time to either re-bid the Project, value

engineering the Project or pursue other means or mechanisms to bring the Project within budget.

If you have any questions or if I can be of further service, please contact me directly at 559-786-9140. I do appreciate your time and consideration.

Sincerely yours,

Robert M. Hudson Ed.D. Interim Superintendent

# REPORT OF THE EXECUTIVE OFFICER State Allocation Board Meeting, December 3, 2024

# UNUSED SITES PROGRAM ASSESSMENTS, ADDITIONS, WAIVERS, REDUCTION OF FEES AND DELETIONS

#### **PURPOSE OF REPORT**

To request the State Allocation Board (Board) approve the following reports:

- Unused School Site Payments (Attachment B)
- Waivers of Assessment of Fees for Unused School Sites (Attachment C)
- Reduction of Fees for Unused School Sites (Attachment D)
- Added Unused School Sites (Attachment E)
- Deleted Unused School Sites (Attachment F)

#### **DESCRIPTION**

Current statute requires all school districts to report their unused sites to the Board on an annual basis. Using the information provided, the school districts are assessed a fee for each unused site equal to one percent of the value of the site. A school district may request a waiver or a reduction of the fee for any site, provided that the school district meets certain criteria for the use of the site. School districts are also required to report any newly acquired site or sites that are no longer being used for school purposes. A site may be deleted from the Unused Sites Program when a school district sells a site, begins construction on a site or reopens a site for school purposes.

This item is requesting the Board approve the nonuse payments, waivers, reduction of fees, additions and deletions for unused school sites as shown on the attachments.

#### **AUTHORITY**

Please see Attachment A.

#### **BACKGROUND**

As required by law, all school districts are required to report any unused school sites to the Board annually. The school districts self-certify requests for waivers and reduction of fees based on certain criteria outlined in Education Code Section 17219. In addition, school districts are required to report any newly acquired or closed school sites. An unused school site may be deleted if a school district has sold, constructed a new school or reopened a previously closed school site.

Funds collected by the State Controller's Office are transferred to the State School Site Utilization Fund.

#### **STAFF ANALYSIS/STATEMENTS**

#### <u>Unused School Site Payments</u>

The school districts on Attachment B are being assessed unused school site fees based on the self-certified reports submitted to the Office of Public School Construction. This information will authorize the State Controller's Office to withhold an amount equal to the school districts' total assessed fee, in four equal installments, during the months of February through May as prescribed in law. A total of \$8,795,244 will be withheld for the Fiscal Year 2023/2024.

#### Waivers of Assessment of Fees for Unused School Sites

Attachment C lists school districts that have submitted self-certified documents requesting a waiver of the unused school site assessment due to the State. The school districts must meet any one of the following conditions to be eligible for a waiver:

- a) The school district has resolved to use the site for the purpose for which it was intended within a specified period of time (will be used within 1, 2 or 3 years);
- b) The site has a value less than the exemption amount of \$60,539 for the current Fiscal Year (below minimum);
- c) The school district has advertised the school site for sale and received no bids that, in the judgment of the Board, reflect the fair market value of the property (Attempted to sell);
- d) The site was used for at least one-half of the year for purposes as specified in law (community use, child care program);
- e) The site was leased for at least one-half of the year to a tenant that is paying possessory taxes on the site (leased to tenant); or,
- f) Nonuse payments would cause the school district to receive less than \$120 per pupil in average daily attendance in the school district during the preceding school year (Basic Aid).

#### Reduction of Fees for Unused School Sites

The school district listed on Attachment D is requesting a reduction of unused school site fees for either of the following reasons as self-certified by the school district:

- a) The payment of bond debt service costs that are directly related to the actual construction of school facilities; or,
- b) A modification of the adjusted value of the site.

If the debt service amount is less than the unused school site fee assessment, the specific percentage of reduction will be reflected on Attachment D.

#### Added Unused School Sites

The school districts on Attachment E have reported newly acquired school sites or closed school sites, as required by law. Newly acquired school sites will not be subject to an unused school site fee for a period of five years from the date of acquisition for elementary school districts with any grade combination of Kindergarten (K) through eight and for all unified school districts with sites designated for K through six. Any high school districts or unified school districts with sites designated for grades seven through twelve will not be assessed an unused school site fee for a period of seven years. Any unused school site that has previously been utilized as a school but is no longer in use for school purposes, will not be subject to an unused school site fee for a period of five years.

#### <u>Deleted Unused School Sites</u>

Attachment F lists the unused school sites that have been sold, have begun or completed construction, opened or reopened for school purposes, based on self-certification by the school districts. These school sites will no longer be assessed an unused school site fee.

#### **RECOMMENDATIONS**

- 1. Authorize the State Controller's Office to withhold each school district's nonuse payments as listed on Attachment B.
- 2. Approve the waivers as shown on Attachment C.
- 3. Approve the nonuse payment reductions as shown on Attachment D.
- 4. Approve the added unused school sites as shown on Attachment E.
- 5. Approve the deletion of unused school sites as shown on Attachment F.

Education Code (EC) Section 17219. (a) Whenever a school district acquires or has acquired a site for school purposes, as determined by the State Allocation Board, and does not use the site within (1) five years of the date of acquisition for the kindergarten, if any, and any of grades 1 to 8, inclusive, maintained by an elementary school district or a unified school district, or, (2) seven years of the date of acquisition for any of grades 7 to 12, inclusive, maintained by a high school district or a unified school district, or if a school district has a site at any grade level that has previously been used but has not been used for school purposes within the preceding five years, the school district shall be subject to nonuse payments, unless the State Allocation Board, from time to time, makes a determination that the school district will utilize the property for the purpose for which it was intended within a reasonable period of time, in a specific amount for each additional year in which the site is retained and not used by the district beyond the foregoing specified periods, except the first additional year shall be deemed to end not earlier than April 30, 1973.

- (b) Payment shall not be required under this section as to any site having a value of twenty thousand dollars (\$20,000) or less. Commencing on January 1, 1988, and annually thereafter, the State Allocation Board shall increase this exemption figure by the amount of the current fiscal year inflation adjustment specified in Section 42238.1, if any.
- (c) The payments required shall be computed by the Executive Officer of the State Allocation Board and certified to the Controller, and payments shall be equal to one one-hundredth (1/100) of the original purchase price of the site modified by either a factor reflecting the change in assessed value of all lands in the state from the date of purchase of the site to the current date or any other factor that in the determination of the State Allocation Board is applicable to the site under consideration.
- (d) Whenever the State Allocation Board has determined that a school district in good faith has, within the preceding year, advertised the schoolsite for sale to the highest bidder pursuant to the provisions of Article 4 (commencing with Section 17455) of Chapter 4 of Part 10.5 and has received no bids that in the judgment of the State Allocation Board reflect the fair market value of the property, the Executive Officer of the State Allocation Board shall not compute any nonuse payments for the site for a period of one year beyond the date of the determination.
- (e) Nonuse payments shall not be required for any year with respect to a schoolsite that for one-half or more of the number of days of that year has been utilized for any of the following purposes:
- (1) By the school district, or by any other governmental entity pursuant to agreement with the school district, for school purposes, for use as a civic center, or for community playground, playing field, or other outdoor recreational purposes, "civic center," for this purpose, means a site used for one or more of the purposes described in Section 40041.
- (2) By the State Allocation Board, pursuant to agreement with the school district, for the storage of emergency portable classrooms.
- (3) By the school district, or by any other public or private entity pursuant to agreement with the school district, for the operation of a child care program.
- (f) Nonuse payments shall not be required for any year with respect to a schoolsite that was leased at least one-half of the days in that year in a manner that subjected the

site to property taxes equal to the taxes that would have been paid if the site had been sold.

**EC Section 17221**. The amount of any nonuse payments required of any school district under Section 17219 shall be reduced, without regard to fiscal year, by the amount of the proceeds, resulting from the lease of district property that is subject to that section, that are expended by the district the payment of bond debt service costs that are directly related to the actual construction of school facilities.

**EC Section 17222**. The Controller shall, during the next fiscal year following that in which the Executive Officer of the State Allocation Board certifies to him or her the amount of payment, deduct the total amount of the payment of each district in equal amounts from each of the February, March, April and May installments of the apportionments made to the district from the State School Fund under Sections 46304, 46305, and 41050, Sections 41330 to 41343, inclusive, and Sections 41600 to 41972, inclusive, whichever are in effect. However, in no event shall the deductions exceed an amount which would result in a district's receiving, in any school year, from the State School Fund, less than one hundred twenty dollars (\$120) per pupil in average daily attendance in the district during the preceding school year. On order of the Controller, the amount so deducted shall be transferred to the State School Site Utilization Fund which is hereby created.

**EC Section 17223**. (a) Whenever a school district has either begun to use an unused site or has sold that site within two years of the date the Controller, pursuant to Section 17222, has deducted a certified nonuse payment from the district's State School Fund apportionment, the State Allocation Board shall certify that fact to the Controller. The Controller shall then cease to withhold any additional payments and shall return to the district from the State School Site Utilization Fund the payments, without interest, which had been withheld for the particular site during the prior fiscal year and the current fiscal year.

(b) If the school district begins to use or has sold the site more than two years after the aforesaid date, the State Allocation Board shall so certify to the Controller and no further payments shall be withheld as specified in Section 17222.

**EC Section 17224**. Any funds in the State School Site Utilization Fund, including interest, that are not subject to return to a school district pursuant to Section 17223 shall revert to the Deferred Maintenance Fund.

emont Unified	ASSESSED VALUE	ANNUAL PAYMENT
	4.5.44	
son Ranch Donation (543-0439-003-12)	\$15,421,920	\$154,219 
Fremont Unified TOTAL:		 
, , , , , , , , , , , , , , , , , , ,		Ψ.σ.,
asanton Unified		
a A. Neal Elementary (946-1350-013)	\$7,994,656	\$79,947
Discourt of the Control of the Contr		#70.043
Pleasanton Unitied TOTAL:		\$79,947
n Lorenzo Unified		
	\$8.254.126	\$82,541
	7 - 7 - 7	
San Lorenzo Unified TOTAL	_:	\$82,541
Alamada COUNTY TOTAL		**************************************
Alameda COUNTY TOTAL	:	\$316,707
radise Unified		
	\$239,732	\$2,397
vood (065-270-003-000)	\$2,053,566	\$20,536
Paradise Unified TOTAL:		\$22,933
		_
Butte COUNTY TOTAL:		\$22,933
		·
	#207.000	<b>#0.000</b>
eropolis High School (054-006-033)	\$207,982	\$2,080
Bret Harte Union High TOTA	AI ·	\$2,080
Brot Harto Official Light 1017	12.	Ψ2,000
rk Twain Union Elementary		
er Cove Dr. (061-025-013)	\$254,835	\$2,548
Mark Twain Union Elementa	ary TOTAL:	\$2,548
Calaveras COUNTY TOTA	L:	\$4,628
Culavorae Coentri 1017.		¥ 1,525
i		
		•
		\$40,361
est (UDZ-40U-UTZ-9)	\$1,252,909	\$12,529
Antioch Unified TOTAL:		 
	Alameda COUNTY TOTAL  radise Unified bill (horace) Elementary (Unknown) wood (065-270-003-000)  Paradise Unified TOTAL:  Butte COUNTY TOTAL:  et Harte Union High eropolis High School (054-006-033)  Bret Harte Union High TOTA  ark Twain Union Elementary er Cove Dr. (061-025-013)  Mark Twain Union Elementary	Alameda COUNTY TOTAL:    Alameda COUNTY TOTAL:

OUNTY DISTRICT				
SITE		ASSESSED VALUE	ANNUAL PAYMENT	
61754 N	Mt. Diablo Unified			
	es Ranch (11.26 Acres) (094-780-017-6)	\$2,353,230	\$23,53	
	Mt. Diablo Unified TOTAL:		\$23,53	
61788 F	Pittsburg Unified			
Har	bor Street (088-300-018)	\$4,783,921	\$47,83	
	Pittsburg Unified TOTAL:		\$47,83	
	West Contra Costa Unified	*********		
	ams Middle (520-032-002, 520)	\$3,635,901	\$36,35	
	mon (ralph) (smr) (414-282-010)	\$3,453,740	\$34,53	
Sea	aview Elementary (403-482-043, 403)	\$10,024,585	\$100,24	
	W 10 1 0 1 11 15 13	FOTA1		
	West Contra Costa Unified 1	IOTAL:	\$171,14	
	Contra Costa COUNTY TO	TAL		
	Contra Costa COONTT TO	IAL.	φ293,40	
I Dorado				
Dorago				
10090 F	El Dorado County Office Of Education			
	ioe House (032-203-031-100)	\$254,707	\$2,54	
		7-5 -,7 - 5 -	·	
	El Dorado County Office Of	Education TOTAL:	\$2,54	
	, , , , , , , , , , , , , , , , , , , ,		*-,*	
	El Dorado COUNTY TOTAL	_:	\$2,54	
resno				
	Central Unified			
Sie	rra/constance (30619038,37,12)	\$3,099,043	\$30,99	
	0			
	Central Unified TOTAL:		\$30,99	
604477	Classic Unified			
	Clovis Unified	ΦE04.004	ΦC 0.4	
IVIIII	erton New Town Elementary (300-541-04, 07 &)	\$594,261	\$5,94	
	Clovis Unified TOTAL:		 \$5,94	
++-	Ciovis Offilied TOTAL:		<b>\$5,94</b>	
62166 5	resno Unified			
	dges Avenue/technology Services (451-311-02)	\$651,873	\$6,51	
	ikel Project (331-13-20T)	\$1,614,002	\$16,14	
	Itheast School Site (481-090-27)	\$5,277,069	\$10,14 \$52,77	
1 000		ψ0,211,000	ΨOΣ,11	
	Fresno Unified TOTAL:		\$75,43i	
	TIOSHO OHINCU TOTAL.		Ψ10,40	
75234 (	Golden Plains Unified			
	nquility High (030-150-105)	\$117,322	\$1,17	
1 110		Ψ111,022	Ψ1,17	
	Golden Plains Unified TOTA	L:	\$1,173	
	Coldon Flamo Chinou TO IA	·=·	137	

DISTRICT SITE	ASSESSED VALUE	ANNUAL PAYMENT
	-	<del>-</del>
62265 Kings Canyon Joint Unified		
10906 S Frankwood Ave., Reedley (370-020-52)	\$349,415	\$3,4
District Operations-alta (373-350-14)	\$1,256,308	\$12,5
E/s Monson Ave., N/o South Ave. (370-030-29)	\$2,341,863	\$23,4
Kings Canyon Joint Unified TOTAL	i:	<del></del> \$39,4
COOCA Destina Unifical		
62364 Parlier Unified 755 J St (355-193-08T)	¢407.500	\$1,9
Fantz Outdoor (Unknown)	\$197,580 \$309,720	\$1,8 \$3,0
I aliz Outdoor (Olikilowii)	φ309,720	ψ <b>5</b> , C
Parlier Unified TOTAL:		\$5,0
75275 Sierra Unified		
Millerton (Unknown)	\$703,361	\$7,0
Sierra Elementary (138-140-39)	\$118,158	\$1,1
Clotte Listmontary (100 1 to 00)	<b>\$110,100</b>	
Sierra Unified TOTAL:		\$8,2
76778 Washington Unified		
New Middle Site 1 (238-150-26 & 140)	\$807,002	\$8,0
	7531,555	
Washington Unified TOTAL:		\$8,0
Fresno COUNTY TOTAL:		<del></del> \$174,3
lenn		
62646 Princeton Joint Unified	005.040	
Codora School (Unknown)	\$65,310	\$6
Princeton Joint Unified TOTAL:		<del></del> \$(
THIOGEN COME CHIMOG TO 17 LE.		Ψ
Glenn COUNTY TOTAL:		\$6
perial		
63073 Brawley Elementary		
Parkside Estates (046-349-03-01)	\$1,424,548	\$14,2
Brawley Elementary TOTAL:		<del></del> \$14,2
63107 Calipatria Unified  Calipatria High - Farm (023-060-10)	\$193,683	\$1,9
Galipatiia Fiigii - Tallii (023-000-10)	φ 193,003	φ1,s
Calipatria Unified TOTAL:		\$1,9
63214 San Pasqual Valley Unified		
Ogilby (Unknown)	\$72,966	\$3
San Pasqual Valley Unified TOTAL	<u>:</u>	 \$7
Tairi adquar vandy crinida 1017L	<u> </u>	5

OUNTY				
DISTRICT				
SI	TE		ASSESSED VALUE	ANNUAL PAYMENT
		Imperial COUNTY TOTAL:		\$16,
rn				
00/	004 D. I			
63.	321 Bakersfield City Elem	nentary	#000 700	Φ0
	Martin Luther King Jr. E	lementary School (Unknown)	\$206,780	\$2,
		Bakersfield City Elementary TOTA	\ \ \ \ \ \ \ \ \ \ \ \ \ \ \ \ \ \ \	 \$2,
		Bakersheid City Elementary 1017	AL.	ΦΖ,
62	⊥ 412 Delano Joint Union H	liah		
034	M.d.b. & M Site (520-01		\$721,200	\$7,
	W.d.b. & W Site (520-01	0-01-00-7)	\$721,200	φ <i>τ</i> ,
		Delano Joint Union High TOTAL:		
		Delano Joint Onion High TOTAL.		Ψ1,
62	⊥ 404 Delano Union Elemei	nton.		
034	Cng & Mot Facility (521-		\$867,703	\$8,
	Crig & Mot Facility (521-	17721)	\$607,703	ψ0,
		Delano Union Elementary TOTAL		 \$8,
		Delano officir Elementary TOTAL		ψΟ,
63	503 Greenfield Union			
00.	Future School Site (518-		\$2,742,912	\$27,
	New Mckee Elementary		\$3,691,570	\$36,
	TYCW WORCE Elementary	(017-000-04)	Ψο,σοτ,στο	φου, 
		Greenfield Union TOTAL:		\$64,
		Greenicia Onion 1017AE.		ΨΟΨ,
10	157 Kern County Office C	of Education		
10	Cottonwood Road (170-		\$1,617,738	\$16,
	Collonwood Hodd (170		Ψ1,017,700	
		Kern County Office Of Education	TOTAL:	\$16,
		Trom County Office of Education	101712.	Ψ10,
63	552 Lakeside Union			
-	Lakeside #4 (542-010-0	5-3)	\$364,477	\$3,
	Lakeside #5 (27 Acres)		\$1,010,773	\$10,
		(0.2 0.0 0. 0)	ψ 1,0 10,1 10	
		Lakeside Union TOTAL:		\$13,
				****
636	628 Maricopa Unified			
	42-280-05 (Unknown)		\$531,680	\$5,
	,		, , , , , , , , , , , , , , , , , , , ,	
		Maricopa Unified TOTAL:		\$5,
				***
636	677 Mojave Unified			
	Lot 332 (Unknown)		\$537,217	\$5,
	Red Rock Elementary (*	181050048)	\$1,408,082	\$14,
	, (	,	. ,,	
		Mojave Unified TOTAL:		\$19,
		,		<b></b>
63	578 Richland Union Elem	entary		
	Site 5-kirschenmann (02		\$89,660	\$
		,	<del>+30</del> ,000	
		Richland Union Elementary TOTA	L:	\$
		i i i i i i i i i i i i i i i i i i i		Ψ
	1		ı	

#### COUNTY

DISTRICT SITE		ASSESSED VALUE	ANNUAL PAYMENT
Ward & Downs (Un	ıknown)	\$361,556	\$3,616
	Sierra Sands Unified TOTAL:		\$3,616
63776 Southern Kern U	Jnified		
Scruggs (Unknown		\$437,342	\$4,373
Willow Springs Roa		\$255,396	\$2,554
<u> </u>		, , , , , ,	
	Southern Kern Unified TOTAL:		\$6,927
63826 Tehachapi Unific	ad .		
Alpine Forest Site (		\$223,360	\$2,234
Cherry Lane Site (4		\$366,389	\$3,66 <sup>2</sup>
	S Site (223-272-01-00-1)	\$321,323	\$3,213
	e 2 (318-200-01-00)	\$411,450	\$4,115
Gramon Springs Six	2 (0.10 200 0.1 00)	<b>\$111,100</b>	Ψ1,110
	Tehachapi Unified TOTAL:		\$13,226
	·		· · ·
63859 Wasco Union Hi			
Unused Site (77 Ac	cres) (071-060-01,02)	\$3,574,527	\$35,745
	Wasco Union High TOTAL:		\$35,745
	Kern COUNTY TOTAL:		\$197,413
	10.11.2001111.1011.21		Ψ.σ.,
Kings			
73932 Reef-sunset Uni			
N/w Township (see	Folder) (Unknown)	\$96,315	\$963
	Reef-sunset Unified TOTAL:		<del></del> \$963
	Reel-suriset Offilled TOTAL.		φ903
	Kings COUNTY TOTAL:		\$963
_assen			
10181 Lassen County (	Office Of Education		
	mmunity School (105-030-46)	\$542,918	\$5,429
Labour County Cor	Timeling Consor (100 000 10)	ψο 12,0 10	
	Lassen County Office Of Education	tion TOTAL:	\$5,429
64204 Westwood Unifie			
Westwood Charter	School (125-152-20-011)	\$152,030	\$1,520
	Westwood Unified TOTAL:		¢1 520
	Westwood Offilied TOTAL:		\$1,520
	Laccon COUNTY TOTAL		
	Lassen COUNTY TOTAL:	+	\$6,949
_os Angeles			

# COUNTY

SITE	ASSESSED VALUE	ANNUAL PAYMENT
64246 Antelope Valley Union High		
70th Str West & Avenue 1 (77.33 Acres) (3268-022-031)	\$4,319,033	\$43, <sup>-</sup>
High School #11 (3219-001-004, 00)	\$653,033	\$6,
High School #9 (3051-027-011, 01)	\$4,169,162	\$41,
Leona Valley (messer Ranch) (3206-006-900,901)	\$5,866,960	\$58,
Antelope Valley Union High TOTA	Δ1 ·	<del></del> \$150,
	AL.	Ψ100,
64345 Castaic Union	007.550	
Apn 3270-015-900 (Unknown)	\$87,558	\$
Apn 3270-017-904 (Unknown) Apn 3272-034-907 (Unknown)	\$136,164 \$87,558	<u> </u>
Apri 3272-034-907 (Olikilowii)	\$67,556	
Castaic Union TOTAL:		\$3
73437 Compton Unified	#00.000.000	4000
Marshall King (Unknown)	\$26,989,628	\$269 
Compton Unified TOTAL:		\$269
64444 Culver City Unified		
Betsy Ross Elementary (Unknown)	\$7,975,449	\$79
Washington Elementary (Unknown)	\$6,289,752	\$62
Culver City Unified TOTAL:		<del></del> \$142
64568 Glendale Unified		
Glendale Admin Bldg 15000 Sq Ft 5642-017-902 (5642-017	7 \$3,688,455	\$36
Unnamed Elementary (5640-006-015)	\$5,580,532	\$55
Glendale Unified TOTAL:		<del></del> \$92
64642 Keppel Union Elementary		
California City (Unknown)	\$68,322	
Keppel Union Elementary TOTAL		
		, i
64667 Lancaster Elementary Elementary Site #22 (3153-002-15,16,1)	\$5,516,215	\$55
Middle #21 (3153-010-900)	\$3,860,935	\$33 \$38
Site #24 (3105-017-900)	\$4,842,008	\$48
Site 19 (3176-20-900)	\$411,355	\$4
Lancaster Elementary TOTAL:		<del></del> \$146
64733 Los Angeles Unified		
Collins (2146-004-904)	\$11,477,459	\$114
Ela Star #1 (5234-012-900)	\$71,240	Ψ114
Harrison Street Elementary (5229-017-904)	\$75,198	9
Highlander EI (2028-027-900)	\$9,478,980	 \$94
Oso El (2151-014-900)	\$9,281,097	\$92
Platt Ranch El (2047-007-900)	\$12,244,371	\$122
Los Angeles Unified TOTAL:		<del></del> \$426
64857 Palmdale Elementary		

COUNTY		
DISTRICT	A0050055 \/AL5	ANIMILAL DAYARAT
SITE	ASSESSED VALUE	ANNUAL PAYMENT
25th Street East & Palmdale Blvd. (3018-028-017)	\$7,647,796	\$76,478
Blackbird Elementary (3051-014-900, 90)	\$3,002,043	\$30,020
Frederick W. Strasburg School (3019-011-901-920)	\$4,851,222	\$48,512
Palmdale Elementary TOTAL:		\$155,010
		Ψ100,010
75341 Redondo Beach Unified		
Fulton (Unknown)	\$5,138,396	\$51,384
Patterson South (Unknown)	\$6,910,248	\$69,102 
Redondo Beach Unified TOTA	L:	\$120,486
65102 Westside Union Elementary		
4830 Quartz Hill Road (3101-017-011)	\$270,377	\$2,704
Bellview (3001-005-901)	\$231,378	\$2,314
L-12 & 82nd Street West (3248-022-002)	\$1,256,590	\$12,566
Neenach Elementary (3275-013-903 & 3)	\$337,042	\$3,370
Quartz Hilll Road Property (3101-017-012)	\$249,585	\$2,496
Tumbleweed Heights (3262-015-900)	\$110,635	\$1,106 
Westside Union Elementary TO	OTAL:	\$24,556
65136 William S. Hart Union High		
Hasley Canyon/sloan Canyon Roads (3247-043-901)	\$4,534,183	\$45,342
Sierra Estates Ii (2813-018-900)	\$3,762,167	\$37,622
South Summit - 2.84 Acres (2836-013-921)	\$645,248	\$6,452
South Summit - 21 Acres (2836-013-919)	\$161,804	\$1,618
South Summit - 7.67 Acres (2836-013-920)	\$66,012	\$660
Vasquez Canyon (catterall) (3231-001-901)	\$1,068,891	\$10,689
William S. Hart Union High TO	TAL:	<del></del> \$102,383
Los Angeles COUNTY TOTA	1:	 \$1,634,141
		¥ 1,000 1,1 1 1
Marin		
65367 Larkspur-corte Madera		
Larkspur Corte Madera Sch (Unknown)	\$5,095,619	\$50,956 
Larkspur-corte Madera TOTAL	:	\$50,956
Don Timoteo (175-060-01)	\$10,252,151	\$102,522
Lucas Valley -do Not Use (164-022-10)	\$878,293	\$8,783
Santa Margarita (165-021-07)	\$7,973,746	\$79,737
Miller Creek Elementary TOTA	1:	\$191,042
Willier Greek Elementary TOTA	ME.	φ191,042
Marin COUNTY TOTAL:		 \$241,998
		Ψ2-+1,330
Mariposa		
		142

DISTRICT		
SITE	ASSESSED VALUE	ANNUAL PAYMENT
	AGGEGGED VALUE	ANNOALTATMENT
65532 Mariposa County Unified	#220 CO4	<u></u>
Coulterville High (Unknown) Yaqui Gulch (17-540-10)	\$228,684 \$527,991	\$2,28 \$5,28
Yosemite West (06-070-32)	\$211,026	
Yosemile West (06-070-32)	\$211,026	\$2,11 
Mariposa County Unified TOTAL	_:	\$9,67
Mariposa COUNTY TOTAL:		 ¢0.67
Manposa COUNTY TOTAL.		\$9,67
erced		
Atwater-jordan (056-084-018)	\$499,619	\$4,99
Ave One (005-110-14)	\$607,379	\$6,07
Juniper Avenue (004-010-026)	\$123,127	\$1,23
ALL LA FLANCISCO TOTAL		
Atwater Elementary TOTAL:		\$12,30
65748 Livingston Union		
New School Site (047-170-011)	\$695,549	\$6,95
Livingston Union TOTAL:		\$6,95
65771 Merced City Elementary		
Paulson Road Site Apn 060-730-042 (Unknown)	\$1,124,202	\$11,24
Merced City Elementary TOTAL		 ¢44.24
Merced City Elementary TOTAL		\$11,24
65789 Merced Union High		
Tyler Rd. Gerard Ave (259-130-010)	\$3,909,638	\$39,09
Merced Union High TOTAL:		\$39,09
Merced COUNTY TOTAL:		\$69,59
onterey		
66092 Monterey Peninsula Unified	42.122.122	
Monterey Cal/rancho Sauci (APN 259-091-011)	\$3,423,426	\$34,23
Monterey Co. Hidden Hills (Unknown)	\$5,350,910	\$53,509
Monterey Peninsula Unified TO	TAL:	\$87,74:
73825 North Monterey County Unified		
Oak Hills Subdivision (Unknown)	\$2,708,995	\$27,09
North Monterey County Unified	IOTAL:	\$27,09
66159 Salinas Union High		
Middle School #5 (153-091-012)	\$4,983,385	\$49,83
Salinas Union High TOTAL:		<del></del> \$49,83
		1.12

COU				
	STRICT SITE		ASSESSED VALUE	ANNUAL PAYMENT
	oll E	T.	ASSESSED VALUE	ANNOAL PATMENT
		Monterey COUNTY TOTAL:		\$164,66
Neva	da			
6	6357 Nevada Joint Union H		04.440.400	044.40
	Mccourtney Road Schoo	I (53-100-17-000)	\$1,446,180	\$14,46
		Nevada Joint Union High TOTAL		<del></del> \$14,46
		Trevada dellit efficit riigit re inc		Ψ1+,+0
6	6373 Pleasant Ridge Union	Elementary		
	Sharon Oaks (Unknown)		\$103,561	\$1,03
	,			
		Pleasant Ridge Union Elementar	y TOTAL:	\$1,03
		Nevada COUNTY TOTAL:		\$15,498
Oran				
Orani	ge 			
6	6621 Orange Unified			
	Walnut (Unknown)		\$479,829	\$4,798
	(2.11.11.7)		\$ :: 0,0 <u>2</u> 0	
		Orange Unified TOTAL:		\$4,798
		Orange COUNTY TOTAL:		\$4,798
<b>D</b> I				
Place	er			
6	 6787 Auburn Union Elemen	ton		
- 0	Atwood (28.3 Acres) (05		\$1,367,805	\$13,678
-	Atwood (20.5 Acres) (05		ψ1,307,303	Ψ15,076
		Auburn Union Elementary TOTA	L:	\$13,678
				<del>-</del>
6	6837 Foresthill Union Elem	entary		
	Foresthill School Site #3	(007-045-084)	\$403,972	\$4,040
		Foresthill Union Elementary TOT	AL:	\$4,040
	0000 D			
6	6928 Roseville Joint Union	High	M4 004 550	<b>*</b> 10.010
+	ransportation Facility - I	ndustrial Blvd (017-122-061)	\$1,694,559	\$16,946
+		Roseville Joint Union High TOTA	1 ·	<del></del> \$16,946
-		TOSEVILLE JOHN OHIOH FIGHT TOTAL	NL.	\$10,940
6	_	<u> </u>		
	Kingswood Estate (Unkn		\$1,137,276	\$11,373
	5 (2/11111	,	, ,,,,,,,,,,,,,,,,,,,,,,,,,,,,,,,,,,,,,	
$\neg$		Tahoe-truckee Unified TOTAL:		\$11,373
				1/1/

COUNTY

DISTRICT SITE		ASSESSED VALUE	ANNUAL PAYMENT
F	Placer COUNTY TOTAL:		\$46,03
ımas			
lillas			
66969 Plumas Unified			
Feather River Middle (126-	050-045)	\$1,431,327	\$14,31
	II. S. I TOTAL		
F	Plumas Unified TOTAL:		\$14,31
F	Plumas COUNTY TOTAL:		 \$14,31
			. ,
verside			
66985 Banning Unified			
538-280-002-8 (538-280-0	02-8)	\$645,248	\$6,45
778 W. Westward Avenue	(543-030-001)	\$444,204	\$4,44
	(0.000001)	ψ···,=σ·	
E	Banning Unified TOTAL:		\$10,89
66993 Beaumont Unified			
Fourteenth Street (414-070		\$322,799	\$3,22
Loma Linda Elementary (4:		\$322,799	\$3,22
Pennsylvania Property (41	9-360-030, 418)	\$384,286	\$3,84
E	Beaumont Unified TOTAL:		 \$10,29
73676 Coachella Valley Unified		***************************************	400.00
Future North Shore (k-8) 4	0 Acres 721-110-001 (721-110-0	\$2,930,339	\$29,30
C	Coachella Valley Unified TOTAL:		<del></del> \$29,30
	· ·		
67033 Corona-norco Unified			
Rancho Serrano High (283	-150-016,017)	\$1,971,140	\$19,71
	Corona-norco Unified TOTAL:		¢10.71
	corona-norco onineu TOTAL.		\$19,71
67058 Desert Sands Unified			
Ave 39 Elementary (#6) (6	79-110-001)	\$6,925,646	\$69,25
Southwest Indio (madison	Street) (649-270-1 & 649-)	\$3,122,533	\$31,22
0	Desert Sands Unified TOTAL:		\$100,48
67082 Hemet Unified			
Gibbel Elementary (454-40	0.001)	\$587,788	\$5,87
Sibber Elementary (454-40	10-001)	φυσι,100	\$3,0 <i>1</i>
F	lemet Unified TOTAL:		\$5,87
75176 Lake Elsinore Unified			
Wasson Canyon (349-41-0	005)	\$207,924	\$2,07
L	ake Elsinore Unified TOTAL:		<del></del> \$2,07
67173 Palm Springs Unified			
Karen Street School (667-	100-006-8)	\$465,038	\$4,650
	/	, ,	1.4.5

# COUNTY

ISTRICT SITE		ASSESSED VALUE	ANNUAL PAYMENT
Palm Dessert Scho	ol Site (653-260-024,025,)	\$4,895,331	\$48,9
Ramon Road 80 Ac	cres (670-230-006-4)	\$12,075,575	\$120,7
	Palm Springs Unified TOTAL:		\$174,3
67207 Perris Union High			
Proposed Middle So	chool #2 (Unknown)	\$3,014,103	\$30,
	Perris Union High TOTAL:		\$30,
10330 Riverside County			
Jurupa Rlc (170-140	0-041, 042)	\$2,780,332	\$27
	Riverside County Office Of Educ	ation TOTAL:	\$27
67249 San Jacinto Unifi	ïed		
	entary (433-110-028)	\$466,838	\$4
Warren Cove K-8 (4		\$1,838,170	\$18
		Ţ.,555,5	
	San Jacinto Unified TOTAL:		\$23
			Ψ20
75242 Val Verde Unified	d		
Boulder Springs Ele		\$1,046,352	\$10
1 5	,	. , ,	
	Val Verde Unified TOTAL:		\$10
			***
	Riverside COUNTY TOTAL:		 \$444.
	RIVEISIDE COUNTI TOTAL.		ψ+++
cramento			
73973 Center Joint Unif	fied		
	entary (023-221-008-000)	\$2,638,534	\$26
TOX FORGIO Elemen	(020 221 000 000)	Ψ2,000,004	
	Center Joint Unified TOTAL:		\$26
	Genter don't drinted 1017th.		Ψ20
67314 Elk Grove Unified	d		
		\$540,044	\$5
Apn 121-0110-002 (	(121-0110-002)	\$540,044 \$1,552,080	
Apn 121-0110-002 ( Florin Vineyard Gap	(121-0110-002) o Quad 1 (065-0070-060)	\$1,552,080	\$15
Apn 121-0110-002 (	(121-0110-002) o Quad 1 (065-0070-060)		\$15
Apn 121-0110-002 ( Florin Vineyard Gap	(121-0110-002) o Quad 1 (065-0070-060)	\$1,552,080	\$15 \$48 
Apn 121-0110-002 ( Florin Vineyard Gap Vineyard Point (066	(121-0110-002) o Quad 1 (065-0070-060) 6-0080-026) Elk Grove Unified TOTAL:	\$1,552,080	\$15 \$48 
Apn 121-0110-002 ( Florin Vineyard Gap Vineyard Point (066	(121-0110-002) o Quad 1 (065-0070-060) 6-0080-026) Elk Grove Unified TOTAL:	\$1,552,080 \$4,800,129	\$15 \$48 \$68
Apn 121-0110-002 ( Florin Vineyard Gap Vineyard Point (066	(121-0110-002) o Quad 1 (065-0070-060) 6-0080-026) Elk Grove Unified TOTAL:	\$1,552,080	\$15 \$48 \$68
Apn 121-0110-002 ( Florin Vineyard Gap Vineyard Point (066	(121-0110-002) D Quad 1 (065-0070-060) E-0080-026) Elk Grove Unified TOTAL: Elementary 0140-044)	\$1,552,080 \$4,800,129 \$2,534,357	\$15 \$48 \$68 \$25
Apn 121-0110-002 ( Florin Vineyard Gap Vineyard Point (066	(121-0110-002) o Quad 1 (065-0070-060) 6-0080-026) Elk Grove Unified TOTAL:	\$1,552,080 \$4,800,129 \$2,534,357	\$15 \$48 \$68 \$25
Apn 121-0110-002 ( Florin Vineyard Gap Vineyard Point (066)  67348 Galt Joint Union Jeff Jennings (148-0)	(121-0110-002) D Quad 1 (065-0070-060) D-0080-026) Elk Grove Unified TOTAL: Elementary 0140-044) Galt Joint Union Elementary TOT	\$1,552,080 \$4,800,129 \$2,534,357	\$15 \$48 \$68 \$25
Apn 121-0110-002 ( Florin Vineyard Gap Vineyard Point (066)  67348 Galt Joint Union Jeff Jennings (148-0) 75283 Natomas Unified	(121-0110-002) D Quad 1 (065-0070-060) D-0080-026) Elk Grove Unified TOTAL: Elementary 0140-044) Galt Joint Union Elementary TOT	\$1,552,080 \$4,800,129 \$2,534,357	\$15 \$48 
Apn 121-0110-002 ( Florin Vineyard Gap Vineyard Point (066)  67348 Galt Joint Union Jeff Jennings (148-0)	(121-0110-002) D Quad 1 (065-0070-060) D-0080-026) Elk Grove Unified TOTAL: Elementary 0140-044) Galt Joint Union Elementary TOT	\$1,552,080 \$4,800,129 \$2,534,357	\$15 \$48 
Apn 121-0110-002 ( Florin Vineyard Gap Vineyard Point (066)  67348 Galt Joint Union Jeff Jennings (148-0) 75283 Natomas Unified	(121-0110-002) D Quad 1 (065-0070-060) D-0080-026)  Elk Grove Unified TOTAL:  Elementary 0140-044)  Galt Joint Union Elementary TOT	\$1,552,080 \$4,800,129 \$2,534,357	\$15 \$48 
Apn 121-0110-002 ( Florin Vineyard Gap Vineyard Point (066)  67348 Galt Joint Union Jeff Jennings (148-0) 75283 Natomas Unified	(121-0110-002) D Quad 1 (065-0070-060) D-0080-026) Elk Grove Unified TOTAL: Elementary 0140-044) Galt Joint Union Elementary TOT	\$1,552,080 \$4,800,129 \$2,534,357	\$15 \$48 
Florin Vineyard Gap Vineyard Point (066  67348 Galt Joint Union Jeff Jennings (148-0	(121-0110-002) D Quad 1 (065-0070-060) D-0080-026) Elk Grove Unified TOTAL: Elementary 0140-044) Galt Joint Union Elementary TOT I D-065) Natomas Unified TOTAL:	\$1,552,080 \$4,800,129 \$2,534,357	\$5 \$15 \$48 \$68 \$25 \$25 \$57 \$57

# COUNTY

SITE		ASSESSED VALUE	ANNUAL PAYMENT
	Robla Elementary TOTAL:		<del></del> \$32,
67439 Sacramer			
Maple Eleme	ntary (025-0202-005)	\$107,308	\$1,
	Sacramento City Unified To	OTAL:	 \$1
	Sacramento City Onlined 19	OTAL.	ψι
76505 Twin Rive			
	s Educational Complex 34 Acres (201-0		\$122
	s Educational Complex 35acres (201-03		\$124
	s Educational Complex 7.5 Acres (201-		\$60
	s Educational Complex 7.7 Acre (201-0		\$117
	nson Center (275-0102-015)	\$543,228	\$5
Meister (225	-0170-029)	\$2,990,682	\$29
	Twin Rivers Unified TOTAL	_:	\$460
	Sacramento COUNTY TO	TAL:	<del></del> \$672
Damardina			
Bernardino			
67587 Adelanto	Elementary		
New Elemen	tary Site #24 (3128-391-01)	\$1,334,028	\$13
Palmer & El	Mirage (457-251-16)	\$284,957	\$2
	Adelanto Elementary TOTA	AL:	
75077 Apple Val	ev Unified		
	I-35 (441-041-35)	\$146,193	\$1
	Site (441-041-02)	\$1,815,128	\$18
T tall of the tall	(	<b>\$ 1,0 10,120</b>	
	Apple Valley Unified TOTA	L:	\$19
 73858 Baker Val	lev Unified		
Mountain Pa	ss Elementary (Unknown)	\$96,841	:
	Baker Valley Unified TOTA	ıL:	
67611 Barstow U			
School Farm		\$555,397	<u> </u>
CONSONT ANTI	(Cindiowii)	Ψ000,007	ΨC
	Barstow Unified TOTAL:		\$5
67652 Chaffey J	pint Union High		
	#9 (san Sevaine Fontana) (228-021-28,	27) \$11,893,082	\$118
	Number 10 (218241-33)	\$18,117,338	\$181
	Chaffey Joint Union High T	OTAL:	<del></del> \$300
75044 Hesperia	Unified		
	4.77 Acres (3046-101-23,24,1)	\$740,341	\$7
	49 Acres (405-372-42,43)	\$584,045	\$5 \$5
	et (0413-011-08)	\$353,198	\$3

# COUNTY

SITE		ASSESSED VALUE	ANNUAL PAYMENT
Pathways (0413-161-1	8)	\$711,991	\$7,1
	Hara sais Haife d TOTAL		
	Hesperia Unified TOTAL:		\$23,8
67777 Morongo Unified			
2 Mile Road/encelia (0	612-231-05)	\$112,298	\$1,1
	Manual III 'S LTOTAL		
	Morongo Unified TOTAL:		\$1,´
67801 Needles Unified			
Amboy Elementary (05		\$100,595	\$1,
Essex Elementary (065	55-131-03-0000)	\$161,405	\$1,
	Needles Unified TOTAL:		\$2,
67843 Redlands Unified	0.400.0400)	00.050.440	<b>#00</b>
Middle School #5 (029	2-122-01 - 03)	\$8,356,149	\$83,
	Redlands Unified TOTAL:		\$83,
67868 Rim Of The World L			
Crestline Elementary (	343-111-04)	\$401,100	\$4,
	Rim Of The World Unified TOTAL:		\$4,
 67876 San Bernardino City	y Unified		
Highland-cypress li (1		\$186,598	\$1,
	San Bernardino City Unified TOTAl	_:	<del></del> \$1,
10363 San Bernardino Cou		0.470.504	
Apple Valley County H	ion Center (3128-521-09)	\$179,524 \$1,735,402	\$1, \$17,
	enter (1013-421-09 to12)	\$3,590,485	\$17. \$35,
Hespreia Early Ed Cer		\$997,355	
Highland Community (	1101-201-12)	\$997,355	\$9
Victorville Central Com	munity (0477-132-47)	\$430,856	\$4,
yucca valley cds (0601		\$1,766,746	\$17
	Car Damadia Cambo Office Of	duration TOTAL	
	San Bernardino County Office Of E	ducation TOTAL:	\$96,
73957 Snowline Joint Unifi			
La Mesa & White Road		\$488,296	\$4,
	Road (3102-431-03, 04)	\$251,909	\$2,
	Road (3098-311-11-0000)	\$445,500	\$4,
Property On Goss Roa		\$189,959	\$1,
	(apn 02, 03, 04, 05, 06) (3097-391-02)	\$206,191	\$2,
	(apn 08, 09, 10) (3097-391-07-0000) ellflower (3133-131-08)	\$92,140 \$268,705	\$ \$2,
Property On Clivine &		\$268,705 \$70,909	\$2, \$
Property On White Roa		\$968,402	**************************************
Yucca Terrace Propert		\$348,784	• • • • • • • • • • • • • • • • • • •
	Snowline Joint Unified TOTAL:		<del></del> \$33,
			, <del>, , , , , , , , , , , , , , , , , , </del>
67918 Victor Elementary			

	NTY		
	STRICT	ACCECCED VALUE	ANNUAL PAYMENT
- 5	SITE (0470 044 44)	ASSESSED VALUE	
	8th Street - Old D.o. (0478-214-11)	\$251,122	\$2,5
	Additional Land - Gte (0480-021-50,51)	\$142,479	\$1,4
	Additional Land - Ir/ac (477-393-01)	\$111,704	\$1,1
	Locust Property (3093-231-03-0000)	\$8,449,320	\$84,4
	Mojave Vista Elementary (0478-021-17-000		\$15,2
	Sandstone (3104-231-07-0000)	\$244,117	\$2,4
	Victor Elementary	TOTAL:	\$107,2
	San Bernardino	COUNTY TOTAL:	 \$697,0
an I	Diego		
6	8296 Poway Unified Torrey Highlands (306-411-02)	\$12,750,329	\$127,5
+	, , ,		
-	Poway Unified TO	TAL:	\$127,5
6	8312 Rancho Santa Fe Elementary		
+	17017 Mimosa Rsf (Unknown)	\$3,809,903	\$38,0
$\pm$	Rancho Santa Fe	Elementary TOTAL:	\$38,0
6	8338 San Diego Unified		
	Camp Elliott 2-jr.high (368-010-03)	\$10,818,962	\$108,1
	Serra Elem. (672-450-34)	\$114,295	\$1,1
	San Diego Unified	TOTAL:	<del></del> \$109,3
6	8361 Santee Elementary		
-	Elliott #2 (Unknown)	\$239,791	\$2,3
-		\$4,858,431	
+	Summit Site (37821013,07,35)	\$4,858,431	\$48,5 
	Santee Elementar	y TOTAL:	\$50,9
6	_		
	Hunte (643-612-15)	\$54,190,887	\$541,9
	Sweetwater Union	High TOTAL:	\$541,S
7	5614 Valley Center-pauma		
	28741 Cole Grade Rd. (188-240-18)	\$532,431	\$5,3
	Non-road Apn 188-141-21 (188-141-21)	\$2,112,875	\$21,°
	Valley Center-pau	ma TOTAL:	<del></del> \$26,4
	valiey octrior-pad	IIId TOTAL.	Ψ20,-
#	San Diego COUN	ITY TOTAL:	\$894,2
<u> </u>	Francisco		<del>-</del>
6	8478 San Francisco Unified	Φ. 000 0F0	
	1235 Mission Street (3728-001)	\$5,000,853	\$50,0

DISTRICT SITE		ASSESSED VALUE	ANNUAL PAYMENT
SITE .		ACCESSED VALUE	ANTONETATIVENT
	San Francisco Unified TOTAL:		 \$50.
	Carrinalisis Crimea 101742.		ΨΟΟ,
	San Francisco COUNTY TOTAL:		\$50
Joaquin			
68585 Lodi Unified			
Bright Bear Creek West S	Stockton (084-060-07)	\$4,564,368	\$45
Gantner Elementary (027		\$6,839,019	\$68
Panoussi Middle School		\$9,724,227	\$97
	Lodi Unified TOTAL:		<del></del> \$211
68676 Stockton Unified			
	ez Elementary (179-090-13)	\$547,477	\$5
	Stockton Unified TOTAL:		<del></del> \$5
	San Joaquin COUNTY TOTAL:		<del></del> \$216
			<b>4-</b> .•
Luis Obispo			
68759 Lucia Mar Unified			
Rosemary Craig Middle (	091-181-031-4-2)	\$4,842,008	\$48
	Lucia Mar Unified TOTAL:		\$48
75457 Paso Robles Joint Uni	fied		
Margaret Gates School (2		\$3,913,792	\$39
,			
	Paso Robles Joint Unified TOTAL:		\$39
68809 San Luis Coastal Unifi		40.45.507	20
1130 Napa Avenue (068-		\$645,597	\$6
880 Manzanita Drive (074		\$968,402	\$9
Avila School (76-221-03- East Santa Fe School (76		\$514,343 \$574,504	\$5
East Santa Fe School (76	0-001-02-000)	\$571,501	\$5 
	San Luis Coastal Unified TOTAL:		\$26
	San Luis Obispo COUNTY TOTA	AL:	<b>\$114</b>
Mateo			
68957 Las Lomitas Elementa	ry		
La Loma (Unknown)		\$8,677,002	\$86
Ladera (Unknown)		\$6,566,174	\$65
	Las Lomitas Elementary TOTAL:		<del></del> \$152
	•	<u>'</u>	Page 15 of 215

STRICT SITE		ASSESSED VALUE	ANNUAL PAYMENT
69013 San Bruno Park E	Jamantany		
Engvall School (019-		\$1,070,281	\$10,
Lingvali Oction (015-	210-2000210)	Ψ1,070,201	Ψ10,
	San Bruno Park Elementary TOTA	AL:	\$10
69047 San Mateo Union	 High		
650 N. Delaware Stre		\$7,139,563	\$71
		* ,,	
	San Mateo Union High TOTAL:		\$71
69039 San Mateo-foster			
Knolls School (Unkno	own)	\$4,957,079	\$49
	Car Mata a factor Oity TOTAL		
	San Mateo-foster City TOTAL:		\$49
69062 Sequoia Union Hiç	gh		
535 Old County Drive	e (046-112-530)	\$5,972,912	\$59
	Sequoia Union High TOTAL:		 ¢E(
	Sequola Offiori Figit TOTAL.		\$59
	San Mateo COUNTY TOTAL:		 \$343
	Gair Mates GOORT 1 TOTAL.		ψ0+0
ta Barbara			
 69146 Carpinteria Unified	d		
	el #1-080-45 And 46 (1-080-45 & 46)	\$9,115,678	\$91
	Carpinteria Unified TOTAL:		\$91
	·		
75010 Cuyama Joint Uni		<b>#04.700</b>	
4753 Cebrian (149-0 4814 Morales (149-0		\$91,732	
		\$92,150 \$82,613	
4825 Cebrian (149-0 4825 Morales (149-0		\$88,278	
4826 Sisquoc (149-0		\$65,305	
4831 Morales (149-0		\$90,909	
1001 11101 (1110 )		<del>-</del>	
	Cuyama Joint Unified TOTAL:		\$5
69229 Lompoc Unified			
Artesia (Unknown)		\$1,371,601	\$13
	Lompoc Unified TOTAL:		 \$13
20260 Oroutt Union Flam	aonton.		
69260 Orcutt Union Elem Key Site 17 (105-134		\$1,996,342	\$19
1.107 0.10 17 (100-104	,	ψ1,000,012	
	Orcutt Union Elementary TOTAL:		\$19
ì	Santa Barbara COUNTY TOTAL		\$129

DISTRICT			
SITE		ASSESSED VALUE	ANNUAL PAYMENT
anta Clara			
69385 Cambrian			
Metzler Elementary (Unknown)		\$8,100,314	\$81,00
Camb	orian TOTAL:		\$81,00
69419 Cupertino Union			
Finch Property (375-40-067)		\$8,360,661	\$83,60
Cupe	rtino Union TOTAL:		\$83,60
69468 Fremont Union High			
Sunnyvale High (Unknown)		\$18,162,580	\$181,62
Frem	ont Union High TOTAL:		\$181,62
69484 Gilroy Unified		<b>A</b> · · · ·	
Site 051 - New Elementary (oliv	/e Grove) (808-43-001)	\$3,384,147	\$33,84
	ALL CONTACTAL		
Gilroy	/ Unified TOTAL:		\$33,84
00500 M LUILLE 'S I			
69583 Morgan Hill Unified	(700 55 045)	040,000,007	0400.00
Sebastian G. Borello Elementa	ry (728-55-015)	\$13,820,827	\$138,20
100			
Morga	an Hill Unified TOTAL:		\$138,20
COCAA Dala Alka Haifiad			
69641 Palo Alto Unified 3189 #4 Berryessa St. (127-36-	054)	#228 640	#2.20
		\$228,640	\$2,28
525 San Antonio Road (Unknov	wn)	\$17,678,514	\$176,78
Freemont Hills (Unknown) Garland Elementary (82493)		\$6,785,995 \$1,167,455	\$67,86 \$11,6
Gariand Elementary (62493)		\$1,167,455	\$11,0±
Palo	Alto Unified TOTAL:		<del></del> \$258,60
F alo 7	Alto Offilied TOTAL.		Ψ200,00
69666 San Jose Unified			
Caglia Undeveloped Site (701-3	34-001)	\$8,160,443	\$81,60
Jagila Grideveloped Oite (701-	J-1 001)	ψο, 100,443	φοι,οι
San	lose Unified TOTAL:		\$81,60
Gana	TOTAL.		ψοι,οι
69690 Sunnyvale Elementary			
Adair Elementary (165-11-007)		\$5,837,262	\$58,37
Bayside (Unknown)		\$6,706,033	\$67,00
De Anza Elementary (Unknown		\$7,203,313	\$72,0
Hollenbeck Apn 202-14-010, 00		\$583,744	\$5,8
112111111111111111111111111111111111111	(=== :: 0:0, =02 )	4000,	
Sunn	yvale Elementary TOTAL:		\$203,30
	,		<del></del>
Santa	a Clara COUNTY TOTAL:		\$1,061,79
olano			
70540 Fairfield Suisun Unified			
Villages (Unknown)		\$1,136,379	\$11,36

DISTRICT SITE		ASSESSED VALUE	ANNUAL PAYMENT
	Fairfield Suisun Unified TOTAL:		\$11,3
70565 Travis Unified		<b>A</b> O 440 700	40.4
Goldridge (0166-200-50		\$3,448,786	\$34,
South Town - Papin (01	36-140-080)	\$6,678,729	\$66,
	Travis Unified TOTAL:		 \$101,
	Solano COUNTY TOTAL:		<del></del> \$112,
anislaus			
75564 Oakdale Joint Unified	t		
Bridle Ridge (063-060-0	06)	\$1,139,834	\$11,
	Oakdale Joint Unified TOTAL:		\$11,
71233 Roberts Ferry Union		2011.010	•
La Grange School (Unk	nown)	\$911,040	\$9,
	Daharta Farmi Unian Flamantani I	TOTAL:	
	Roberts Ferry Union Elementary T	OTAL:	\$9,
71290 Sylvan Union Elemei	ntany		
Elementary School Site		\$4,519,273	\$45,
Liementary denoti one	#12 (000-004-000)	Ψ4,010,270	φτο, 
	Sylvan Union Elementary TOTAL:		\$45,
	24 1 1 2011174 70711		
	Stanislaus COUNTY TOTAL:		\$65,
tter			
71464 Yuba City Unified			
Grove/bogue Roads (23	2023001&002)	\$4,044,203	\$40,
Shanghai Bend Rd & Pe	Poria Dr (55-010-040)	\$299,208	\$2
Changhai Bona Na a 1		Ψ230,230	ΨΖ
	Yuba City Unified TOTAL:		\$43
	Sutter COUNTY TOTAL:		<del></del> \$43
lama			
10520 Tehama County Office	ce Of Education		
Jackson Street (Unknow		\$742,966	\$7
	Tehama County Office Of Educati	on TOTAL:	<del></del> \$7
	Tenama County Office Of Educati	OII TOTAL.	\$7
	Tehama COUNTY TOTAL:		\$7,

# COUNTY

ISTRICT		
SITE	ASSESSED VALUE	ANNUAL PAYMENT
are		
71795 Allensworth Elementary		
Elementary School K-6 333-350-019 (333-350-019)	\$78,718	\$
Allensworth Elementary TOTAL:	:	9
71803 Alpaugh Unified		
Future Faa Site (311-350-002)	\$499,087	\$4
Alpaugh Unified TOTAL:		\$4
71837 Burton		
Future Site (245-150-054)	\$1,233,415	\$12
	, , , , ,	
Burton TOTAL:		\$12
Barton 1017/L.		Ψ.Ξ
75325 Farmersville Unified		
Future Middle 053 (129-010-11)	\$262,781	\$2
Future Middle 053 (129-010-11)  Future Middle 054 (129-010-054)	\$111,704	\$2 \$1
Future Middle 055 (129-010-055)	\$257,091	\$2
Future Middle 056 (129-010-056)	\$257,091	\$2
Future Middle 057 (129-010-057)	\$246,263	\$2
Future Middle 058 (129-010-058)	\$175,119	\$1
Future Middle 059 (129-010-059)	\$111,704	\$1
Future Middle 060 (50000)	\$111,704	\$1
Future Middle 061 (129-010-061)	\$111,704	\$1
Farmersville Unified TOTAL:		\$16
71944 Hope Elementary	#205.440	0.0
Orange Grove Site (303-060-011-000)	\$335,112	\$3
Hope Elementary TOTAL:		\$3
75523 Porterville Unified		
K-8 Grammar School (254-010-014,049)	\$1,994,716	\$19
Porterville Unified TOTAL:		\$19
72090 Rockford Elementary		
Rockford School (240-150-19)	\$962,466	\$9
Rockford School 8 Acres (236-150-010-000)	\$261,238	\$2
Rockford Elementary TOTAL:		\$12
72132 Springville Union Elementary		
Springville Elementary (18/28454019)	\$835,418	\$8
Springville Union Elementary TC	DTAL:	\$8
72231 Tulare City Elementary		
Cottonwood Property (184100009000)	\$3,259,531	\$32
Seminole/morrison Property (172-010-037)	\$1,559,871	\$15
· · · · · · · · · · · · · · · · · · ·	<del>                                     </del>	* *

# COUNTY

DISTRICT	A0050055 \	ANIMILIAL DAYARNIT
SITE	ASSESSED VALUE	ANNUAL PAYMENT
Tulare City Elementary TOT	AL:	\$48,19
72256 Visalia Unified		
Giddings/ferguson (090-300-032-000)	\$616,128	\$6,16
Houston/road 152 (103-040-040-000)	\$691,427	\$6,91
Lovers Lane (127-010-044-000)	\$581,727	\$5,817
Lovers Lane/mill Creek (098-070-035-000)	\$1,671,667	\$16,717
Marcin Court (085-540-019-000)	\$298,148	\$2,98
Visalia Unified TOTAL:		\$38,590
T. Law COUNTY TOTAL		
Tulare COUNTY TOTAL:		\$165,237
Tuolumne		
72348 Columbia Union Elementary		
Middle School Site (unnamed) (33-090-01)	\$1,213,255	\$12,133
Springfield Community Day School (033-090-04-00)	\$488,758	\$4,888
Springheid Cerminality Day Cericer (CCC CCC CT CC)	¥ 100,100	φ 1,000
Columbia Union Elementary	TOTAL	\$17,021
Solumbia Official Elementary	101712.	¥11,521
72389 Sonora Union High		
East Sonora (Unknown)	\$6,277,147	\$62,771
Luci Solicia (Silatowii)	ΨΘ,Σ11,111	
Sonora Union High TOTAL:		\$62,771
Solicia Gilloli Figir Fo IVILE.		Ψ02;111
Tuolumne COUNTY TOTA	1.	\$79,792
Tuoluliilo GGGHTI TGTA	<u>-</u> .	Ψ10,102
Ventura		
72538 Oxnard Elementary		
Doris Patterson K-8 (183-0-070-090)	\$13,436,915	\$134,369
2 15 1 70711		
Oxnard Elementary TOTAL:		\$134,369
70000 0 1 5 1 11 15 1		
76828 Santa Paula Unified	40 700 000	407.000
1208 Grant Line Farm (101-0-330-025)	\$2,788,620	\$27,886
31 Palm Court (100-0-154-125)	\$625,176	\$6,252
34 Palm Court (100-0-154-095)	\$619,092	\$6,191
36 Palm Court (Unknown)	\$540,614	\$5,406
0 1 5 1 11 15 1 70 71		
Santa Paula Unified TOTAL	:	\$45,735
72603 Simi Valley Unified		
Walnut Grove Elementary (638-03-19)	\$7,038,300	\$70,383
Simi Valley Unified TOTAL:		\$70,383
72611 Somis Union Elementary		
Somis Elementary (new) (156-0-180-455)	\$1,685,521	\$16,855
Johns Elementary (New) (130-0-100-433)	φ1,000,021	\$10,000
Somis Union Elementary TC	ΤΔΙ ·	 \$16,855
Johns Official Liefflettary TC	/ I / \L.	155

DISTRICT				
SITE			ASSESSED VALUE	ANNUAL PAYMENT
	entura Unified		44.000.040	*10.50
	er Ranch (063-0-1310045)		\$1,850,617	\$18,500
	ett Site (131-0-060-015) den Estate (Unknown)		\$1,141,739 \$1,044,847	\$11,417
Sudi	den Estate (Unknown)		\$1,044,847	\$10,448 
	Ventura	Unified TOTAL:		\$40,371
	Ventura	a COUNTY TOTAL:		 \$307,713
	Toman			<del>, , , , , , , , , , , , , , , , , , , </del>
Yolo				
72694 V	/ashington Unified			
	en Acres (Unknown)		\$3,246,036	\$32,460
	Washin	gton Unified TOTAL:		\$32,460
72702 W	/inters Joint Unified			
	fskill High (0103-220-030)		\$104,158	\$1,042
			. ,	
	Winters	Joint Unified TOTAL:		\$1,042
	Volo Ci	DUNTY TOTAL:		 \$33,502
	1010 C	JUNIT IOTAL.		φ33,30Z
Yuba				
72736 M	larysville Joint Unified			
	monton Smartsville (021-150	-063)	\$1,314,403	\$13,144
	dows (014-300-070-000)		\$8,548,772	\$85,488
	Dobbins School (Unknown)		\$333,235	\$3,332
Oreg	gon House School Site (Unkn		\$361,696	\$3,617
W. 7	. Ellis Continuation High (Un	known)	\$119,073	\$1,191
Whe	eler Ranch (014-860-007)		\$803,308	\$8,033
	Marysvi	lle Joint Unified TOTAL:		<del></del> \$114,805
	Yuba C	OUNTY TOTAL:		\$114,805
	GRANI	O TOTAL		\$8,795,244

# WAIVERS OF ASSESSMENT OF FEES FOR UNUSED SCHOOL SITES **2023/2024 FISCAL YEAR**

COUNTY	CDS#	District	Site	Parcel Number(s)	Fee Waived - Reason
AMADOR	73981	Amador County Unified	Drytown	No parcel # reported	Community Use
AMADOR	73981	Amador County Unified	Shenandoah	No parcel # reported	Community Use
AMADOR	73981	Amador County Unified	Willow Springs	No parcel # reported	Community Use
BUTTE	61424	Chico Unified	Canyon View High	002-190-021-000	Community Use
BUTTE	61424	Chico Unified	Henshaw	042-020-019	Community Use
BUTTE	75507	Gridley Unified	Randolph Property	No parcel # reported	Community Use
BUTTE	75507	Gridley Unified	Randolph Property - B	010-270-012	Community Use
CALAVERAS	61572	Mark Twain Union Elementary	Fourth Crossing School	052-004-025	Below Minimun (\$10,286)
CALAVERAS	61580	Vallecito Union Elementary	Sanders Lane	30-015-022	Community Use
CONTRA COSTA	61655	Brentwood Union	Fourth Middle School	018-100-040	Community Use
CONTRA COSTA	61721	Liberty Union High	New High #4	018-310-011-4	Leased to Tenant
CONTRA COSTA	61762	Oakley Union Elementary	East Cypress Elementary	032-020-006-6	Community Use
CONTRA COSTA	61762	Oakley Union Elementary	Zocchi/Marsh Middle School	034-190-002/003	Community Use
DEL NORTE	61820	Del Norte County Unified	Pacific Shores	No parcel # reported	Below Minimum (\$7,762)
FRESNO	62117	Clovis Unified	Minnewawa and International	580-080-02S	Will be used within 3 years
FRESNO	62117	Clovis Unified	Minnewawa and Perrin	No parcel # reported	Leased to Tenant
HUMBOLDT	62679	Arcata Elementary	Westwood Site	505-151-07	Leased to Tenant
HUMBOLDT	75515	Eureka City Unified	Jacobs Education Center	9-101-018, 9-111	Community Use
IMPERIAL	63115	Central Union High	McCabe Rd & Pitzer Rd	054-140-001	Community Use
IMPERIAL	10132	Imperial County Office of Education	80 Acre Parcel	054-510-001	Leased to Tenant
KERN	63693	Norris	Unnamed Elementary #6 (Partial)	492-090-57	Leased to Tenant
KERN	63792	Standard Elementary	New Site	No parcel # reported	Community Use
KINGS	63875	Armona Union Elementary	Neves Donation	018-490-031	Community Use
LASSEN	64089	Big Valley Joint Unified	Big Valley Primary	018-270-23	Community Use
LASSEN	64204	Westwood Unified	Westwood Community Park	123-090-6711	Community Use
LASSEN	64204	Westwood Unified	Westwood Senior Center	125-173-0411	Community Use
LOS ANGELES	64378	Charter Oak Unified	Palm View School	8428-16-907	Community Use

Page 1 of 11 157

# WAIVERS OF ASSESSMENT OF FEES FOR UNUSED SCHOOL SITES **2023/2024 FISCAL YEAR**

COUNTY	CDS#	District	Site	Parcel Number(s)	Fee Waived - Reason
LOS ANGELES	64378	Charter Oak Unified	Ruddock School	8940-65-12	Community Use
LOS ANGELES	73437	Compton Unified	Marshall King	No parcel # reported	Community Use
LOS ANGELES	64477	Eastside Union	Grange Property	3307-005-901-900	Below Minimum (\$39,871)
LOS ANGELES	64527	El Rancho Unified	Maizeland	6368-006-900	Community Use
LOS ANGELES	64527	El Rancho Unified	Obregon Eugene A	8123-001-909	Leased to Tenant
LOS ANGELES	64527	El Rancho Unified	Pio Pico Elementary	5272-018-900	Community Use
LOS ANGELES	73445	Hacienda La Puente Unified	Hillgrove Elementary	8217-032-901	Below Minimum (\$53,918)
LOS ANGELES	64659	La Canada Unified	Foothill Intermediate School	No parcel # reported	Leased to Tenant
LOS ANGELES	64659	La Canada Unified	Oak Grove	No parcel # reported	Leased to Tenant
LOS ANGELES	64717	Little Lake City Elementary	Gettysburg (District Office)	No parcel # reported	Leased to Tenant
LOS ANGELES	64766	Lowell Joint Elementary	Starbuck	No parcel # reported	Community Use
LOS ANGELES	75333	Manhattan Beach Unified	Polliwag Pond	4165-007-902	Community Use
LOS ANGELES	64840	Norwalk-La Mirada Unified	Hoxie	8021-029-903	Leased to Tenant
LOS ANGELES	64840	Norwalk-La Mirada Unified	Kling	8038-028-90123	Leased to Tenant
LOS ANGELES	64840	Norwalk-La Mirada Unified	Rancho	8061-035-900	Leased to Tenant
LOS ANGELES	64865	Palos Verdes Peninsula Unified	Campo Verde	No parcel # reported	Community Use
LOS ANGELES	64865	Palos Verdes Peninsula Unified	Portugese Bend	No parcel # reported	Community Use
LOS ANGELES	64881	Pasadena Unified	Linda Vista	No parcel # reported	Community Use
LOS ANGELES	64980	Santa Monica-Malibu Unified	9th and Colorado	No parcel # reported	Leased to Tenant
LOS ANGELES	64980	Santa Monica-Malibu Unified	Guest Quarters - A	No parcel # reported	Leased to Tenant
LOS ANGELES	64980	Santa Monica-Malibu Unified	Guest Quarters - B	No parcel # reported	Leased to Tenant
LOS ANGELES	64980	Santa Monica-Malibu Unified	Malibu Canyon Road	No parcel # reported	Community Use
LOS ANGELES	65029	South Pasadena Unified	Oneonta	No parcel # reported	Community Use
MARIN	65391	Mill Valley Elementary	Alto	No parcel # reported	Leased to Tenant
MARIN	65391	Mill Valley Elementary	Homestead	No parcel # reported	Leased to Tenant
MARIN	65318	Miller Creek Elementary	Don Timoteo	175-060-01	Leased to Tenant
MARIN	65318	Miller Creek Elementary	Lucas Valley	164-022-10	Leased to Tenant

Page 2 of 11 158

# WAIVERS OF ASSESSMENT OF FEES FOR UNUSED SCHOOL SITES **2023/2024 FISCAL YEAR**

COUNTY	CDS#	District	Site	Parcel Number(s)	Fee Waived - Reason
MARIN	65318	Miller Creek Elementary	Santa Margarita	165-021-07	Leased to Tenant
MARIN	65482	Tamalpais Union High	Bolinas Site	No parcel # reported	Community Use
MARIN	65482	Tamalpais Union High	San Geronimo Site	No parcel # reported	Community Use
MARIPOSA	65532	Mariposa County Unified	Spring Hill High and Cont.	012-180-013	Below Minimum (\$27,432)
MENDOCINO	65557	Arena Union Elementary	Bower	145-091-X 10	Basic Aid
MENDOCINO	65557	Arena Union Elementary	Halliday	No parcel # reported	Basic Aid
MENDOCINO	65557	Arena Union Elementary	Oakridge	No parcel # reported	Basic Aid
MENDOCINO	65581	Mendocino Unified	Old Grammer School Rec Center	119-140-19	Basic Aid
MONO	73692	Mammoth Unified	Hilton Creek	No parcel # reported	Community Use
MONTEREY	65961	Alisal Union	New Elementary #12	153-097-006	Leased to Tenant
MONTEREY	65961	Alisal Union	New Elementary #14	153-101-015	Leased to Tenant
MONTEREY	65987	Carmel Unified	Bay	243-061-008	Basic Aid
MONTEREY	65987	Carmel Unified	Holt Site	416-028-03	Basic Aid
MONTEREY	65987	Carmel Unified	Robinson Canyon Road	No parcel # reported	Basic Aid
MONTEREY	66183	San Lucas Union Elementary	Lot 2	231-037-02	Below Minimum (\$28,570)
MONTEREY	66183	San Lucas Union Elementary	Lots 3 & 4	231-037-02	Below Minimum (\$57,158)
MONTEREY	66183	San Lucas Union Elementary	Lots 13 & 15	231-038-11	Below Minimum (\$28,570)
NEVADA	66340	Nevada City	Nevada City Elementary	05-370-01	Community Use
NEVADA	66340	Nevada City	Gold Run Elementary	005-230-029-000	Community Use
ORANGE	66472	Centralia Elementary	Villa Anaheim	135-211-27	Leased to Tenant
ORANGE	66472	Centralia Elementary	Orange County Head Start	263-391-01	Community Use
ORANGE	66472	Centralia Elementary	Speech Language Development	260-051-06	Leased to Tenant
ORANGE	66472	Centralia Elementary	Carl's Jr	262-081-06	Leased to Tenant
ORANGE	66472	Centralia Elementary	Walter Knott Education Center	135-011-02	Community Use
ORANGE	66480	Cypress Elementary	Cawthon (Robert C.)	242-332-01	Leased to Tenant
ORANGE	66480	Cypress Elementary	Damron School	241-056-01	Leased to Tenant
ORANGE	66613	Ocean View Elementary	Crest View	112-060-1-55	Leased to Tenant

Page 3 of 11 159

# WAIVERS OF ASSESSMENT OF FEES FOR UNUSED SCHOOL SITES **2023/2024 FISCAL YEAR**

COUNTY	CDS#	District	Site	Parcel Number(s)	Fee Waived - Reason
ORANGE	66613	Ocean View Elementary	Glen View	145-422-19	Child Care Program
ORANGE	66613	Ocean View Elementary	Haven View	106-180-8	Community Use
ORANGE	66612	Ocean View Elementary	Lark View	110-354-01	Community Use
ORANGE	66613	Ocean View Elementary	Meadow View	146-181-01	Child Care Program
ORANGE	66613	Ocean View Elementary	Park View	142-441-28	Community Use
ORANGE	66613	Ocean View Elementary	Rancho View	107-100-52	Leased to Tenant
ORANGE	66613	Ocean View Elementary	Robinwood	145-042-24	Community Use
ORANGE	66621	Orange Unified	Peralta	No parcel # reported	Community Use
ORANGE	66670	Santa Ana Unified	McKinley	No parcel # reported	Community Use
PLACER	66761	Ackerman Elementary	Bowman	052-170-069	Community Use
PLACER	66761	Ackerman Elementary	Bowman Elementary	053-090-024	Community Use
PLACER	66795	Colfax Elemenary	Iowa Hill School	064-210-046-000	Below Minimum (\$58,780)
RIVERSIDE	73676	Coachella Valley Unified	Future North Shore	721-110-001	Will be used within 2 years
RIVERSIDE	67215	Riverside Unified	Victoria/Central	No parcel # reported	Attempted To Sale
SAN BERNARDINO	73957	Snowline Joint Unified	Property on Bellflower & Luna	3096-341-06	Below Minimum (\$55,981)
SAN BERNARDINO	67918	Victor Elementary	8th Street Lot	478-213-11	Below Minimum (\$45,600)
SAN BERNARDINO	67918	Victor Elementary	Additional Land - M&O	0477-173-04	Below Minimum (\$16,148)
SAN DIEGO	67983	Borrego Springs Unified	Ocotillo Wells	No parcel # reported	Below Minimum (\$17,440)
SAN DIEGO	76851	Bonsall Unified	Grid Rd.	124-340-3400	Community Use
SAN DIEGO	67991	Cajon Valley Union Elementary	Chase/Jamacha	No parcel # reported	Leased to Tenant
SAN DIEGO	68031	Coronado Unified	Glorietta Bay Property	760-215-22	Leased to Tenant
SAN DIEGO	68049	Dehesa	Land Locked Razooky Property	520-020-008-00	Below Minimum (\$5,758)
SAN DIEGO	68312	Rancho Santa Fe Elementary	17017 Mimosa RSF	No parcel # reported	Basic Aid
SAN DIEGO	68338	San Diego Unified	Bay Terraces #6	589-020-31	Child Care
SAN DIEGO	68338	San Diego Unified	Decatur	352-460-08	Leased to Tenant
SAN DIEGO	68338	San Diego Unified	Grantville	461-030-33	Leased to Tenant
SAN DIEGO	68338	San Diego Unified	Marcy	670-100-01	Leased to Tenant

Page 4 of 11 160

# WAIVERS OF ASSESSMENT OF FEES FOR UNUSED SCHOOL SITES **2023/2024 FISCAL YEAR**

COUNTY	CDS#	District	Site	Parcel Number(s)	Fee Waived - Reason
SAN DIEGO	68338	San Diego Unified	River Bank Plaza	433-251-08	Leased to Tenant
SAN DIEGO	68338	San Diego Unified	Scripps	346-531-01	Leased to Tenant
SAN DIEGO	75614	Valley Center-Pauma	Cole Grade Road	No parcel # reported	Child Care
SAN FRANCISCO	68478	San Francisco Unified	5th and Market	No parcel # reported	Leased to Tenant
SAN FRANCISCO	68478	San Francisco Unified	251 18th Ave.	No parcel # reported	Community Use
SAN FRANCISCO	68478	San Francisco Unified	701 Frederick St.	No parcel # reported	Leased to Tenant
SAN FRANCISCO	68478	San Francisco Unified	1155 Page St.	No parcel # reported	Leased to Tenant
SAN FRANCISCO	68478	San Francisco Unified	1440 Harrison St.	No parcel # reported	Leased to Tenant
SAN FRANCISCO	68478	San Francisco Unified	Sir Francis Drake Annex	No parcel # reported	Community Use
SAN FRANCISCO	68478	San Francisco Unified	7th and Lawton	No parcel # reported	Community Use
SAN FRANCISCO	68478	San Francisco Unified	741 30th Ave.	No parcel # reported	Community Use
SAN JOAQUIN	68593	Manteca Unified	Ethel Allen	191-340-02	Community Use
SAN JOAQUIN	68593	Manteca Unified	Lathrop Annex	196-240-18	Community Use
SAN JOAQUIN	68593	Manteca Unified	Rustic	226-020-30	Community Use
SAN JOAQUIN	68593	Manteca Unified	South Manteca High	226-100-05	Community Use
SAN JOAQUIN	68593	Manteca Unified	Tara School Site	No parcel # reported	Community Use
SAN LUIS OBISPO	68759	Lucia Mar Unified	Hidden Oaks	047-132-016	Community Use
SAN LUIS OBISPO	68809	San Luis Costal Unified	Avila School	76-221-03-990	Basic Aid
SAN LUIS OBISPO	68809	San Luis Costal Unified	East Santa Fe School	76-061-02-000	Basic Aid
SAN LUIS OBISPO	68809	San Luis Costal Unified	Morro - 1130 Napa Avenue	068-280-068	Basic Aid
SAN LUIS OBISPO	68809	San Luis Costal Unified	Sunnyside - 880 Manzanita Drive	074-330-001	Basic Aid
SAN MATEO	68924	Jefferson Union High	Serramonte High	091211160-300	Community Use
SAN MATEO	68957	Las Lomitas Elementary	Ladera	No parcel # reported	Basic Aid
SAN MATEO	68957	Las Lomitas Elementary	La Loma	No parcel # reported	Basic Aid
SAN MATEO	68973	Millbrae	Glen Oaks	No parcel # reported	Child Care Program
SAN MATEO	68999	Ravenswood City Elementary	Flood (James) Elementary	No parcel # reported	Leased to Tenant
SANTA BARBARA	69195	Goleta Union Elementary	El Rancho	79-120-04	Child Care Program

Page 5 of 11 161

### **ATTACHMENT C**

### WAIVERS OF ASSESSMENT OF FEES FOR UNUSED SCHOOL SITES **2023/2024 FISCAL YEAR**

COUNTY	CDS#	District	Site	Parcel Number(s)	Fee Waived - Reason
SANTA BARBARA	69195	Goleta Union Elementary	Vacant Property	73-090-026	Leased to Tenant
SANTA BARBARA	76786	Santa Barbara Unified	Happy Canyon	145-070-16	Community Use
SANTA BARBARA	76786	Santa Barbara Unified	Hidden Valley	No parcel # reported	Community Use
SANTA BARBARA	76786	Santa Barbara Unified	Tatum Property	065-040-026	Community Use
SANTA BARBARA	69344	Vista Del Mar Union Elementary	Adjoining Vista Del Mar	No parcel # reported	Basic Aid
SANTA CLARA	69377	Berryessa Union Elementary	Birchwood	No parcel # reported	Leased to Tenant
SANTA CLARA	69377	Berryessa Union Elementary	Mabury	No parcel # reported	Community Use
SANTA CLARA	69393	Campbell Union Elementary	Dover	28812075	Leased to Tenant
SANTA CLARA	69393	Campbell Union Elementary	Hamilton	30505034	Leased to Tenant
SANTA CLARA	69393	Campbell Union Elementary	Hazelwood	405-30-005	Leased to Tenant
SANTA CLARA	69419	Cupertino Union	D. W. Luther	29629023	Leased to Tenant
SANTA CLARA	69419	Cupertino Union	Montebello	351-24-011	Community Use
SANTA CLARA	69419	Cupertino Union	Serra	32326001	Leased to Tenant
SANTA CLARA	69518	Los Altos Elementary	Eastbrook	No parcel # reported	Leased to Tenant
SANTA CLARA	69518	Los Altos Elementary	San Antonio	148-22-009	Will Be Used In 3 Years
SANTA CLARA	69534	Los Gatos-Saratoga Joint Union High	809 University Avenue	No parcel # reported	Leased to Tenant
SANTA CLARA	73387	Milpitas Unified	Air Point Site	AIR-6A	Leased to Tenant
SANTA CLARA	73387	Milpitas Unified	Murphy	No parcel # reported	Leased to Tenant
SANTA CLARA	73387	Milpitas Unified	Topham	No parcel # reported	Leased to Tenant
SANTA CLARA	69575	Moreland Elementary	Amber Drive	299-05-016	Leased to Tenant
SANTA CLARA	69575	Moreland Elementary	Coventry	307-510-10	Leased to Tenant
SANTA CLARA	69575	Moreland Elementary	Easterbrook	381-15-003	Leased to Tenant
SANTA CLARA	69575	Moreland Elementary	Phelan	37004-37005	Leased to Tenant
SANTA CLARA	69575	Moreland Elementary	Strawberry Park	299-37-004	Leased to Tenant
SANTA CLARA	69591	Mountain View-Whisman Elementary	O. J. Cooper	197-32-001-00	Community Use
SANTA CLARA	69591	Mountain View-Whisman Elementary	Whisman	160-23-005	Community Use
SANTA CLARA	69625	Oak Grove Elementary	Blossom Valley	689-28-005	Leased to Tenant

Page 6 of 11 162

### **ATTACHMENT C**

### WAIVERS OF ASSESSMENT OF FEES FOR UNUSED SCHOOL SITES **2023/2024 FISCAL YEAR**

COUNTY	CDS#	District	Site	Parcel Number(s)	Fee Waived - Reason
SANTA CLARA	69625	Oak Grove Elementary	Dickinson	No parcel # reported	Leased to Tenant
SANTA CLARA	69625	Oak Grove Elementary	Glider Elementary	689-08-001	Attempted To Sale
SANTA CLARA	69625	Oak Grove Elementary	Miner (George) Elementary	692-17-022	Community Use
SANTA CLARA	69625	Oak Grove Elementary	San Anselmo	704-30-055	Leased to Tenant
SANTA CLARA	69666	San Jose Unified	Allen Elementary	No parcel # reported	Community Use
SANTA CLARA	69666	San Jose Unified	Hacienda Elementary	701-32-006	Community Use
SANTA CLARA	69666	San Jose Unified	Henderson Elementary	701-07-016	Community Use
SANTA CLARA	69666	San Jose Unified	Randol Elementary	No parcel # reported	Community Use
SANTA CLARA	69674	Santa Clara Unified	LC Curtis Intermediate	290-23-088	Community Use
SANTA CLARA	69674	Santa Clara Unified	Martison	097-08-053	Community Use
SANTA CLARA	69674	Santa Clara Unified	Monticello Elementary	216-25-004	Community Use
SANTA CLARA	69708	Union Elementary	Athenour School	569-27-016	Leased to Tenant
SANTA CLARA	69708	Union Elementary	Cinnabar School	No parcel # reported	Leased to Tenant
SANTA CLARA	69708	Union Elementary	DeVoss School	No parcel # reported	Leased to Tenant
SANTA CLARA	69708	Union Elementary	Howes School	No parcel # reported	Leased to Tenant
SANTA CLARA	69708	Union Elementary	Lone Hill School	419-39-026	Leased to Tenant
SANTA CLARA	69708	Union Elementary	Mirassou School	No parcel # reported	Leased to Tenant
SANTA CLARA	69708	Union Elementary	Ross School	No parcel # reported	Leased to Tenant
SHASTA	75267	Gateway Unified	Lake Shasta Dam blvd	006-890-005-000	Below Minimum (\$10,186)
SISKIYOU	70292	Forks of Salmon Elementary	Old Sch. On Forest Serv.	No parcel # reported	Below Minimum (\$35,826)
SOLANO	70524	Benicia Unified	Mills	0088-152-030	Community Use
SOLANO	70581	Vallejo City Unified	Hiddenbrooke	No parcel # reported	Community Use
SOLANO	70581	Vallejo City Unified	Grant School Annex	No parcel # reported	Community Use
SONOMA	73882	Cotati-Rohnert Park Unified	El Camino High (Labath)	143-040-082	Community Use
SONOMA	73882	Cotati-Rohnert Park Unified	Sequoia & Hayes	045-253-06-160-513	Community Use
STANISLAUS	71100	Hickman Community Charter	Expansion Site	No parcel # reported	Community Use
STANISLAUS	75564	Oakdale Joint Unified	Ackley Circle	64-62-20	Community Use

Page 7 of 11 163

### ATTACHMENT C

### WAIVERS OF ASSESSMENT OF FEES FOR UNUSED SCHOOL SITES **2023/2024 FISCAL YEAR**

COUNTY	CDS#	District	Site	Parcel Number(s)	Fee Waived - Reason
STANISLAUS	71217	Patterson Joint Unified	New Elementary School	021-020-038	Community Use
STANISLAUS	71266	Salida Union Elementary	River Ranch Educational Park	136-08-16-813	Community Use
TEHAMA	71472	Antelope Elementary	Berrendos Middle School	039-160-26	Community Use
TEHAMA	71522	Evergreen Union Elementary	Bowman Road & Hooker Creek Road	004-180-54	Community Use
TEHAMA	71522	Evergreen Union Elementary	Evergreen Road Parcel	006-003-038	Community Use
VENTURA	73759	Conejo Valley Unified	Canada Site	592-0021-015	Community Use
VENTURA	73759	Conejo Valley Unified	Capitan Site	682-0160-015	Community Use
VENTURA	73759	Conejo Valley Unified	Triunfo	696-0340-015	Leased to Tenant
VENTURA	73940	Moorpark	Community High	513-0-060-135	Community Use
VENTURA	72553	Pleasant Valley	Los Primeros Elementary	162-0-070-270	Community Use
VENTURA	72603	Simi Valley Unified	Arcane	640-21-44	Leased to Tenant
VENTURA	72603	Simi Valley Unified	Walnut Grove	638-03-19	Leased to Tenant
YOLO	72678	Davis Joint Unified	Wildhorse Property	071-140-17	Community Use
YOLO	72686	Esparto Unified	Parker Athletic Field	49-160-08	Community Use

Page 8 of 11 164

### ATTACHMENT D

# REDUCTION OF FEES FOR UNUSED SCHOOL SITES 2023/2024 FISCAL YEAR

COUNTY	CDS#	District	Site	Parcel Number	Reduce Fee - Reason
FRESNO	75408	Riverdale Joint Unified	32 Acres	053-130-16T	Debt Service

Page 9 of 11 165

### **ATTACHMENT E**

### ADDED UNUSED SCHOOL SITES **2023/2024 FISCAL YEAR**

COUNTY	CDS#	District	Site	Parcel Number(s)	Add Site - Reason
NEVADA	66340	Nevada City	Gold Run Elementary	005-230-029-000	Site Not Previously Reported
ORANGE	66472	Centralia Elementary	Carls Jr.	262-081-06	Site Not Previously Reported
ORANGE	66472	Centralia Elementary	Orange County Head Start	263-391-01	Site Not Previously Reported
ORANGE	66472	Centralia Elementary	Speech Language Development	260-051-06	Site Not Previously Reported
ORANGE	66472	Centralia Elementary	Villa Anaheim	135-211-27	Site Not Previously Reported
ORANGE	66472	Centralia Elementary	Walter Knott Education Center	135-011-02	Site Not Previously Reported
ORANGE	66613	Ocean View Elementary	Larkview	110-354-01	Site Not Previously Reported
ORANGE	66613	Ocean View Elementary	Sun View	142-111-04	No Longer Qualifies As Used
PLACER	66845	Loomis Union Elementary	Sierra College and Bankhead	030-100-029	Site Newly Acquired
RIVERSIDE	67124	Moreno Valley Unified	Alessandro West	479-230-018	Site Newly Acquired
RIVERSIDE	67124	Moreno Valley Unified	Alessandro East	479-230-027	Site Newly Acquired
RIVERSIDE	67215	Riverside Unified	19111 Krameria	266-130-009	Site Newly Acquired
RIVERSIDE	67215	Riverside Unified	Eastside - 2993 14th St. (C11)	211-233-018	Site Newly Acquired
SAN JOAQUIN	68593	Manteca Unified	Nile Garden Annex	226-070-010	Site Newly Acquired
SANTA BARBARA	69195	Goleta Union Elementary	Vacant Property (Phelps Rd.)	73-090-026	Site Not Previously Reported
STANISLAUS	71217	Patterson Joint Unified	Hartley School	047-030-063-000	Site Not Previously Reported
STANISLAUS	71217	Patterson Joint Unified	Zacharias	021-020-038-000	Site Not Previously Reported
VENTURA	73759	Conejo Valley Unified	Rancho Coneja-703	667-0-060-575	Site Newly Acquired
VENTURA	72652	Ventura Unified	Washington School	073-0-191-130	Site Not Previously Reported

Page 10 of 11 166

### ATTACHMENT F

# DELETED UNUSED SCHOOL SITES 2023/2024 FISCAL YEAR

COUNTY	CDS#	District	Site	Parcel Number(s)	Delete Site - Reason
KERN	63529	Kern High School	Mira Monte Expansion	173-240-17	Used for school purposes
MARIN	75002	Ross Valley	Deer Park Elementary	No parcel # reported	Site was sold
MODOC	65896	Surprise Valley Joint Unified	Surprise Valley Elementary	No parcel # reported	Used for school purposes
NAPA	66266	Napa Valley Unified	Yountville Elementary	No parcel # reported	Site was sold
NAPA	66266	Napa Valley Unified	Carneros Elementary	No parcel # reported	Site was sold
NEVADA	66340	Nevada City	Nevada City Charter	05-370-12	Used for school purposes
ORANGE	66431	Anaheim Union High	Anaheim High	255-033-07	Used for school purposes
RIVERSIDE	67215	Riverside Unified	Casa Blanca	230-360-001	Construction of school facilities
RIVERSIDE	67215	Riverside Unified	Hawthorne Elementary	233-180-007	Used for school purposes
RIVERSIDE	67215	Riverside Unified	Longfellow 2210	211-143-008	Used for school purposes
RIVERSIDE	67215	Riverside Unified	Longfellow 2226	211-143-007	Used for school purposes
RIVERSIDE	67231	Romoland Elementary	Monument Ranch	330-160-150	Construction of school facilities
SOLANO	70581	Vallejo City Unified	Beverly Hills Elementary	No parcel # reported	Site was sold
SOLANO	70581	Vallejo City Unified	Farragut	No parcel # reported	Used for school purposes
SONOMA	70722	Guerneville Elementary	14520 Armstrong Woods Rd.	070-010-0019	Used for school purposes
TEHAMA	71472	Antelope Elementary	Manton Elementary	No parcel # reported	Site was sold
TUOLUMNE	72355	Curtis Creek Elementary	Sullivan Creek	43-162-02	Used for school purposes
YUBA	72769	Wheatland Union High	Plumas Lake High	016-350-023	Used for school purposes

Page 11 of 11 167

### REPORT OF THE EXECUTIVE OFFICER State Allocation Board Meeting, December 3, 2024

### WAIVERS OF THE SUBSTANTIAL ENROLLMENT REQUIREMENT

### **PURPOSE OF REPORT**

To present a request to waive the substantial enrollment requirement and subsequent increase in district building capacity under the School Facility Program (SFP).

### **DESCRIPTION**

The school district listed on the Attachment has been reviewed by the State Allocation Board (Board) Waiver and Review Committee (Committee) and found to meet the requirements of the Board to receive a waiver from the adjustment to the existing school building capacity. The policy basis for each waiver is contained in the "waiver code" on the Attachment. The Committee recommends approval of the waiver request.

### <u>AUTHORITY</u>

### **Education Code Section 17017.7(c)**

(c) "Substantial enrollment," for the purposes of this section, means enrollment of at least 30 percent of district pupils in kindergarten and grades 1 to 6, inclusive, or 40 percent of pupils in kindergarten and grades 1 to 12, inclusive, in the high school attendance area for which the school district is applying for new facilities. The calculation set forth in this subdivision, as to a self-certifying district, shall be made by the district, in accordance with any standards governing that calculation that are adopted by the board. The calculation shall be certified by the district to the board and used by the board for the purposes of this section. The self-certifying district shall maintain documentation of the calculation as may be required by the board, and the calculation shall be subject to subsequent audit as the board may direct. If a self-certifying district is found by the board to have materially misrepresented its pupil enrollment pursuant to this subdivision, the board may impose either or both of the penalties set forth in paragraphs (1) and (2) of subdivision (b) of Section 17041.2, in accordance with that section.

### SFP Regulation Section 1859.35. Calculation of Existing School Building Capacity.

The district's existing school building capacity shall be determined by totaling the amount calculated in (a) and (b).

(a) With the exception of classrooms for Special Day Class pupils for which the multiplier is indicated on the Form SAB 50-02, multiply the number of available classrooms in the district, the HSAA or the Super HSAA by the following: 25 for each K-6 classroom and 27 for each 7-12 classroom. Available classrooms shall be determined by the reduction of classrooms identified in Section 1859.32 from the gross classroom inventory prepared pursuant to Section 1859.31 and the inclusion of portable classrooms as provided pursuant to Education Code Section 17071.30 (a) or (b). (b) Multiply the K-6 pupil capacity of the elementary district, the unified district, the HSAA or the Super HSAA in a unified district as determined by the results of the calculations in (a) at the time of the initial determination of eligibility by six percent. When the elementary or unified district meets the Substantial Enrollment Requirement (SER) or qualifies for a waiver of the SER authorized by Education Code Sections 17017.6 and 17017.7(c), the amount reported in (b) shall be zero. For High School Districts, the amount reported in (b) shall be zero.

### **BACKGROUND**

The SFP requires that the existing school building capacity of a district be adjusted using the Board's priority one requirements for funding as those requirements existed under the Lease-Purchase Program. The relevant priority one requirement at that time was that a district has thirty-percent of their K-6 enrollment attending schools operating on a year-round calendar or accepts an increase in capacity equal to six percent of the district's K-6 students. Districts that did not meet the Multi-Track Year-Round Education (MTYRE) requirement could request a waiver of the reduction if they could demonstrate that certain financial or educational hardships existed that prevented the district from operating MTYRE programs.

As the district capacity increases, the net eligibility available in the SFP decreases.

### STAFF ANALYSIS/STATEMENTS

The Board's Committee is comprised of the Field Representative of the California Department of Education's School Facilities and Transportation Services division. The Committee has reviewed the district's request and recommends the Board approve the request.

### **RECOMMENDATION**

Approve the request as shown on the Attachment.

### **ATTACHMENT**

### WAIVERS OF THE SUBSTANTIAL ENROLLMENT REQUIREMENT

### **Approval Code**

1. Approved Waiver: Insufficient Number of Pupils to Load Four Classrooms

DISTRICT WAIVER CODE LETTER DATE

Buttonwillow Union SW 10/02/2024

Elementary

### **Approval Codes**

1 = Insufficient number of pupils to load four classrooms

2 = ADA of 300 or less

3 = Meets YRE percentage requirements 17017.7 (c)

5 = High School District ADA of 1200 or fewer

6 = High School District met SER requirement, 17017.6

8 = Feasibility

9 = Denied

10 = Educational Hardship

11 = Financial Hardship

SW = SER Waiver

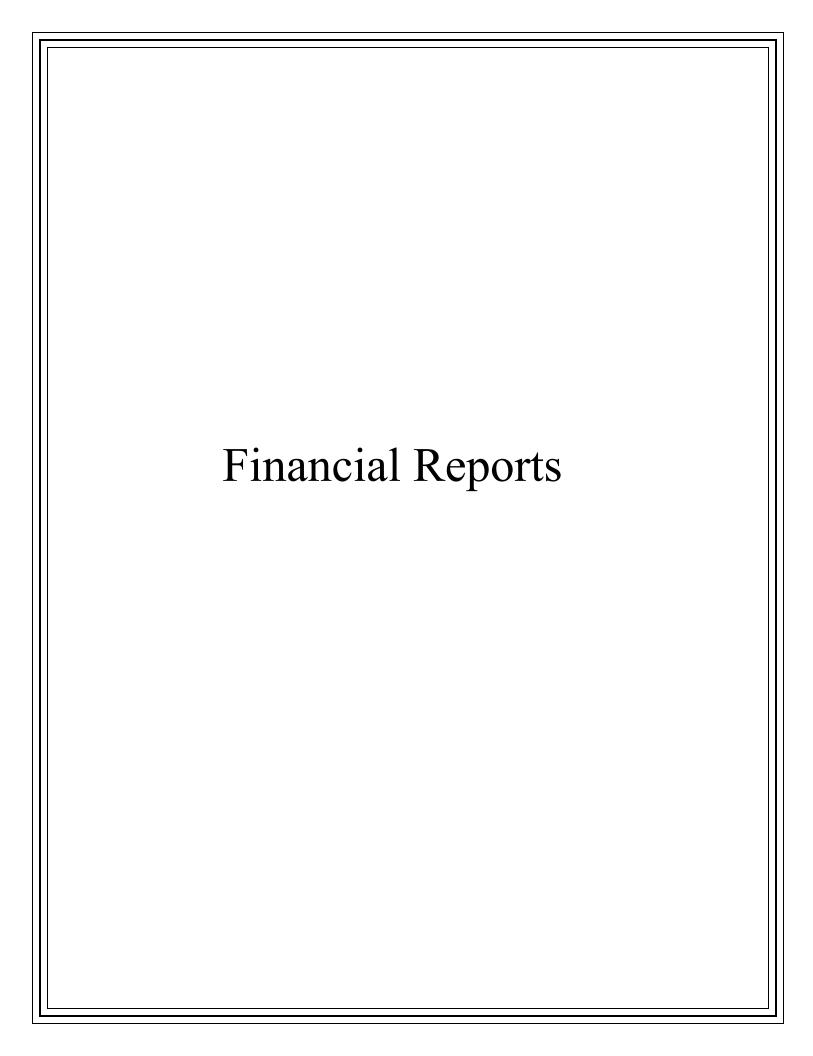
RW = Recertification of Waiver

S = SER Requirement

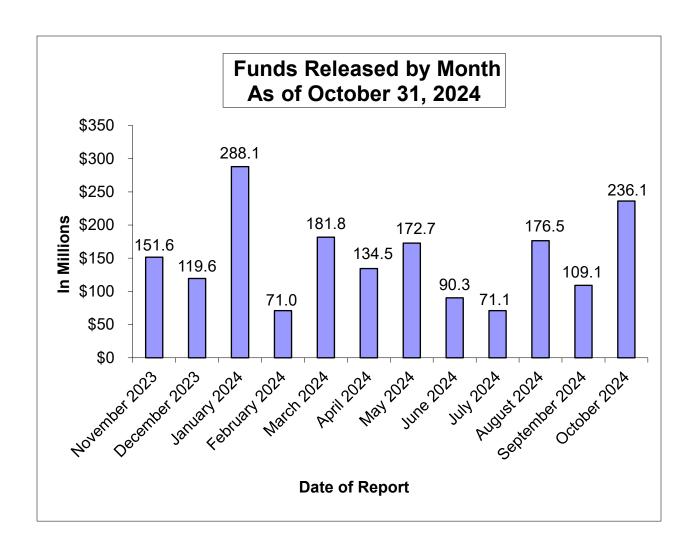
RS = Recertification of SER

SP = SER Partial

FS = Feasibility Study



### STATUS OF FUND RELEASES



### **SCHOOL FACILITY PROGRAM**

Available Funds (in Millions) As of December 03, 2024

	Prop. 2 - \$8.5 Billion - November 2024											
Program	Original Bond Allocation	Remaining Bond Authority as of October 23, 2024	Estimated Approvals for December 03, 2024	Special Items/PIF	Remaining Bond Authority as of December 03, 2024 (excludes Unfunded Approvals)	Accumulated Unfunded Approvals as of October 23, 2024	Estimated Unfunded Approvals for December 03, 2024	Special Items/PIF	Remaining Bond Authority as of December 03, 2024 (includes Unfunded Approvals)			
New Construction	\$3,300.0	c \$0.0			\$3,300.0			•	\$3,300.0			
Modernization	4,000.0	c 0.0			4,000.0				4,000.0			
Career Technical Education	600.0	0.0			600.0				600.0			
Charter School	600.0	0.0			600.0				600.0			
SUBTOTAL	\$8,500.0	D \$0.0	\$0.0	\$0.0	\$8,500.0	A \$0.0	\$0.0	\$0.0	\$8,500.0			

	AB 181 - Leroy F. Greene School Facilities Act of 1998											
Program	Original Bond Allocation	Remaining Bond Authority as of October 23, 2024	Estimated Approvals for December 03, 2024	Special Items/PIF	Remaining Bond Authority as of December 03, 2024 (excludes Unfunded Approvals)	Accumulated Unfunded Approvals as of October 23, 2024	Estimated Unfunded Approvals for December 03, 2024	Special Items/PIF	Remaining Bond Authority as of December 03, 2024 (includes Unfunded Approvals)			
General Fund FY 22/23	\$1,300.0	\$0.2	-\$0.2		\$0.0				\$0.0			
General Fund FY 23/24	1,960.5	339.5	-\$149.6		189.9				189.9			
SUBTOTAL	\$3,260.5	\$339.7	-\$149.8	\$0.0	\$189.9	A \$0.0	\$0.0	\$0.0	\$189.9			

	Prop. 51 - \$7 Billion - November 2016; General Fund - \$250 million - 2021/2022											
Program	Original Bond Allocation	Remaining Bond Authority as of October 23, 2024	Estimated Approvals for December 03, 2024	Special Items/PIF	Remaining Bond Authority as of December 03, 2024 (excludes Unfunded Approvals)	Accumulated Unfunded Approvals as of October 23, 2024	Estimated Unfunded Approvals for December 03, 2024	Special Items/PIF	Remaining Bond Authority as of December 03, 2024 (includes Unfunded Approvals)			
New Construction	\$3,000.0	\$1.0			\$1.0				\$1.0 <sup>B</sup>			
Modernization	3,000.0	2.9			2.9				2.9 <sup>B</sup>			
Career Technical Education	500.0	9.2	\$0.7		9.9				9.9 <sup>B</sup>			
Charter School	500.0	97.9			97.9	-\$95.3	\$2.9		5.5			
General Fund FY 21/22	250.0	0.0			0.0				0.0			
SUBTOTAL	\$7,250.0	\$111.0	\$0.7	\$0.0	\$111.7	^ -\$95.3	\$2.9	\$0.0	\$19.3			
TOTAL PAGE 1	19,010.5	450.7	-149.1	0.0	8,801.6	<sup>A</sup> -\$95.3	2.9	0.0	8,709.2			

A. Balance of bonding authority excludes unfunded approvals.

B. Total authority is not available at this time due to outstanding accounts receivable. Proposition 51 \$38,228 for New Construction, \$8,892 for Modernization and \$684,232 for Career Tech.

C. Up to 10 percent of New Construction and up to 10 percent of Modernization shall be available to small school districts. Up to \$115 million of Modernization shall be available to address the remediation of lead in water.

D. Subject to certification of election results by the Secretary of State.

#### SCHOOL FACILITY PROGRAM

Available Funds (in Millions) As of December 03, 2024

	Prop. 1D - \$7.3 Billion - November 2006											
Program	Original Bond Allocation	Remaining Bond Authority as of October 23, 2024	Estimated Approvals for December 03, 2024	Special Items/PIF	Remaining Bond Authority as of December 03, 2024 (excludes Unfunded Approvals)	Accumulated Unfunded Approvals as of October 23, 2024	Estimated Unfunded Approvals for December 03, 2024	Special Items/PIF	Remaining Bond Authority as of December 03, 2024 (includes Unfunded Approvals)			
New Construction	\$1,900.0	\$0.0			\$0.0	)		•	\$0.0 F			
Seismic Repair		0.0			0.0	)			0.0			
Modernization	3,300.0	0.0			0.0	)			0.0			
Career Technical Education	500.0	0.1			0.1				0.1			
High Performance Schools	100.0	0.0			0.0	)			0.0			
Overcrowding Relief	1,000.0	6.4			6.4	1			6.4			
Charter School	500.0	76.6			76.6	-\$72.9	·	<u>-</u>	3.7 F			
Joint Use	57.5	B 0.0			0.0	)			0.0			
SUBTOTAL	\$7,357.5	\$83.1	\$0.0	\$0.0	\$83.1	l <sup>A</sup> -\$72.9	\$0.0	\$0.0	\$10.2			

	Prop. 55 - \$10 Billion - March 2004											
Program	Original Bond Allocation	Remaining Bond Authority as of October 23, 2024	Estimated Approvals for December 03, 2024	Special Items/PIF	Remaining Bond Authority as of December 03, 2024 (excludes Unfunded Approvals)	Accumulated Unfunded Approvals as of October 23, 2024	Estimated Unfunded Approvals for December 03, 2024	Special Items/PIF	Remaining Bond Authority as of December 03, 2024 (includes Unfunded Approvals)			
New Construction	\$4,965.8	c \$1.8	D		\$1.8	3			\$1.8 F			
Modernization	2,250.0	0.0			0.0	)			0.0			
Critically Overcrowded Schools	2,440.0	0.0			0.0	)			0.0			
Charter School	300.0	30.1			30.1	-\$27.1	-\$1.7		1.3 F			
Joint Use	66.7	E 0.0		_	0.0	)			0.0			
SUBTOTAL	\$10,022.5	\$31.9	\$0.0	\$0.0	\$31.9	) <sup>A</sup> -\$27.1	-\$1.7	\$0.0	\$3.1			

	Prop. 47 - \$11.4 Billion - November 2002											
Program	Original Bond Allocation	Remaining Bond Authority as of October 23, 2024	Estimated Approvals for December 03, 2024	Special Items/PIF	Remaining Bond Authority as of December 03, 2024 (excludes Unfunded Approvals)	Authority as of December 03, 2024 (excludes Unfunded excludes Unfunded as of October 23, 2024 (excludes Unfunded excludes Unfunded as of October 23, 2024 (excludes Unfunded excludes Estimated Unfunded Approvals for December 03, 2024 (excludes Unfunded excludes Excluded Excludes Unfunded Excludes Excluded Excludes Unfunded Excludes Excluded Excludes Excluded Excludes Unfunded Excludes Excludes Excludes Excludes Excludes Excluded Excludes Exc						
New Construction	\$6,250.0	\$0.0			\$0.0				\$0.0			
Modernization	3,300.0	0.0			0.0				0.0			
Critically Overcrowded Schools	1,700.0	0.0			0.0				0.0			
Charter School	100.0	4.1			4.1	-\$2.2	-\$0.4		1.5			
Joint Use	50.0	0.0		•	0.0	_	•	•	0.0			
SUBTOTAL	\$11,400.0	\$4.1	\$0.0	\$0.0	\$4.1	A -\$2.2	-\$0.4	\$0.0	\$1.5			
TOTAL PAGE 2	28,780.0	119.1	0.0	0.0	119.1	<sup>A</sup> -102.2	-2.1	0.0	14.8			

- A. Balance of Bonding Authority Excludes Unfunded Approvals.
- B. The original bond allocation of \$29 million augmented by \$21 million from Prior Bond Funds to Joint Use at the 06/27/07 SAB meeting and \$7.5 million at the 7/23/08 SAB meeting pursuant to Assembly Bill 127, Chapter 35, Statutes of 2006 (Perata/Nunez).
- C. The original bond allocation of \$4,960,000,000 augmented by \$5,831,911 from Prior Bonds at the 10/6/2010 SAB meeting.
- D. It includes the transfer of Critically Overcrowded School Facilities Program Funds to New Construction (transfers in Prop. 55 includes: \$268.8 million approved at the 1/25/2006 SAB meeting, \$318.3 million approved at the 9/23/2009 SAB meeting, \$225 million approved at the 8/4/2010 SAB meeting, \$211.7 million approved at the 12/15/2010 SAB meeting, \$145 million at the 4/25/2012 SAB meeting, \$30.4 million after the 3/20/2013 SAB meeting, and \$32,297 after the 3/26/2014 SAB meeting per SFP Regulation Sections 1859.154 (c)).
- E. Original bond allocation of \$50,000,000 augmented by \$15,547,233 from the State School Building Aid Fund at the 2/28/2007 SAB meeting and by \$1,232,224 from Prior Bonds at the 10/6/2010 SAB meeting.
- F. Total authority is not available at this time due to outstanding accounts receivable. Proposition 1D \$24,497 for New Construction and \$95,358 for Charter School. Proposition 55 \$1,461,909 for New Construction and \$288,232 for Charter School.

### **SCHOOL FACILITY PROGRAM**

Available Funds (in Millions) As of December 03, 2024

	Prop. 1A - \$6.7 Billion - November 1998								
Program	Original Bond Allocation	Remaining Bond Authority as of October 23, 2024	Estimated Approvals for December 03, 2024	Special Items/PIF	Remaining Bond Authority as of December 03, 2024 (excludes Unfunded Approvals)	Accumulated Unfunded Approvals as of October 23, 2024	• • •	Special Items/PIF	Remaining Bond Authority as of December 03, 2024 (includes Unfunded Approvals)
New Construction	\$2,900.0	\$0.0			\$0.0	)			\$0.0
Modernization	2,100.0	0.0			0.0	)			0.0
Hardship	1,000.0	0.0			0.0	)			0.0
Class Size Reduction	700.0	0.0			0.0	)			0.0
SUBTOTAL	\$6,700.0	\$0.0	\$0.0	\$0.0	\$0.0	A \$0.0	\$0.0	\$0.0	\$0.0
TOTAL PAGE 3	\$6,700.0	\$0.0	\$0.0	\$0.0	\$0.0	\$0.0	\$0.0	\$0.0	\$0.0
TOTAL PAGE 2	\$28,780.0	\$119.1	\$0.0	\$0.0	\$119.1	-\$102.2	-\$2.1	\$0.0	\$14.8
TOTAL PAGE 1	\$19,010.5	\$450.7	-\$149.1	\$0.0	\$8,801.6	-\$95.3	\$2.9	\$0.0	\$8,709.2
GRAND TOTAL	\$54,490.5	\$569.8	-\$149.1	\$0.0	\$8,920.7	-\$197.5	\$0.8	\$0.0	\$8,724.0

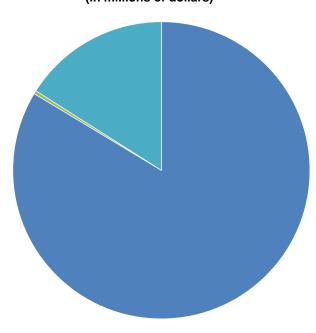
California Preschool, Transitional and Full-Day Kindergarten Facilities Grant Program

Program	Appropriation	Remaining Authority as of October 23, 2024	Estimated Approvals for December 03, 2024	Miscellaneous Adjustments for December 03, 2024	Remaining Authority as of December 03, 2024
Chapter 32, Statutes of 2018 (AB 1808) - Full-Day Kindergarten FY 18/19	\$97.2	B \$0.0			\$0.0
Chapter 44, Statutes of 2021 (AB 130) California Preschool, Transitional and Full-Day Kindergarten FY 21-22	490.0	1.8	\$0.7		\$2.5
Chapter 52, Statutes of 2022 (AB 181) California Preschool, Transitional and Full-Day Kindergarten FY 22-23	100.0	0.1			\$0.1
TOTAL	\$687.2	\$1.9	\$0.7	\$0.0	\$2.6

A. Balance of Bonding Authority Excludes Unfunded Approvals.

B. Full-Day Kindergarten FY 18/19 Appropriation reduced by \$2.8 million for unallocated funds that were reverted back to the General Fund.

AB 181, Proposition 2, 51,1D, 55, 47, and 1A Bond Authority - \$54.491 billion (in millions of dollars)



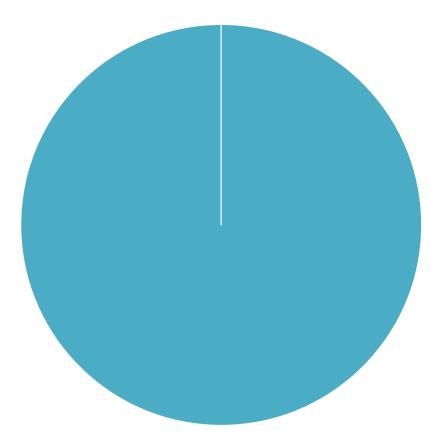
- Apportioned \$45,569.8
- Unfunded Approvals \$196.7
- Remaining Bond Authority \$8,724.0

AB 181, Proposition 2, 51, 1D,	55,	47, and 1	A Totals
New Construction*	\$	20,750.4	
Seismic Repair	\$	199.5	
Modernization	\$	13,947.1	
Hardship	\$	1,000.0	
Class Size Reduction	\$	700.0	
cos	\$	2,203.1	
CTE		990.0	
HPI	\$ \$	100.0	
ORG	\$	993.6	
Charter	\$	1,191.3	
Joint Use	\$ \$ \$	174.2	
General Fund FY 21/22	\$	250.0	
General Fund FY 22/23	\$	1,300.0	
General Fund FY 23/24	\$	1,770.6	
Apportioned		45,569.8	83.6%
New Construction	\$	-	
Seismic Repair	\$	-	
Modernization	\$	-	
Hardship	\$	-	
Class Size Reduction	\$	-	
cos	\$	-	
CTE	\$	-	
HPI	\$ \$ \$ \$ \$ \$ \$	-	
ORG	\$	-	
Charter	\$	196.7	
Joint Use	\$ \$ \$	-	
General Fund FY 21/22	\$	-	
General Fund FY 22/23		-	
General Fund FY 23/24	\$		
Unfunded Approvals New Construction	\$	196.7	0.4%
	\$	3,302.8	
Seismic Repair	\$	4 000 0	
Modernization	\$	4,002.9	
Hardship	\$ \$ \$	-	
Class Size Reduction	<b>\$</b>	-	
COS	\$	-	
CTE	\$	610.0	
HPI	\$ \$		
ORG	\$	6.4	
Charter	\$ \$ \$	612.0	
Joint Use	\$	-	
General Fund FY 21/22	\$	-	
General Fund FY 22/23	\$	-	
General Fund FY 23/24	\$	189.9	
Remaining Bond Authority	\$	8,724.0	16.0%
Grand Total	\$	54,491	100.0%

<sup>\*</sup>Includes Energy Efficiency, Small High Schools, Seismic Repair, and the transfer of Critically Overcrowded School Facilities Program Funds to New Construction (\$700 million and \$68.1 million from Prop. 47; \$268.8 million, \$318.3 million, \$225 million, \$211.7 million, \$145 million, and \$30.4 million from Prop. 55). Also, Prop 55 includes \$5.8 million from the Lease Purchase Program on October 6, 2010.

<sup>&</sup>lt;sup>1</sup>Subject to certification of the election results by the California Secretary of State by December 13, 2024.

Proposition 2<sup>1</sup>
Bond Authority - \$8.500 billion (in millions of dollars)

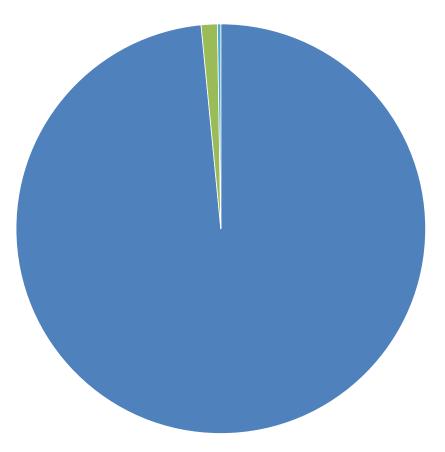


Proposition 2	2¹To	tals	
New Construction	\$	-	
Modernization	\$	-	
CTE	\$	-	
Charter	\$	-	
Apportioned	\$	-	0.0%
New Construction	\$	-	
Modernization	\$	-	
CTE	\$	-	
Charter	\$	-	
Unfunded Approvals	\$	-	0.0%
New Construction	\$	3,300.0	
Modernization	\$	4,000.0	
CTE	\$	600.0	
Charter	\$	600.0	
Remaining Bond Authority	\$	8,500.0	100.0%
Grand Total	\$	8,500	100.0%

- Apportioned \$-
- Unfunded Approvals \$-
- Remaining Bond Authority \$8,500.0

<sup>&</sup>lt;sup>1</sup>Subject to certification of the election results by the California Secretary of State by December 13, 2024.

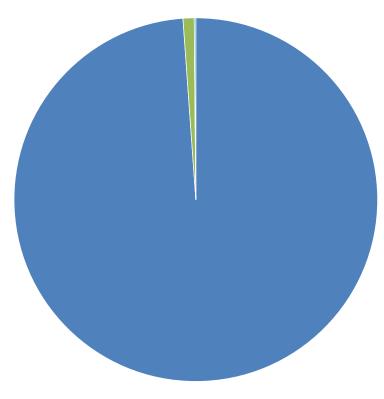
Proposition 51 Bond Authority - \$7.250 billion (in millions of dollars)



Proposition 51 T	ota	als	
New Construction	\$	2,999.0	
Modernization	\$	2,997.1	
CTE	\$	490.1	
Charter	\$	402.1	
General Fund FY 21/22	\$	250.0	
Apportioned	\$	7,138.3	98.5%
New Construction	\$		
Modernization	\$	-	
CTE	\$	-	
Charter	\$	92.4	
General Fund FY 21/22	\$	-	
Unfunded Approvals	\$	92.4	1.3%
New Construction	\$	1.0	
Modernization	\$	2.9	
CTE	\$	9.9	
Charter	\$	5.5	
General Fund FY 21/22	\$	-	
Remaining Bond Authority	\$	19.3	0.3%
Grand Total	\$	7,250	100.0%

- Apportioned \$7,138.3
- Unfunded Approvals \$92.4
- Remaining Bond Authority \$19.3

Proposition 1D Bond Authority - \$7.358 billion (in millions of dollars)

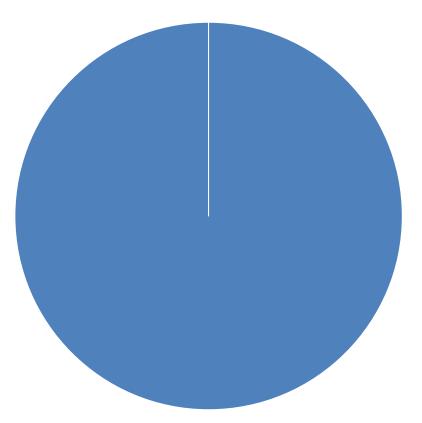


<ul><li>Apportion</li></ul>	oned \$	7,274.4
-----------------------------	---------	---------

- Unfunded Approvals \$72.9
- Remaining Bond Authority \$10.2

Proposition 1D	Tot	als	
New Construction	\$	1,700.5	
Seismic Repair	\$	199.5	
Modernization	\$	3,300.0	
CTE	\$	499.9	
HPI	\$	100.0	
ORG	\$	993.6	
Charter	\$	423.4	
Joint Use	\$	57.5	
Apportioned	\$	7,274.4	98.9%
New Construction	\$	-	
Seismic Repair	\$	-	
Modernization	\$	-	
CTE	\$	-	
HPI	\$	-	
ORG	\$	-	
Charter	\$	72.9	
Joint Use	\$	-	
Unfunded Approvals	\$	72.9	1.0%
New Construction	\$	-	
Seismic Repair	\$	-	
Modernization	\$ \$	-	
CTE		0.1	
HPI	\$	-	
ORG	\$	6.4	
Charter	\$	3.7	
Joint Use	\$ \$		
Remaining Bond Authority	\$	10.2	0.1%
Grand Total	\$	7,358	100.0%

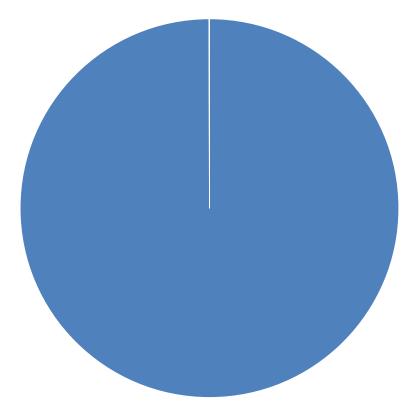
Proposition 55
Bond Authority - \$10.023 billion
(in millions of dollars)



D '4' FF			
Proposition 55	I Ot	ais	
New Construction	\$	6,132.8	
Modernization	\$	2,250.0	
cos	\$	1,271.2	
Charter	\$	269.9	
Joint Use	\$	66.7	
Apportioned	\$	9,990.6	99.7%
New Construction	\$	-	
Modernization	\$	-	
cos	\$	-	
Charter	\$	28.8	
Joint Use	\$	-	
Unfunded Approvals	\$	28.8	0.3%
New Construction	\$	1.8	
Modernization	\$	-	
cos	\$	-	
Charter	\$	1.3	
Joint Use	\$	-	
Remaining Bond Authority	\$	3.1	0.0%
Grand Total	\$	10,023	100.0%
			•

- Apportioned \$9,990.6
- Unfunded Approvals \$28.8
- Remaining Bond Authority \$3.1

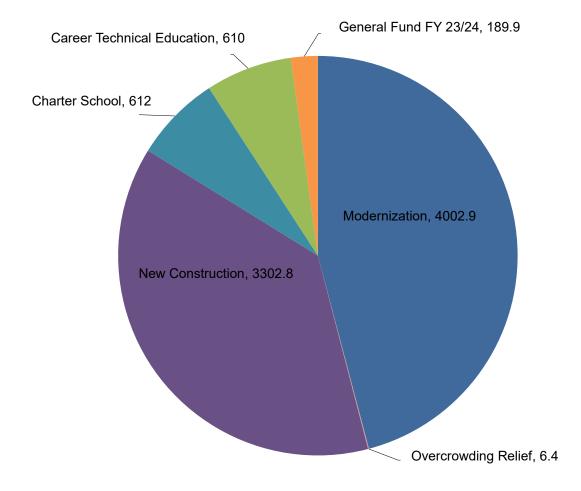
Proposition 47
Bond Authority - \$11.400 billion (in millions of dollars )



Proposition	47	<b>Totals</b>	
New Construction	\$	7,018.1	
Modernization	\$	3,300.0	
cos	\$	931.9	
Charter	\$	95.9	
Joint Use	\$	50.0	
Apportioned	\$	11,395.9	100.0%
New Construction	\$	-	
Modernization	\$	-	
cos	\$	-	
Charter	\$	2.6	
Joint Use	\$	-	
Unfunded Approvals	\$	2.6	0.0%
New Construction	\$	-	
Modernization	\$	-	
cos	\$	-	
Charter	\$	1.5	
Joint Use	\$	-	
Remaining Bond Authority	\$	1.5	0.0%
Grand Total	\$	11,400	100.0%

- Apportioned \$11,395.9
- Unfunded Approvals \$2.6
- Remaining Bond Authority \$1.5

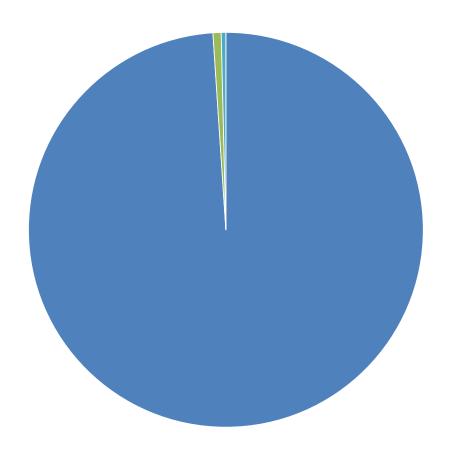
# Remaining Bond Authority¹- \$8,724.0 million (by program, in millions) As of December 03, 2024 SAB



Remaining Bond Authority (in	mil	lions)
Modernization	\$	4,002.9
Overcrowding Relief	\$	6.4
Seismic Repair	\$	-
New Construction	\$	3,302.8
Charter School	\$	612.0
High Performance Schools	\$	-
Critically Overcrowded Schools	\$	-
Hardship	\$	-
Career Technical Education	\$	610.0
General Fund FY 21/22	\$	-
General Fund FY 22/23	\$	-
General Fund FY 23/24	\$	189.9
Grand Total	\$	8,724.0

<sup>&</sup>lt;sup>1</sup>Subject to certification of the election results by the California Secretary of State by December 13, 2024.

# California Preschool, Transitional and Full-Day Kindergarten Facilities Grant Program - \$687.2 million (in millions of dollars)



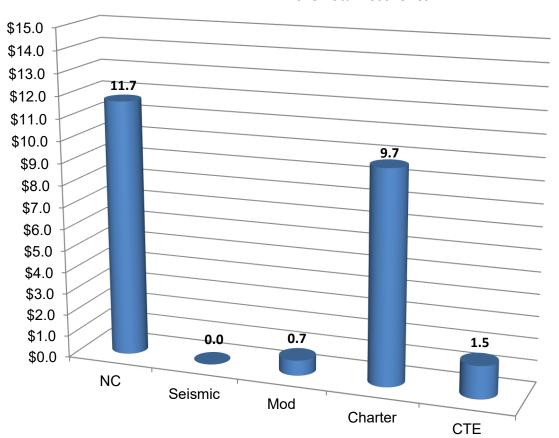
California Preschool, Tra Kindergarten Facilities		
FY 2018/2019	\$ 96.7	
FY 2021/2022	\$ 484.2	
FY 2022/2023	\$ 99.1	
Apportioned	\$ 680.0	99.0%
FY 2018/2019	\$ 0.5	
FY 2021/2022	\$ 3.3	
FY 2022/2023	\$ 0.8	
Administrative Costs	\$ 4.6	0.7%
FY 2018/2019	\$ -	
FY 2021/2022	\$ 2.5	
FY 2022/2023	\$ 0.1	
Remaining Authority	\$ 2.6	0.4%
Grand Total	\$ 687.2	100.0%

- Apportioned \$680.0
- Administrative Costs \$4.6
- Remaining Authority \$2.6

### Fund Recoveries\* – 2023

(Totals represented in millions of dollars)

2023 Total Recoveries



■ 2023 Total Recoveries

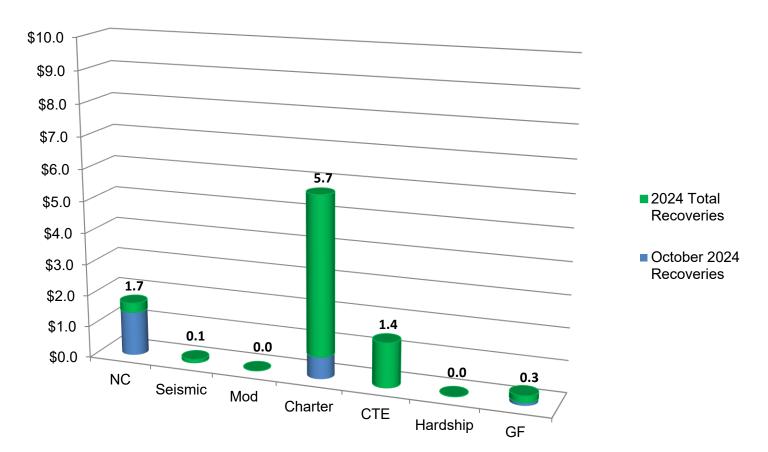
	2023 Totals**
NC	\$11,701,340
Seismic	\$48,279
Modernization	\$667,288
Charter	\$9,743,706
CTE	\$1,471,935
Total	\$23,632,548

<sup>\*</sup>Includes bond proceeds returned (authority may not be available) to the program through reductions to cost incurred, close-outs, loan repayments, rescissions, and special education local plan area transfers.

<sup>\*\* 2023</sup> Totals does not reflect any reallocation of authority. For current availability of bond authority, see Status of Funds.

### Fund Recoveries\* – as of October 23, 2024

(Chart totals represented in millions of dollars)



(Amounts below are whole dollars)

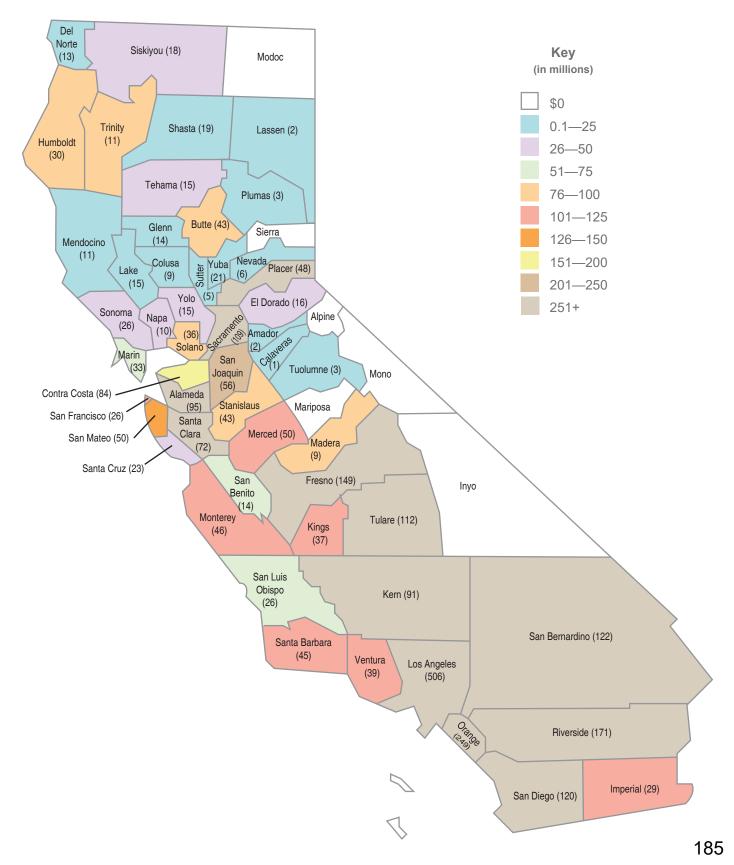
October	1A	47	55	1D	51	General	October	2024
2024						Fund	Totals	Totals**
NC	\$0	\$0	\$0	\$0	\$1,376,573	\$0	\$1,376,573	\$1,674,078
Seismic	\$0	\$0	\$0	\$0	\$0	\$0	\$0	\$140,410
Modernization	\$0	\$0	\$0	\$0	\$850	\$0	\$850	\$11,922
Charter	\$0	\$140,048	\$204,739	\$248,172	\$93,713	\$0	\$686,672	\$5,736,916
CTE	\$0	\$0	\$0	\$0	\$0	\$0	\$0	\$1,420,329
Hardship	\$0	\$0	\$0	\$0	\$0	\$0	\$0	\$15,463
<b>General Fund</b>	\$0	\$0	\$0	\$0	\$0	\$123,623	\$123,623	\$340,346
Total							\$2,187,718	\$9,339,464

\*Includes bond proceeds returned (authority may not be available) to the program through reductions to cost incurred, close-outs, loan repayments, rescissions, and special education local plan area transfers.

\*\* 2024 Totals does not reflect any reallocation of authority. For current availability of bond authority, see Status of Funds.

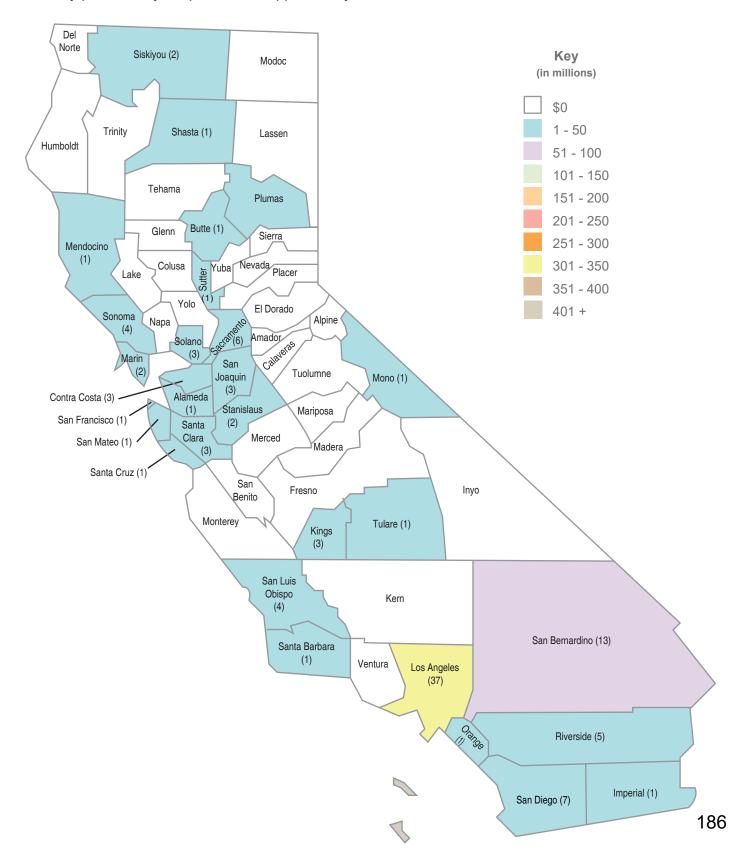
## School Facility Program Proposition 51 Apportionments by County

The graphic below displays the amount Apportioned (\$9.12 billion) for 2,800 School Facility Program projects from 509 school districts as of October 31, 2024. The data includes only bond authority provided by Proposition 51 approved by voters in November 2016.



## School Facility Program Proposition 51 Current Workload by County

The graphic below displays the Office of Public School Construction's Workload List for New Construction and Modernization (\$637.2 million) for 107 School Facility Program projects from 51 school districts as of October 31, 2024. The projects are anticipated to be allocated from bond authority provided by Proposition 51 approved by voters in November 2016.



### Proposition 51 and General Fund Distribution As of 10/31/2024

	Арр	ortioned	Uı	nfunded	Workload List			
County	Project Count	Dollar Amount	Project Count	Dollar Amount	Project Count	Dollar Amount		
Alameda	95	\$ 363,259,723.51	0	\$ -	1	\$ 13,081,284.00		
Alpine	0	\$ -	0	\$ -	0	\$ -		
Amador	2	\$ 5,892,241.00	0	\$ -	0	\$ -		
Butte	43	\$ 86,198,152.00	0	\$ -	1	\$ 2,145,740.00		
Calaveras	1	\$ 1,221,410.00	0	\$ -	0	\$ -		
Colusa	9	\$ 15,560,906.33	0	\$ -	0	\$ -		
Contra Costa	84	\$ 200,099,727.12	0	\$ -	3	\$ 22,202,377.00		
Del Norte	13	\$ 6,145,589.60	0	\$ -	0	\$ -		
El Dorado	16	\$ 26,049,779.00	0	\$ -	0	\$ -		
Fresno	149	\$ 396,356,507.10	0	\$ -	0	\$ -		
Glenn	14	\$ 32,734,502.00	0	\$ -	0	\$ -		
Humboldt	30	\$ 76,761,135.09	0	\$ -	0	\$ -		
Imperial	29	\$ 109,247,412.14	0	\$ -	0	\$ -		
Inyo	0	\$ -	0	\$ -	0	\$ -		
Kern	91	\$ 448,005,038.65	0	\$ -	0	\$ -		
Kings	37	\$ 107,454,956.84	0	\$ -	3	\$ 20,799,538.00		
Lake	15	\$ 22,732,209.00	0	\$ -	0	\$ -		
Lassen	2	\$ 1,137,608.00	0	\$ -	0	\$ -		
Los Angeles	506	\$ 1,572,411,502.77	0	\$ -	37	\$ 314,910,102.00		
Madera	9	\$ 93,232,516.77	0	\$ -	0	\$ -		
Marin	33	\$ 57,254,719.00	0	\$ -	0	\$ -		
Mariposa	0	\$ -	0	\$ -	0	\$ -		
Mendocino	11	\$ 9,657,746.13	0	\$ -	1	\$ 1,822,028.00		
Merced	52	\$ 110,837,985.36	0	\$ -	0	\$ -		
Modoc	0	\$ -	0	\$ -	0	\$ -		
Mono	0	\$ -	0	\$ -	1	\$ 319,022.00		
Monterey	46	\$ 110,606,598.74	0	\$ -	0	\$ -		
Napa	10	\$ 31,808,742.78	0	\$ -	0	\$ -		
Nevada	6	\$ 15,881,076.33	0	\$ -	0	\$ -		
Orange	249	\$ 990,975,332.97	0	\$ -	1	\$ 2,685,245.00		
Placer	48	\$ 292,870,605.45	0	\$ -	0	\$ -		
Plumas	3	\$ 5,307,924.00	0	\$ -	0	\$ -		
Riverside	171	\$ 803,672,555.04	0	\$ -	5	\$ 34,321,695.00		
Sacramento	109	\$ 385,392,758.67	0	\$ -	6	\$ 19,532,788.00		
San Benito	14	\$ 62,142,420.55	0	\$ -	0	\$ -		
San Bernardino	122	\$ 389,137,016.75	0	\$ -	13	\$ 62,379,209.67		
San Diego	120	\$ 456,994,601.52	0	\$ -	7	\$ 45,077,313.33		
San Francisco	26	\$ 113,061,096.11	0	\$ -	1	\$ 5,087,190.00		
San Joaquin	56	\$ 206,204,022.22	0	\$ -	3	\$ 37,214,725.00		
San Luis Obispo	26	\$ 64,390,365.32	0	\$ -	4	\$ 7,622,643.00		
San Mateo	50	\$ 128,349,624.77	0	\$ -	1	\$ 936,186.00		
Santa Barbara	45	\$ 111,531,887.21	0	\$ -	1	\$ 1,300,038.00		
Santa Clara	72	\$ 251,817,014.85	0	\$ -	3	\$ 5,539,149.00		
Santa Cruz	23	\$ 31,590,126.33	0	\$ -	1	\$ 1,097,306.00		
Shasta	19	\$ 24,575,853.66	0	\$ -	1	\$ 750,241.00		
Sierra	0	\$ -	0	\$ -	0	\$ -		
Siskiyou	18	\$ 38,404,111.33	0	\$ -	2	\$ 2,105,004.86		
Solano	36	\$ 90,983,211.00	0	\$ -	3	\$ 11,251,014.00		
Sonoma	26	\$ 32,082,066.15	0	\$ -	4	\$ 16,827,741.00		
Stanislaus	43	\$ 84,067,001.20	0	\$ -	2	\$ 1,152,588.00		
Sutter	5	\$ 6,965,413.00	0	\$ -	1	\$ 1,958,886.00		
Tehama	15	\$ 27,072,615.96	0	\$ -	0	\$ -		
Trinity	11	\$ 89,535,642.59	0	\$ -	0	\$ -		
Tulare	112	\$ 349,791,790.96	0	\$ -	1	\$ 5,041,833.00		
Tuolumne	3	\$ 6,366,544.00	0	\$ -	0	\$ -		
Ventura	39	\$ 120,641,350.35	0	\$ -	0	\$ -		
Yolo	15	\$ 35,691,605.00	0	\$ -	0	\$ -		
Yuba	21	\$ 14,917,690.67	0	\$ -	0	\$ -		
	_				_			
Total	2,800	\$ 9,115,080,032.89	0	\$ -	107	\$ 637,160,886.86		

### School Facility Program Bond Authority from Proposition 51 and General Fund

(in millions of dollars, as of October 31, 2024)

### **New Construction**

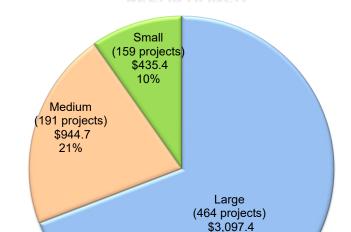
### Legend

Small School Districts – ADA < 2,500 pupils

Medium School Districts – ADA > 2,500 pupils < 10,000 pupils

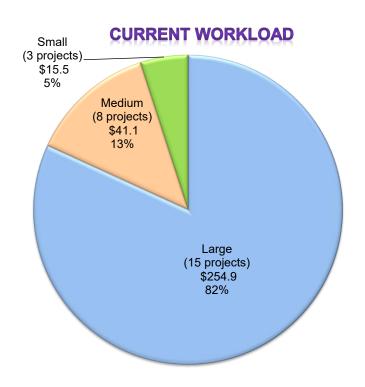
Large School Districts – ADA > 10,000 pupils

District Size (based on 2023/24 Enrollment) (# of projects) (in millions)



69%

**APPORTIONED** 



### School Facility Program Bond Authority from Proposition 51 and General Fund

(in millions of dollars, as of October 31, 2024)

### **Modernization**

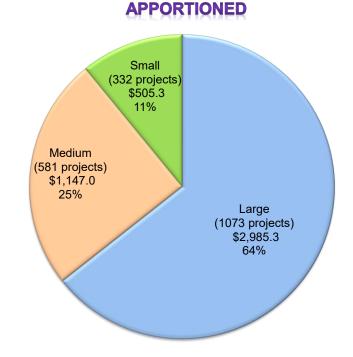
### Legend

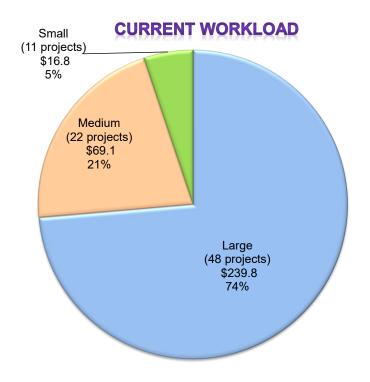
Small School Districts – ADA < 2,500 pupils

Medium School Districts – ADA > 2,500 pupils < 10,000 pupils

Large School Districts – ADA > 10,000 pupils

District Size (based on 2023/24 Enrollment) (# of projects) (in millions)





### **Unique School Districts (USD) Receiving Proposition 51 and General Fund Funds**

(As of October 31, 2024)

### **New Construction**

### Modernization

2023/24 Enrollment	School Districts Statewide		
	#	%	Enrollment
Small – ADA < 2,500 pupils	581	57%	412,361
Medium - ADA > 2,500 pupils < 10,000 pupils	275	27%	1,435,750
Large - ADA > 10,000 pupils	162	16%	4,004,433
	1,018	100%	5,852,544

2023/24 Enrollment	School Districts Statewide		
	#	%	Enrollment
Small – ADA < 2,500 pupils	581	57%	412,361
Medium - ADA > 2,500 pupils < 10,000 pupils	275	27%	1,435,750
Large - ADA > 10,000 pupils	162	16%	4,004,433
	1,018	100%	5,852,544

Apportioned							
# of USD	Enrollment		\$ Amount	By Size*	Size vs. All**	Students***	
89	85,269	\$	435,354,972	31.7%	8.7%	1.5%	
91	494,790	\$	944,727,286	32.4%	8.9%	8.5%	
101	2,744,824	\$	3,097,381,312	35.9%	9.9%	46.9%	
281	3,324,883	\$	4,477,463,570	100.0%	27.6%	56.8%	

Apportioned								
# of USD	Enrollment		\$ Amount	By Size*	Size vs. All**	Students***		
178	159,174	\$	505,330,040	40.3%	17.5%	2.7%		
146	777,589	\$	1,147,015,492	33.0%	14.3%	13.3%		
118	3,324,768	\$	2,985,270,932	26.7%	11.6%	56.8%		
442	4,261,531	\$	4,637,616,463	100.0%	43.4%	72.8%		

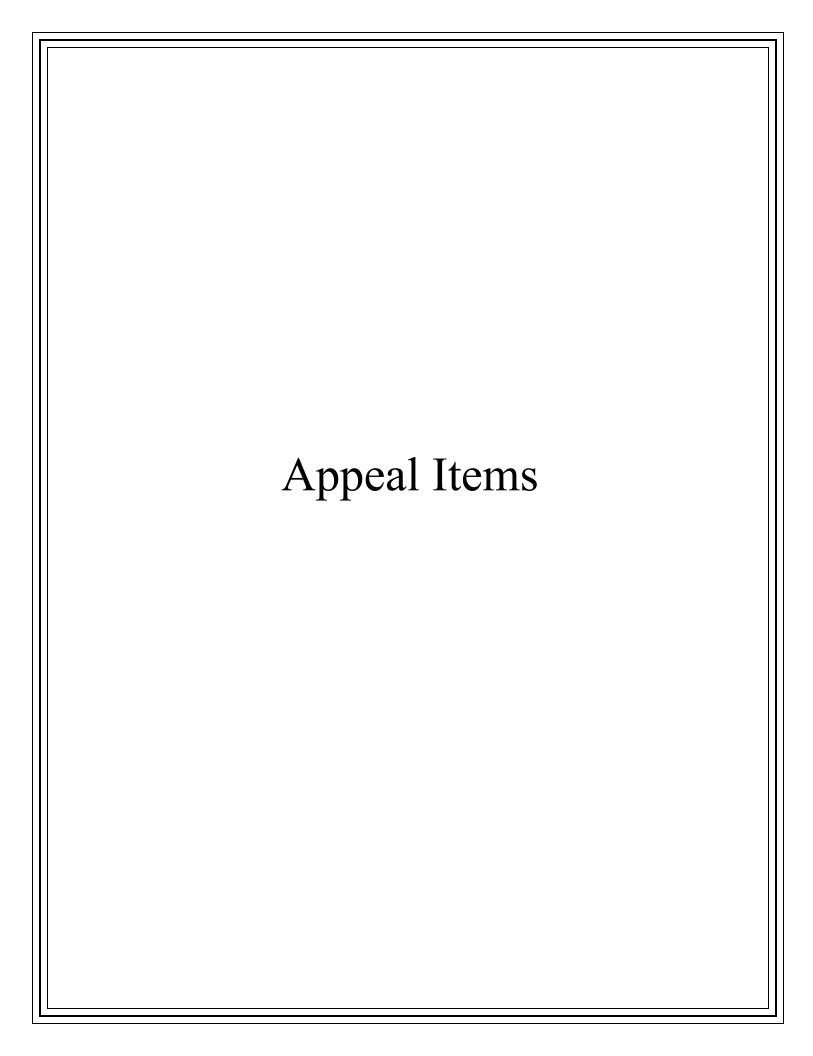
Workload								
# of USD	Enrollment		\$ Amount	By Size*	Size vs. All**	Students***		
2	1,368	65	15,546,577	14.3%	0.2%	0.0%		
6	35,261	\$	41,086,932	42.9%	0.6%	0.6%		
6	697,302	\$	254,870,463	42.9%	0.6%	11.9%		
14	733.931	\$	311.503.972	100.0%	1.4%	12.5%		

	Workload							
# of USD	Enrollment		\$ Amount	By Size*	Size vs. All**	Students***		
11	10,286	\$	16,757,709	25.0%	1.1%	0.2%		
11	62,680	\$	69,131,474	25.0%	1.1%	1.1%		
22	1,235,602	\$	239,767,732	50.0%	2.2%	21.1%		
44	1,308,568	\$	325,656,915	100.0%	4.3%	22.4%		

<sup>\*</sup>Percentage of funding to small, medium or large school districts

<sup>\*\*</sup> Percentage of funding to small, medium, and large school district vs. all school districts statewide

<sup>\*\*\*</sup>Percentage of students statewide



### REPORT OF THE EXECUTIVE OFFICER State Allocation Board Meeting, December 3, 2024

### SCHOOL DISTRICT APPEAL REQUEST

School District: Lompoc Unified

Application Numbers: <u>54/69229-00-001</u>

<u>57/69229-00-017</u>

Total District Enrollment (2023/2024): 9,413

County: Santa Barbara

School Name: Manzanita Public Charter

Project Grade Levels: <u>K-6</u> Financial Hardship: No

### PURPOSE OF REPORT

To present the District's request for State Allocation Board (Board) approval for accelerated processing, Apportionment, and 18 months to request the release of funds to benefit its school on a military installation for the following projects:

School	County	Applicant	Beneficiary	Military	Application
District		School Site/s	School Site	Installation	Number/s
Lompoc	Santa	Manzanita	Manzanita	Vandenberg	54/69229-00-001
USD	Barbara	Public Charter	Public	Space Force	
			Charter	Base	
Lompoc	Santa	Manzanita	Manzanita	Vandenberg	57/69229-00-017
USD	Barbara	Public Charter	Public	Space Force	
			Charter	Base	

### **DESCRIPTION**

Since 2012, the Office of Public School Construction (OPSC) has actively worked with school districts throughout California to obtain funding from the Board to provide the local match towards federally funded school construction and modernization projects on military installations.

The District in this appeal is nearing completion of the proposal and award for the construction phase of its project on a military installation.

The Board's approval of the District's request would provide approximately \$7.9 million in state funding (approximately \$1 million in newly approved state Modernization funding, and an extended time limit on fund release for approximately \$6.9 million previously apportioned at the September 25, 2024 Board meeting) that will be used towards the District's local match in obtaining approximately \$42.5 million in federal funding.

### <u>AUTHORITY</u>

See Attachment A.

### **BACKGROUND**

Public Schools on Military Installations Program

In 2010, the Department of Defense (DOD) established the Public Schools on Military Installations (PSMI) grant program to administer a federal appropriation designated for the construction, renovation, repair, or expansion of elementary and secondary public schools on military installations to address capacity needs or facility condition deficiencies.

The DOD assessed the condition and capacity of public schools on military installations as part of the PSMI grant program. Based on the findings of the physical assessment, the DOD developed a priority list of public schools on military installations with the most serious condition and/or capacity deficiencies, which receive priority consideration under the PSMI. The PSMI program provides federal reimbursement of up to 80 percent of project costs to school districts, provided the school district matches federal funding with 20 percent of the project cost.

At the April 2012 meeting, the Board established the Department of Defense Subcommittee. The purpose of the Board's subcommittee was to consider funding options to assist all California school districts with DOD schools in meeting their 20-percent matching share requirement. At the June 2012 DOD subcommittee meeting, OPSC presented an analysis of the potential School Facility Program (SFP) funding options that school districts could pursue to meet the 20-percent match requirement. The recommendations of the subcommittee were presented to the Board at the August 2012 meeting. These recommendations included consideration of SFP Regulation changes for DOD projects to provide preliminary Apportionments and recommending to the Legislature that future bond funds be made available specifically for DOD schools. In considering the recommendations, the Board elected to recommend that the State Legislature provide funding for military base schools in California in the next bond proposal to cover the total need for these types of projects.

In 2018, the DOD continued an ongoing assessment of the condition and capacity of schools on military installations. Based on the findings of the physical assessment, the DOD developed an updated priority list. As federal funds have been appropriated for the PSMI, the Office of Local Defense Community Cooperation (OLDCC), which administers the grant funds, has invited the school districts in this appeal to participate in the PSMI grant program. These schools are now considered among the highest priority PSMI sites in the nation.

School districts must submit verification to the OLDCC that local matching funds are available to leverage and receive final approval for federal funding. As in the past, the SFP funding for this District is a significant supporting component of the District's proposal to access this federal funding opportunity.

### BACKGROUND (cont.)

### Status of the Project

The District is requesting expedited processing and an Apportionment for a Modernization project at Manzanita Public Charter School. The District is also requesting an Apportionment outside the Priority Funding process for a Charter School Facilities Program project at Manzanita Public Charter School that was approved for a Priority Funding Apportionment at the September 25, 2024 Board meeting. For both projects, the District is requesting the Board approve the Apportionments under the broad authority outlined in Education Code Section 17076.10(d) and the emergency regulations approved by the Board at the September 25, 2024 meeting, which provide up to 18 months to submit the *Fund Release Authorization* (Form SAB 50-05). The extended timeline is necessary to align with the federal approval of the District's construction funding, which is anticipated in the first quarter of 2025.

Approval of the appeal request will allow the District to commit the funding towards its local match for the PSMI project at Manzanita Public Charter School on Vandenberg Space Force Base in Lompoc, CA.

The PSMI project will modernize classroom and administrative spaces, modernize and expand the campus' Kitchen-Multipurpose Room buildings, construct three new buildings, and include campuswide site improvements.

#### STAFF ANALYSIS/STATEMENTS

#### **District's Position**

In the *School District Appeal Request* (Form SAB 189) summarized in this appeal item, the school district requests expedited processing and Apportionments to assist with providing the local match towards a PSMI project.

The full text of the District's request is included as Attachment B.

#### Staff's Position

#### Past Precedent

Since 2012, staff and the Board have provided support to school districts invited to participate in the PSMI program. To date, Board approvals have provided approximately \$103.8 million in state funding for 26 projects on 15 school sites, which will lead to approximately \$701.6 million in federal funding for these projects across the state. This includes the Board's most recent approval for expedited processing and Apportionments for seven projects at the September 2024 meeting.

Previous Board support for PSMI projects has been in the form of expedited processing, financial hardship approvals under "other evidence," and expedited Apportionments.

### STAFF ANALYSIS/STATEMENTS (cont.)

Status of Funds and Adjusted Grant Application for Funding

Approval of this appeal request would expedite processing and Apportionments for two SFP projects to fund the local match for the District's PSMI project. Expediting processing and the Apportionment for the Modernization project would accelerate the funding ahead of other projects already received, but also facilitates the future receipt of nearly \$42.5 million in federal funding.

With the passage of Proposition 2 in November 2024, \$7.3 billion in new bond authority is available for New Construction and Modernization projects, as well as \$600 million for Charter School Facilities Program projects. Through October 31, 2024, OPSC has received \$4.9 billion in funding requests for New Construction and Modernization. A new CSFP filing round is not scheduled until May 2025. While the CSFP is a competitive program and the District was successful in prior funding rounds, it is unknown if the District's application would be funded in a future filing round.

### Apportionment and Time Limit on Fund Release

As part of its appeal, Lompoc USD has requested that the Board approve an Apportionment under the authority of Education Code Section 17076.10(d) and SFP Regulation Section 1859.90, which allow up to 18 months to submit the Form SAB 50-05. The District indicates that the extended timeline is necessary to align the SFP funding timelines with the PSMI construction deadlines.

Under SFP regulations, direct Apportionments made outside of the Priority Funding process have 180 calendar days to submit the Grant Agreement and valid *Fund Release Authorization* (Form SAB 50-05), or 365 days for districts receiving Financial Hardship assistance. Districts that do not meet these requirements within the specified time limit on fund release have their projects rescinded without further Board action. However, SFP Regulation Section 1859.90 was amended by the Board at the September 25, 2024 meeting to provide flexibility to the Board for projects pertaining to a school facility on a military installation that is the recipient of a federal grant that requires a local matching share, and this regulatory change became effective on November 1, 2024.

The District is also requesting the rescission of its Priority Funding Apportionment from the September 25, 2024 Board meeting and approval of an Apportionment outside the Priority Funding process for the CSFP project at Manzanita Public Charter School. The District indicates that it cannot meet the deadline for the time limit on fund release for the existing Priority Funding Apportionment, for which the District would be required to submit a Grant Agreement and valid Form SAB 50-05 by December 24, 2024. Therefore, the District requests that this Apportionment be rescinded and that the Board approves an Apportionment outside the Priority Funding process for this project, along with an 18-month time limit on fund release. The extended timeline is necessary to align with the federal approval of the District's construction funding, which is anticipated in the first quarter of 2025.

### STAFF ANALYSIS/STATEMENTS (cont.)

#### Conclusion

Due to the unique circumstances associated with the extended timeframe necessary for the District to provide DOD with proof of matching funds, staff supports the District's request for approval of expedited processing and Apportionments.

Approval of the appeal would commit funding to the projects and would assist the District in meeting its matching obligation for the DOD project. Approval of the appeal would also be consistent with the Board's longstanding support for projects on military installations. To date, prior Board approvals for financial hardship status under "other evidence" criteria, use of funding at alternate locations, and outside the Priority Funding process, have provided approximately \$103.8 million in state funding for 26 projects on 15 school sites, which will lead to approximately \$701.6 million in federal funding across the state.

### **RECOMMENDATIONS**

- Approve rescission of the Priority Funding Apportionment for the District's SFP Charter School Facilities Program project and provide an Apportionment as shown on Attachment C.
- 2. Approve the District's request for expedited processing and Apportionment for the SFP Modernization project as shown on Attachment D.
- 3. Allow up to 18 months for submittal of the Grant Agreement and a valid *Fund Release Authorization* (Form SAB 50-05) for these projects pertaining to a school facility on a military installation that is the recipient of a federal grant that requires a local matching share, as provided for in SFP Regulation Section 1859.90.

This Item was approved by the State Allocation Board on December 3, 2024.

#### **AUTHORITY**

Education Code (EC) Section 17070.35: General Provisions

- (a) In addition to all other powers and duties as are granted to the board by this chapter, other statutes, or the California Constitution, the board shall do all of the following:
- (1) Adopt rules and regulations, pursuant to the rulemaking provisions of the Administrative Procedure Act, Chapter 3.5 (commencing with Section 11340) of Part 1 of Division 3 of Title 2 of the Government Code, for the administration of this chapter. However, the board shall have no authority to set the level of the fees of any architect, structural engineer, or other design professional on any project. The initial regulations adopted pursuant to this chapter shall be adopted as emergency regulations, and the circumstances related to the initial adoption are hereby deemed to constitute an emergency for this purpose. The initial regulations adopted pursuant to this chapter shall be adopted by November 4, 1998. If the initial regulations are not adopted by that date, the board shall report to the Legislature by that date, explaining the reasons for the delay.
- (2) Establish and publish any procedures and policies in connection with the administration of this chapter as it deems necessary.
- (3) Determine the eligibility of school districts to receive apportionments under this chapter.
- (4) Apportion funds to eligible school districts under this chapter.
- (b) The board shall review and amend its regulations as necessary to adjust its administration of this chapter to conform with the act that amended this section to add this subdivision. Regulations adopted pursuant to this subdivision shall be adopted by November 5, 2002, and shall be adopted as emergency regulations in accordance with the rulemaking provisions of the Administrative Procedure Act (Chapter 3.5 (commencing with Section 11340) of Part 1 of Division 3 of Title 2 of the Government Code). The adoption of any emergency regulation pursuant to this subdivision filed with the Office of Administrative Law shall be deemed to be an emergency and necessary for the immediate preservation of the public peace, health and safety, or general welfare. Notwithstanding subdivision (e) of Section 11346.1 of the Government Code, any emergency regulation adopted pursuant to this section shall remain in effect for no more than 365 days unless the board has complied with Sections 11346.2 to 11348, inclusive, of the Government Code.

#### EC Section 17076.10: Program Accountability

- (a) A school district that receives any funds pursuant to this chapter shall submit a summary report of expenditure of state funds and of school district matching funds annually until all state funds and school district matching funds are expended, and shall then submit a final report to the board. The board may require an audit of these reports or other school district records to ensure that all funds received pursuant to this chapter are expended in accordance with program requirements.
- (b) If the board finds that a participating school district has not made substantial progress towards increasing its pupil capacity or modernizing its facilities within 18 months of receiving any funding pursuant to this chapter, the board shall rescind the apportionment in an amount equal to the unexpended funds.

- (c) (1) If the board, after the review of expenditures or audit has been conducted pursuant to subdivision (a), determines that a school district failed to expend funds in accordance with this chapter, the department shall notify the school district of the amount that must be repaid to the 1998 State School Facilities Fund, the 2002 State School Facilities Fund, the 2004 State School Facilities Fund, the 2006 State School Facilities Fund, or the 2016 State School Facilities Fund, as the case may be, within 60 days. If the school district fails to make the required payment within 60 days, the department shall notify the Controller and the school district in writing, and the Controller shall deduct an amount equal to the amount to be repaid by the school district under this subdivision, from the school district's next principal apportionment or apportionments of state funds to the school district, other than basic aid apportionments required by Section 6 of Article IX of the California Constitution. Any amounts obtained by the Controller shall be deposited into the 1998 State School Facilities Fund, the 2002 State School Facilities Fund, the 2004 State School Facilities Fund, the 2006 State School Facilities Fund, or the 2016 State School Facilities Fund, as appropriate. (2) Notwithstanding paragraph (1), if the board determines that repayment of the full liability within 60 days after the board action would constitute a severe financial hardship, as defined by the board, for the school district, the board shall approve a plan of equal annual payments over a period of up to 20 years. The plan shall include interest on each year's outstanding balance at the rate earned on the state's Pooled Money Investment Account during that year. The Controller shall withhold amounts, other than basic aid apportionments required by Section 6 of Article IX of the California Constitution, pursuant to the plan. (d) If a school district receives an apportionment, but has not met the criteria to have funds released pursuant to Section 17072.32 or 17074.15 within a period established by the board, but not to exceed 18 months, the board shall rescind the apportionment and deny the district's application.
- SFP Regulation Section 1859.90: Fund Release Process
  - (a) With the exception of an Apportionment made pursuant to Sections 1859.81.1(e) or 1859.81.2, Apportionments provided through the Priority Funding Process and subject to 1859.90.2, the OPSC will release State funds that the Board has apportioned to the district after submittal, by the district, of the Form SAB 50-05 and a Grant Agreement, pursuant to Section 1859.90.4.
  - (b) With the exception of Apportionments described in paragraphs (1) and (2) of subsection (c), a district must submit the Form SAB 50-05 and Grant Agreement, within 180 calendar days of the Apportionment of the SFP grant for the project or within 365 calendar days for Apportionments that include financial hardship assistance. If the district does not submit the Form SAB 50-05 and Grant Agreement within the above specified time, the entire New Construction Adjusted Grant, or Modernization Adjusted Grant or Type I or II, part of a qualifying SFP Modernization project, or Joint-Use Project Apportionment shall be rescinded without further Board action, and the pupils housed in the project, if applicable, will be added back to the district's baseline eligibility. The district may refile a new Application for the project subject to district eligibility and available State funds at the time of resubmittal.

- (c)(1) Notwithstanding subsection (b), if an Apportionment is made for an Application pertaining to a school facility located on a military installation that is the recipient of a federal grant that requires a local matching share, the Board may require the district to submit the Form SAB 50-05 and Grant Agreement within a determined time period, not to exceed 18 months of the Apportionment of the SFP grant for the project. If the district does not submit the Form SAB 50-05 and Grant Agreement within the above specified time, the entire Apportionment shall be rescinded without further Board action, and the pupils housed in the project, if applicable, will be added back to the district's baseline eligibility. The district may refile a new Application for the project subject to district eligibility and available State funds at the time of resubmittal.
- (2) Notwithstanding subsection (b), if the Apportionment was made for a Type II Joint-Use Project, not part of a qualifying SFP Modernization project, pursuant to Article 12 of these Regulations, the district must submit the Form SAB 50-05 and a Grant Agreement within 18 months of the date the plans and specifications for the Joint-Use Project that have been approved by the DSA and the CDE are submitted to the OPSC or the Apportionment shall be rescinded without further Board action.
- (d) OPSC will release State funds that have been apportioned by the Board pursuant to Section 1859.81.1(e) to the district within 30 calendar days of the following, whichever occurs last: an Apportionment or upon submittal by the district of a Grant Agreement pursuant to Section 1859.90.4. Submittal of the Grant Agreement must occur within 365 days of the Apportionment. If the district received an Apportionment pursuant to 1859.90.2, the Grant Agreement must be submitted within the specified time period in 1859.90.2.

#### SFP Regulation Section 1859.90.2: Priority Funding Process

The priority funding process allows the Board to distribute available funds to districts or charter schools that request, pursuant to (a) or (b) below, as applicable, an Apportionment or an advance release of funds from a Preliminary Apportionment or Preliminary Charter School Apportionment, during specific 30calendar day filing periods beginning with July 27, 2011 and continuing with the 2nd Wednesday of January and the 2nd Wednesday of July of 2012. Requests submitted during the filing periods described above are valid until the next filing period begins. The specific 30-calendar day filing periods subsequent to 2012 begin with January 9, 2013 and continue with the 2nd Wednesday of May and the 2nd Wednesday of November, each calendar year. Requests submitted during the filing period beginning with January 9, 2013 are valid until June 30, 2013. Requests submitted during a filing period beginning with the 2nd Wednesday of May are valid from July 1 until December 31 of that year. Requests submitted during a filing period beginning with the 2nd Wednesday in November are valid from January 1 until June 30 of the following year. Requests must be physically received by the OPSC by the 30th calendar day of each filing period to be considered valid.

(a) In order to be considered for an Apportionment, approved advance release of design funds from a Preliminary Charter School Apportionment, or approved advance release of environmental hardship site acquisition funds from a Preliminary Apportionment, the district or charter school must provide a priority

funding request in the form of a written statement signed by an authorized representative that includes each of the project Application numbers, and the type of Apportionment request (e.g., Apportionment, separate Apportionment for design or site acquisition), within the 30-calendar day filing period, and shall contain the following:

- (1) Statement that the request is to convert the unfunded approval to an Apportionment or to receive an approved advance release of funds: and
- (2) Acknowledgement that a valid, original signature Form SAB 50-05 must be submitted and physically received by the OPSC within 90 calendar days of Apportionment or approved advance release of funds request, except for a Career Technical Education Facilities Project in (a)(5), and that failure to do so will result in the rescission of the Apportionment or approved advance release of funds request without further Board action; and
- (3) Acknowledgement that a Grant Agreement must be submitted pursuant to Section 1859.90.4 and physically received by the OPSC prior to, or concurrently with, the Form SAB 50-05 referenced in (a)(2); and
- (4) Acknowledgement that, if the district submits the Form SAB 50-05 on or after July 1, 2013 and is required to submit an LCP third party report, pursuant to Section 1859.97(b), the report will be submitted to the OPSC and the DIR at least 60 days prior to submitting the Form SAB 50-05; and
- (5) For those receiving an Apportionment, acknowledgement that by participating in the priority funding process, the district or charter school is waiving its right to the timeline for fund release submittal described in Section 1859.90.
- (6) For a Career Technical Education Facilities Project that was granted an unfunded approval without the required CDE plan approval and/or required DSA-approved plans and specifications, the applicant's request must include:
- (A) Acknowledgement that the applicant must submit the required approval(s) to the OPSC within 12 months from the date of the Apportionment. If the required submittal(s) is not received within 12 months, the Apportionment shall be rescinded without further Board action pursuant to Section 1859.197(c)(1); and
- (B) Acknowledgement that a valid, original signature Form SAB 50-05 must be submitted and physically received by the OPSC within 90 calendar days of the submittal described in (6)(A) and that failure to do so will result in the rescission of the Apportionment without further Board action; and
- (C) Acknowledgement that a Grant Agreement must be submitted pursuant to Section 1859.90.4 and physically received by the OPSC prior to, or concurrently with, the Form SAB 50-05 referenced in (a)(6)(B).
- (b) In order to be considered for an approved advance release of site acquisition funds from a Preliminary Charter School Apportionment, the district or charter school must provide a priority funding request in the form of a written statement signed by an authorized representative within the 30-calendar day filing period, and shall contain all of the following:
- (1) Statement that the request is to convert the advance release of funds to an approved advance release of funds request; and,
- (2) Acknowledgement that a valid, original signature Form SAB 50-05 must be submitted and physically received by the OPSC within 180 calendar days of the approved advance release of funds request and that failure to do so will result in the rescission of the approved advance release of funds request without further Board action; and

- (3) Acknowledgement that a Grant Agreement must be submitted pursuant to Section 1859.90.4 and physically received by the OPSC prior to, or concurrently with, the Form SAB 50-05 referenced in (b)(2); and
- (4) Acknowledgement that it must provide evidence that it has entered into the Charter School Agreements within 90 calendar days of approval of the advance release of funds request and that failure to do so will result in the rescission of the approval without further Board action.
- (c) If a district or charter school receives an Apportionment or approved advance release of funds request through the priority funding process, the OPSC must receive a valid, original signature copy of the Form SAB 50-05 within the specified time period, pursuant to (a)(2), (a)(6) or (b)(2), as applicable, and a Grant Agreement, pursuant to (a)(3),(a)(6)(C), or (b)(3), as applicable. Upon submittal of the original signature copy of the Form SAB 50-05, if OPSC determines that the Form SAB 50-05 is not valid, the district will have ten business days to amend the Form SAB 50-05 in order to make the Form SAB 50-05 valid. If the OPSC does not receive a valid, original signature copy of the Form SAB 50-05 within the time period:
- (1) The priority funding Apportionment or approved advance release of funds request shall be rescinded without further Board action, and
- (2) If the Application is not subject to rescission pursuant to Section 1859.90.3(c) as defined in Section 1859.90.3(d), the Application shall return to the Unfunded List (Lack of AB 55 Loans) with a new unfunded approval date that is 90 calendar days from the date of Apportionment or approval of the advance release of funds request.
- (d) In the event that the amount of requests received during a specific 30-calendar day filing period exceeds the funds available, the Board shall apportion based on the unfunded approval date and the Application received date up to the available cash from each bond source. Projects that have requested to participate in the priority funding process for which an Apportionment cannot be provided shall retain their date order position on the Unfunded List (Lack of AB 55 Loans). Requests not converted to Apportionments will not be returned to the district or kept by the OPSC.
- (e) In the event that unexpected cash proceeds from sources other than bond funds become available for use for priority funding Apportionments, at a public meeting the Board may, based on considerations relevant to the amount of time available to effect a distribution of funds, waive the 30-calendar day filing provision specified in this section for impacted school districts to provide funds more rapidly.
- (1) OPSC shall identify and invite impacted school districts to submit a priority funding request that meets all other criteria in (a) above.
- (2) Requests submitted under this provision shall be valid from the date the priority funding request is submitted until the end of the regularly scheduled filing period specified above.
- (3) Requests submitted under this provision must comply with all other requirements of the priority funding process in this Section and Section 1859.90.3.
- (4) Districts may decline to submit a request outside the normal 30-calendar day filing period without consequence. If the option to submit a request is declined, the requirements to participate in the standard 30-calendar day filing periods specified in (a) above remain in effect.

- (5) Unexpected cash proceeds from sources other than bond funds include, but are not limited to, the \$250 million appropriated from the General Fund to the 2016 State School Facilities Fund as a result of the enactment of Statutes of 2021, Chapter 44, Section 163 (Assembly Bill 130).
- (f) For purposes of this section "rescinded" or "rescission" shall mean that the Apportionment or approved advance release of funds request returns to unfunded approval status with a new unfunded approval date, except for (a)(5)(A). The new unfunded approval date will be 90 calendar days from the Apportionment date. The district or charter school will not be required to resubmit the Application and no further Application review will be required.
- SFP Regulation Section 1859.90.3: Participation in the Priority Funding Process This section applies to Applications for funding for new construction, modernization, Overcrowding Relief Grant, Career Technical Education Facilities Program, Facility Hardship pursuant to Sections 1859.82.1 and 1859.82.2, and Charter School Facilities Program, excluding advance release of design and/or site acquisition funds from a Preliminary Charter School Apportionment. (a) For each Application on the Unfunded List (Lack of AB 55 Loans) for new construction, modernization, Facility Hardship pursuant to Sections 1859.82.1 or 1859.82.2, the occurrences of (1) or (2) below shall be limited after the effective date of this regulation section [March 25, 2013]. For each Application on the Unfunded List (Lack of AB 55 Loans) for Overcrowding Relief Grant, Career Technical Education Facilities Program, and Charter School Facilities Program, excluding advance release of design and/or site acquisition funds from a Preliminary Charter School Apportionment, the occurrences of (1) or (2) below shall be limited after the effective date of this regulation section [October 1, 20141:
  - (1) The district abstains from participating in a priority funding 30-calendar day filing period described in Section 1859.90.2 for the Application on the Unfunded List (Lack of AB 55 Loans).
  - (2) The Application receives a priority funding Apportionment pursuant to Section 1859.90.2(a), and the district fails to meet the fund release requirements pursuant to Section 1859.90.2(c).
  - (b) The first occurrence of (a)(1) or (a)(2) shall result in the following, as applicable:
  - (1) If (a)(1) occurs, the Application shall retain its place on the Unfunded List (Lack of AB 55 Loans).
  - (2) If (a)(2) occurs, the priority funding Apportionment shall be rescinded and the Application shall be returned to the Unfunded List (Lack of AB 55 Loans) pursuant to Section 1859.90.2(c)(2).
  - (c) If subsection (b) has occurred, a subsequent occurrence of either (a)(1) or (a)(2) shall result in the rescission of the Application's Apportionment and/or unfunded approval, as applicable, and the removal of the Application from the Unfunded List (Lack of AB 55 Loans) without further Board action. The Application shall be returned to the applicant.
  - (d) For purposes of subsection (c), "rescinded" or "rescission" of an unfunded approval shall mean that the bond authority associated with the Apportionment or unfunded approval, as applicable, returns to the appropriate School Facility Program bond authority source for reallocation. If applicable, the pupils housed in

the project will be added back to the district's baseline eligibility pursuant to Sections 1859.51(d) for new construction or 1859.61(d) for modernization.

- SFP Regulation Section 1859.90.5: Local Bond Reimbursement Fund Releases When a school district uses local bond funds to make eligible project expenditures authorized in the Leroy F. Greene Act and state school bonds funds are made available to reimburse the state's share of those eligible project expenditures, the reimbursement funds shall be used as follows:
  - (a) Toward retiring the local bonds; and/or
  - (b) Toward uses permitted by the local bond, or
  - (c) For any high priority capital outlay expenditure in the district as permitted in Education Code Section 17070.63(c).

The use of the reimbursement funds in accordance with this section shall be subject to oversight by the applicable county office of education pursuant to Education Code Section 1240.

Page 2 of 2

## STATE OF CALIFORNIA

SCHOOL DISTRICT APPEAL REQUEST

24R 18A (KEN 10/0A)	
School District	Application Number
Lompoc Unified School District	54/69229-00-001
School Name	County
Manzanita Public Charter School	Santa Barbara
District Representative	E-mail Address
Douglas Sorum	sorum.douglas@lusd.org

#### **Purpose of Request:**

CAD 100 (D--- 10/00)

- 1. Request for apportionment of construction grant under the SFP's 18-month funding timeline to be under contract for at least 50% of funds, in lieu of the 90-day priority funding timeline.
- 2. Request expedited review/processing and apportionment of Modernization application for the Kitchen/MPR project (OPSC application TBD) and that the apportionment of construction grant be placed under the SFP's 18-month funding timeline to be under contract for at least 50% of funds, in lieu of the 90-day priority funding timeline.

Basis of Request:	
Law (Statute) Education Code (EC) Section 17076.10(d)	
Regulation	
Other (specify)	

#### **Description:**

This Application (Classroom/Admin Modernization, PTN 69229-99) is one of three elements in a Public Schools on Military Installations (PSMI) federal grant project. The second element PTN 69229-100) is a modernization and expansion of the campus' Kitchen-MPR building, and the third element is comprised of (3) new buildings and other site improvements. The third element creates sufficient new square footage to be used temporarily as swing space for the two modernization

Allowing this application the 18-month funding timeline in lieu of the 90-day priority funding will allow sufficient time for the two other project elements to be completed, approved by DSA, and all three elements bid and awarded as a single package, as required by the PSMI program. The current project schedule is targeting late March 2025 for contract award.

Please see supporting documents, Attachments 1-4.

SignAtuRe of AuthoRized diStRict RepReSentAtive	dAte
(2 4)	5/31/24

## **General Overview**

Lompoc Unified School District was invited to apply for a grant under the Public Schools on Military Installation (PSMI) in April 2020. This invitation was in response to the Facility Condition Assessment report completed for schools on installations and recognized in the Department of Defense's 2018 PSMI Prioritized List (Attachment #2). The Office of Local Defense Community Cooperation (OLDCC) prioritizes schools with the most severe capacity or facility condition deficiencies. The Manzanita site was rated Q-4, the most severe (worst) rating and was placed in the highest-ranking band for the program's funding.

The Manzanita site serves the Lompoc community at large as a K-6 school of choice. It specifically serves Vandenberg Space Force Base families and their children, which currently comprises 34% of Manzanita's enrollment.

The District applied for and was subsequently awarded a design grant under the PSMI program with a design grant allocation of \$2,754,800 from the Office of Local Defense Community Cooperation (OLDCC) (Exhibit #2). The PSMI federal grant program represents a critical funding stream for the Manzanita project recognized by OLDCC supported by the District. A distinctive feature of the PSMI program is its requirement for a 20% local or state match contribution from participating school districts. This requirement emphasizes the importance of local and state commitment to improving educational facilities for military-connected students. While federal funding provides a significant portion of the resources needed for these projects, the local or state match ensures a shared investment as the program requires.

Thus, the basis for this appeal request is secure the state funding with a timeline that allows the entirety of the PSMI project to proceed through design, DSA approval, and bidding/Board award.

## **District Background**

Lompoc Unified School District is located in Lompoc, California, approximately 150 miles northwest of Los Angeles. The District is in Santa Barbara County along the Central Coast, which is also home to Vandenberg Space Force Base (VSFB). That installation supports a population of over 18,000 people, including military, family members, contractors, and civilian employees. The population of the entire Santa Barbara County is roughly 443,000. Space Launch Delta 30, Vandenberg's host unit, supports West Coast launch activities for the Air Force, Department of Defense, National Aeronautics and Space Administration, national programs, and various private industry contractors.

Lompoc Unified is comprised of eleven elementary schools including the sponsored Manzanita Public Charter School, as well as two middle schools, and three high schools. The District serves Transitional Kindergarten through Twelfth Grade and maintains an enrollment of approximately 9,200 students.

There are three federal facilities within the District. In addition to Manzanita, the District also operates Crestview Elementary School and Vandenberg Middle School on VSFB property; Crestview ES is located within the secure perimeter of the base, while the other two are just east of the main gate.

# Site Background Information – Manzanita Public Charter School

Manzanita Public Charter School is a Transitional Kindergarten through Sixth grade campus serving approximately 450 students.

The campus was constructed as Los Padres Elementary School in 1966 in the midst of base housing to the east of VSFB's main gate. The east base housing was eventually removed in favor of creating VSFB housing within the secure perimeter of the base. With the elimination of adjacent housing, the Los Padres ES enrollment dropped significantly, and the District elected to close the school in 2007. LUSD granted Manzanita their charter status in early 2008 and the Manzanita Public Charter School began operating in August 2008 with an initial enrollment of 250 students.

## **Project Scope**

The ultimate objective of this project is the renovation, modernization, and expansion of Manzanita Public Charter School, which is responsive to and complies with the latest Facility Condition Assessment Report issued on March 22, 2018. The Facility Condition Assessment Report rated Manzanita Elementary School as Condition Q-4 (red) and Capacity C-4 (red). The "Manzanita PSMI Modernization and Expansion Project" will include seven new classrooms, a new food preparation and service area, renovating the existing multipurpose room, renovating the existing classrooms and administration buildings, a new gymnasium building, a new library/info center, creation of a courtyard style TK-K play yard, and addressing and enhancing the general systems and infrastructure which have reached their end-of-life utilization.

## Status to Date

In 2017, prior to the invitation to the PSMI program, Manzanita sought a small CSFP grant to address some minor facilities issues, including a small kitchen remodel, fencing, and painting improvements. OPSC Application #54/69229-00-002 was awarded at the January 24, 2018, SAB meeting in the amount of \$735,694.00, with Design Advance Funding of \$73,569.40 received in March 2019.

After the invitation to the PSMI program in April 2020 and the initial forecast of a much larger project to address all the Facilities Conditions Assessment Report deficiencies, Manzanita transferred the existing award to the District and assisted with expanding the CSFP grant to access the full modernization eligibility at the time, which would then serve as the primary funding source for the 20% non-federal match required by the PSMI program.

The initial CSFP grant triggered a deadline for the District to create the larger-scoped modernization plans, obtain CDE and DSA approval, and request expanded state funding no later than January 2023. Design funding from OPSC was released in December 2022, with an allocation of \$533,777 to the District for Advanced Design funding, and the District provided a local match of \$177,883.

The District secured the services of their primary architecture firm, Kruger Bensen Ziemer (KBZ) Architects, to assist with the PSMI project. In April 2022, a DSA pre-application meeting was held at the Los Angeles Regional office to review the proposed expanded modernization projects, and it was quickly identified that the Kitchen/MPR building would need to undergo a seismic retrofit as part of the project scope. In order to meet the January 2023 OSPC funding deadline, the Modernization was split into two projects: one for the more-intense Kitchen/MPR project (PTN 69559-100) that would require further analysis and study to include the seismic retrofit and would likely exceed the January 2023 deadline, and a second project (PTN 69559-99) that was the balance of the existing classroom and admin buildings for modernization that was approved by DSA on January 20, 2023. The new buildings and related sitework comprise the third element of the total project, and is currently in design development.

## Progress milestones achieved:

Element One - Classroom/Admin Modernizations:

The first element has been fully designed and approved by CDE and DSA. The third-party cost estimate has been completed.

Element Two - Kitchen/MPR Modernization & Expansion:

The seismic retrofit has been fully designed and the project approved by CDE and DSA. The third-party cost estimate has been completed.

Element Three – New Buildings and Site Improvements

Schematic design has been completed with a third-party cost estimate. With this third estimate, it allowed the first look at the overall project budget.

**Budget Review and Optimization:** 

The District, design team, and stakeholders have held several meetings regarding exceeding the initially forecast budget. Discussions were held regarding educational priorities for Manzanita and evaluations of any scope creep beyond improvements related to the Facilities Conditions Assessment report. The overall project has been reduced to address the highest priorities and needed replacements, and at the same time Manzanita and LUSD have agreed to increase their funding match commitment to increase the overall project budget needed to construct the priority and necessary improvements.

Engagement with Regulatory Agencies:

Constructing and modernizing school facilities on a military base requires significant consultation with installation staff and ongoing conversations with the Federal Team (OLDCC) to ensure

compliance with Federal Standards. The District has held monthly meetings with OLDCC and VSFB representatives in addition to the design team, OPSC, and other stakeholders. Engagements with regulatory bodies, including VSFB's Civil Engineer Squadron and the OLDCC federal compliance team have provided valuable insights and guidance to ensure compliance and facilitate approval processes. Recently, the District's consultant has completed the Cultural Resources Report necessary for the NEPA clearance, which is expected to be received this summer.

Following the budget alignment exercise, the District's design team has been engaged in the redesign and completion of the 60% documentation milestone scheduled for mid-August with another third-party cost estimate to follow. The construction design documents are scheduled for submission to DSA no later than October 31, 2024.

## **Concluding Comment**

In conclusion, the District is seeking to expedite review of the Kitchen/MPR project and allow both the Classroom/Admin project and the Kitchen/MPR project an apportionment under SFP's 18-month timeline due to the critical importance of securing funding for the renovation, modernization, and expansion of Manzanita Public Charter School. The funding and extended timeframe to get under contract will allow the full PSMI project to be realized. This project aligns with the priorities set forth by OLDCC and addresses significant functional and facility condition deficiencies identified in the Facility Condition Assessment Report. The PSMI Construction Grant under consideration amounts to approximately \$42.5 million, which would not otherwise be accessible to District without state funding that would be applied to the required \$10.6 million match. This project emphasizes the shared commitment to improving educational facilities for military-connected students, and leverages state funding to the greatest benefit of the students, families, and community served by Lompoc Unified School District.

## 2018 PUBLIC SCHOOLS ON MILITARY INSTALLATIONS (PSMI) PRIORITIZED LIST (Approved by the Deputy Secretary of Defense on April 15, 2019)

2011 PSMI List (#1 - #38) - IAW FY18 NDAA and FY19 NDAA, schools #1 thru #38 on the 2011 PSMI List were frozen in place and are reflected below along with new school names where applicable

						20:	11 CONDIT	ION		20	011 CAPACI	TY	
FY 2011 RANKING	FY 2011 BAND	STATE	SERVICE	INSTALLATION	SCHOOL NAME	Q-RATING	CONDITION INDEX (CI %)	CONDITION STATUS	C-RATING	% OVER CAPACITY	CAPACITY	CURRENT ENROLLMENT	CALCULATED CAPACITY (DoDEA)
1	1	TEXAS	Army	Fort Bliss	Logan Elementary School	Q-4	51.30		C-4	55%		915	589
2	1	WASHINGTON	Army	Joint Base Lewis-McChord	Hillside Elementary School	Q-4	53.21		C-4	54%		585	380
3	2	OKLAHOMA	Army	Fort Sill	Sheridan Road Elementary School (Renamed: Freedom ES)	Q-4	47.75		C-3	29%		539	418
4	2	CALIFORNIA	Navy	Naval Air Weapons Station China Lake	Murray Middle School	Q-4	55.62		C-3	21%		610	506
5	2	WASHINGTON	Army	Joint Base Lewis-McChord	Carter Lake Elementary School	Q-4	58.89		C-3	27%		435	342
6	2	LOUISIANA	Army	Fort Polk	South Polk Elementary School (Renamed: Parkway ES)	Q-4	59.70		C-3	17%		556	475
7	3	KANSAS	Army	Fort Riley	Fort Riley Middle School	Q-3	78.58		C-4	57%		660	421
8	3	CALIFORNIA	Air Force	Edwards Air Force Base	Forbes Elementary School	Q-3	60.92		C-4	46%		332	228
9	3	HAWAII	Army	Wheeler/Schofield Army Air Field	Hale Kula Elementary School (Renamed: Daniel K Inouye ES)	Q-3	70.20		C-4	37%		939	684
10	3	CALIFORNIA	Navy	Naval Air Weapons Station China Lake	Burroughs High School	Q-3	77.59		C-4	37%		1477	1077
11	3	NEW MEXICO	Air Force	Kirtland Air Force Base	Wherry Elementary School	Q-3	70.98		C-4	33%		532	399
12	4	OKLAHOMA	Army	Fort Sill	Geronimo Rd Elementary School (Consolidated into Freedom ES)	Q-4	44.82		C-1	Under		365	399
13	4	WASHINGTON	Army	Joint Base Lewis-McChord	Greenwood Elementary School (Renamed: Meriwether ES)	Q-4	52.34		C-2	6%		321	304
14	4	VIRGINIA	Navy	Naval Support Activity Norfolk	Camp Allen Elementary School	Q-4	53.07		C-1	Under		528	608
15	4	NEW JERSEY	Air Force	Joint Base McGuire-Dix-Lakehurst	Discovery Elementary School (Renamed: Endeavour ES)	Q-4	56.63		C-1	Under		223	304
16	4	WASHINGTON	Army	Joint Base Lewis-McChord	Clarkmoor Elementary School (Renamed: Rainier ES)	Q-4	56.83		C-2	3%		274	266
17	4	UTAH	Army	Dugway Proving Ground	Dugway High School	Q-4	57.20		C-1	Under		103	316
18	4	NEW JERSEY	Air Force	Joint Base McGuire-Dix-Lakehurst	Atlantis Elementary School (Consolidated into Endeavour ES)	Q-4	57.36		C-1	Under		206	247
19	4	WASHINGTON	Army	Joint Base Lewis-McChord	Beachwood Elementary School	Q-4	58.06		C-2	14%		476	418
20	4	KANSAS	Army	Fort Riley	Fort Riley Elementary School	Q-4	58.90		C-2	0%		370	370
21	5	CALIFORNIA	Marine Corps	Camp Pendleton	Mary Fay Pendleton Elementary School	Q-1	95.81		C-4	149%		900	361
22	5	CALIFORNIA	Marine Corps	Camp Pendleton	San Onofre School	0-1	90.16		C-4	87%		841	449
23	5	CALIFORNIA	Navy	Naval Base San Diego	Miller Elementary School	Q-2	89.49		C-4	74%		759	437
24	5	CALIFORNIA	Air Force	Travis Air Force Base	Scandia Elementary School	Q-2	88.17		C-4	64%		530	323
25	5	CALIFORNIA	Navy	Naval Air Station Lemoore	Akers Elementary School	Q-1	96.57		C-4	58%		720	456
26	5	VIRGINIA	Army	Fort Belvoir	Fort Belvoir Primary Elementary School (Constructed 1995; w/ renovs.)	Q-1	92.81		C-4	57%		1735	1102
27	5	CALIFORNIA	Navy	Naval Base San Diego	Hancock Elementary School	Q-2	86.04		C-4	54%		760	494
28	6	HAWAII	Army	Wheeler/Schofield Army Air Field	Solomon Elementary School	Q-3	63.14		C-3	27%		987	779
29	6	WASHINGTON	Army	Joint Base Lewis-McChord	Evergreen Elementary School	Q-3	67.47		C-3	25%		734	589
30	6	MARYLAND	Army	Fort George G. Meade	Meade High School	Q-3	67.76		C-3	26%		2248	1778
31	6	CALIFORNIA	Air Force	Edwards Air Force Base	Desert Junior-Senior High School	Q-3	72.56		C-3	21%		623	513
32	6		Air Force	Edwards Air Force Base	Irving L. Branch Elementary School	Q-3	77.90		C-3	21%		458	380
33	6	HAWAII	Marine Corps	Marine Corps Base Hawaii	Mokapu Elementary School	Q-3	77.95		C-3	27%		798	627
34	7	ARKANSAS	Air Force	Little Rock Air Force Base	Arnold Drive Elementary School	Q-3	61.82		C-1	Under		234	285
35	7	ARIZONA	Army	Yuma Proving Ground	James D. Price Elementary School	Q-3	62.22		C-1	Under		83	95
36	7	HAWAII	Army	Fort Shafter	Major General William R. Shafter Elementary School	Q-3	62.98		C-1	Under		178	342
37	7	CALIFORNIA	Navv	Naval Air Weapons Station China Lake	Richmond Elementary School	Q-3	65.12		C-2	15%		502	437
38	7	KANSAS	Army	Fort Riley	Jefferson Elementary School	Q-3	65.45		C-1	0%		389	389

#### 2018 PSMI List (#39 - #161)

	1411 2156 (	#33 - #1U1)											
					2018 CONDITION			2018 CAPACITY					
FY 2018 RANKING	FY 2018 RANKING BAND (NOTE 6)	STATE	SERVICE	INSTALLATION	SCHOOL NAME	Q-RATING (Current)	CONDITION INDEX (CI %)	CONDITION STATUS	C-RATING (Current)	% OVER CAPACITY	CAPACITY STATUS	CURRENT ENROLLMENT	CALCULATED CAPACITY (DoDEA)
39	1	IDAHO	Air Force	Mountain Home Air Force Base	Stephensen Elementary School	Q-4	42.95		C-4	45%		330	228
40	1	CALIFORNIA	Air Force	Vandenberg Air Force Base	Manzanita Elementary School	Q-4	57.20		C-4	31%		424	323
41	2	WASHINGTON	Navy	Naval Air Station Whidbey island	Crescent Harbor Elementary School	Q-4	55.14		C-3	24%		495	399
42	2	NEW MEXICO	Air Force	Kirtland Air Force Base	Sandia Base Elementary School	Q-4	54.09		C-3	21%		529	437
43	3	CALIFORNIA	Navy	Naval Air Station Lemoore	Neutra Elementary School	Q-3	65.57		C-4	48%		505	342
44	3	HAWAII	Navy	Joint Base Pearl Harbor-Hickam	Hickam Elementary School	Q-3	63.64		C-4	29%		613	475
45	3	CALIFORNIA	Marine Corps	Marine Corps Air Station Miramar	Chesterton Elementary School	Q-3	72.99		C-4	30%		443	342
46	3	ARIZONA	Air Force	Davis-Monthan Air Force Base	Borman K8	Q-3	78.63		C-4	33%		521	393
47	3	CALIFORNIA	Air Force	Vandenberg Air Force Base	Crestview Elementary School	Q-3	78.36		C-4	28%		533	418
48	4	NEW MEXICO	Air Force	Holloman Air Force Base	Holloman Elementary School	Q-4	33.75		C-1	Under		486	513

## 2018 PUBLIC SCHOOLS ON MILITARY INSTALLATIONS (PSMI) PRIORITIZED LIST (Approved by the Deputy Secretary of Defense on April 15, 2019)

						20	18 CONDIT	ION	2018 CAPACITY				
FY 2018 RANKING	FY 2018 RANKING BAND (NOTE 6)	STATE	SERVICE	INSTALLATION	SCHOOL NAME	Q-RATING (Current)	CONDITION INDEX (CI %)	CONDITION STATUS	C-RATING (Current)	% OVER CAPACITY	CAPACITY	CURRENT ENROLLMENT	CALCULATED CAPACITY (DoDEA)
49	4	WASHINGTON	Navy	Naval Air Station Whidbey island	Hand in Hand Learning Center and Home Connection	Q-4	48.89		C-2	13%		400	353
50	4	NEW MEXICO	Air Force	Holloman Air Force Base	Holloman Middle School	Q-4	41.12		C-1	Under		191	357
51	4	NEVADA	Air Force	Nellis Air Force Base	Coral Academy of Science Charter School	Q-4	52.80		C-2	1%		694	684
52	4	HAWAII	Navy	Joint Base Pearl Harbor-Hickam	Nimitz Elementary School	Q-4	55.98		C-2	4%		689	665
53 54	4	KANSAS HAWAII	Army	Fort Riley	Morris Hill Elementary School	Q-4	52.86		C-1	Under		180 255	266
55	4	OKLAHOMA	Navy Air Force	Joint Base Pearl Harbor-Hickam Altus Air Force Base	L. Mendel Rivers Elementary School	Q-4 Q-4	58.04 59.50		C-1 C-1	Under Under		353	380 437
56	5	CALIFORNIA	Marine Corps	Camp Pendleton	North Terrace K-8 School	Q-4 Q-1	100.00		C-1	151%		895	357
57	5	CALIFORNIA	Navy	Naval Air Weapons Station China Lake	Pierce Elementary School	Q-2	87.62		C-4	27%		361	285
58	5	LOUISIANA	Navy	Naval Air Station Joint Reserve Base New O		Q-1	94.00		C-4	28%		949	739
59		HAWAII	Army	Wheeler/Schofield Army Air Field	Wheeler Elementary School	Q-3	61.54		C-3	20%		818	684
60	6	FLORIDA	Air Force	MacDill Air Force Base	Tinker Elementary/Middle School	Q-3	79.25		C-3	20%		707	590
61	7	COLORADO	Air Force	United States Air Force Academy	Air Force Academy HS	Q-3	60.59		C-2	16%		1350	1166
62		HAWAII	Army	Wheeler/Schofield Army Air Field	Wheeler Middle School	Q-3	60.73		C-2	6%		786	739
63	7	CALIFORNIA	Air Force	Travis Air Force Base	Travis Elementary School	Q-3	65.87		C-2	12%		572	513
64	7	ALASKA	Air Force	Joint Base Elmendorf-Richardson	Ursa Major Elementary School	Q-3	68.60		C-2	15%		545	475
65	7	OKLAHOMA	Air Force	Vance Air Force Base	Eisenhower Elementary School	Q-3	69.61		C-2	11%		148	133 437
66 67	7	HAWAII	Navy Navy	Joint Base Pearl Harbor-Hickam Joint Base Pearl Harbor-Hickam	Mokulele Elementary School Pearl Harbor Kai Elementary School	Q-3 Q-3	60.02 61.35		C-1 C-1	Under Under		302 475	608
68	7	ILLINOIS	Navy	Naval Station Great Lakes	Forrestal Elementary School	Q-3	61.68		C-1	Under		436	475
69	7	TEXAS	Army	Fort Bliss	Bliss Elementary School	Q-3	61.77		C-1	Under		507	760
70		-	Air Force	Grand Forks Air Force Base	Nathan F. Twining Elementary/Middle School	Q-3	61.92		C-1	Under		288	749
71	7	COLORADO	Air Force	United States Air Force Academy	Douglass Valley Elementary School	Q-3	62.19		C-1	Under		324	399
72	7	HAWAII	Navy	Joint Base Pearl Harbor-Hickam	Pearl Harbor Elementary School	Q-3	62.90		C-1	Under		560	665
73	7	ALASKA	Army	Fort Wainwright	Tanana Middle School	Q-3	63.10		C-1	Under		388	758
74	7	KANSAS	Army	Fort Leavenworth	Patton Junior High School	Q-3	64.16		C-1	Under		302	525
75		CALIFORNIA	Marine Corps	Camp Pendleton	Stuart Mesa K-8 Elementary	Q-3	76.03		C-2	12%		620	552
76		MISSOURI	Army	Fort Leonard Wood	Pick Educational and Volunteer Facility	Q-3	65.79		C-1	Under		23	476
77		FLORIDA	Air Force	Eglin Air Force Base	Eglin Elementary School	Q-3	73.82		C-2	8%		515	475
78 79	7	NEW JERSEY FLORIDA	Air Force	Joint Base McGuire-Dix-Lakehurst	Performing Arts Academy	Q-3	67.33 77.79		C-1	Under 11%		270 508	357 459
80		MARYLAND	Navy Army	Naval Air Station Key West Fort George G. Meade	Sigsbee Charter School Meade Middle School	Q-3 Q-3	68.44		C-2 C-1	Under		620	870
81		NEW MEXICO	Army	White Sands Missile Range	White Sands Missile Range Elementary/Middle School	Q-3	68.71		C-1	Under		283	656
82		ARKANSAS	Air Force	Little Rock Air Force Base	Jacksonville Middle School	Q-3	71.81		C-2	2%		745	731
83	7	TEXAS	Army	Fort Bliss	Milam Elementary School	Q-3	70.83		C-1	Under		741	836
84	7	CALIFORNIA	Air Force	Beale Air Force Base	Lone Tree Elementary/Wheatland Charter Academy	Q-3	71.70		C-1	Under		542	817
85	7	SOUTH CAROLIN	Air Force	Shaw Air Force Base	Shaw Heights Elementary School	Q-3	71.93		C-1	Under		500	1007
86		SOUTH CAROLIN	Air Force	Shaw Air Force Base	High Hills Elementary School	Q-3	71.94		C-1	Under		489	1045
87	7	ALASKA	Army	Fort Wainwright	Arctic Light Elementary School	Q-3	72.97		C-1	Under		536	646
88		ARKANSAS	Air Force	Little Rock Air Force Base	Jacksonville Lighthouse Charter School	Q-3	75.96		C-2	3%		154	150
89	7	TEXAS	Air Force	Sheppard Air Force Base	Sheppard Air Force Base Elementary School	Q-3	73.56		C-1	Under		317	342
90 91	7	NORTH DAKOTA TEXAS	Air Force Army	Minot Air Force Base Fort Hood	Memorial Middle School Early College High School	Q-3 Q-3	74.27 78.28		C-1 C-2	Under 4%		186 778	309 748
91		LOUISIANA	Army	Fort Polk	North Polk Elementary School	Q-3	74.93		C-2 C-1	4% Under		396	684
93	7	ILLINOIS	Navy	Naval Station Great Lakes	Learn Charter School	Q-3	75.17		C-1	Under		452	542
94	7	CALIFORNIA	Army	Fort Irwin	Fort Irwin Middle School	Q-3	75.58		C-1	Under		262	608
95		MISSOURI	Air Force	Whiteman Air Force Base	Whiteman Elementary School	Q-3	75.81		C-1	Under		360	532
96		ALASKA	Army	Fort Wainwright	Ladd Elementary School	Q-3	77.07		C-1	Under		508	532
97		ALASKA	Air Force	Eielson Air Force Base	Anderson Elementary School	Q-3	77.25		C-1	Under		219	494
98	7	TEXAS	Army	Fort Hood	Clarke Elementary School	Q-3	79.38		C-1	0%		611	608
99		NEBRASKA	Air Force	Offutt Air Force Base	LeMay Elementary School	Q-3	78.92		C-1	Under		327	399
100	7	TEXAS	Army	Fort Hood	Venable Village Elementary School	Q-3	79.90		C-1	Under		596	722
101 102		MISSOURI GEORGIA	Army Army	Fort Leonard Wood Fort Gordon	Thayer Elementary School Freedom Park School	Q-2 Q-2	85.37 84.50		C-3	22% 18%		279 745	228 630
102	8	TEXAS	Army	Fort Gordon Fort Bliss	Chapin High School	Q-2 Q-1	98.36		C-3	20%		1791	1492
103		NEBRASKA	Air Force	Offutt Air Force Base	Peter Sarpy Elementary School	Q-1 Q-2	81.62		C-3	8%		411	380
105		CALIFORNIA	Navy	Naval Base San Diego	Perry Elementary School	Q-2	86.80		C-2	8%		369	342
106		MISSOURI	Army	Fort Leonard Wood	Partridge Elementary School	Q-2	85.86		C-2	6%		384	361
107	9	CALIFORNIA	Army	Fort Irwin	Lewis Elementary School	Q-2	80.21		C-1	Under		554	779
108	9	ALASKA	Air Force	Joint Base Elmendorf-Richardson	Ursa Minor Elementary School	Q-2	83.76		C-2	4%		315	304

## 2018 PUBLIC SCHOOLS ON MILITARY INSTALLATIONS (PSMI) PRIORITIZED LIST (Approved by the Deputy Secretary of Defense on April 15, 2019)

						201	L8 CONDITI	ION		20	018 CAPACI	TY	
FY 2018 RANKING	FY 2018 RANKING BAND (NOTE 6)	STATE	SERVICE	INSTALLATION	SCHOOL NAME	Q-RATING (Current)	CONDITION INDEX (CI %)	CONDITION STATUS	C-RATING (Current)	% OVER CAPACITY	CAPACITY	CURRENT ENROLLMENT	CALCULATED CAPACITY (DoDEA)
109	9	COLORADO	Army	Fort Carson	Mountainside Elementary School	Q-2	83.34		C-2	3%		487	475
110	9	NORTH DAKOTA		Minot Air Force Base	Dakota Elementary School	Q-2	81.47		C-1	Under		260	703
111	9	ARIZONA	Air Force	Davis-Monthan Air Force Base	Sonoran Science Academy	Q-2	81.48		C-1	Under		176	418
112	9	ALASKA	Air Force	Joint Base Elmendorf-Richardson	Mount Spurr Elementary School	Q-2	82.80		C-1	Under		250	304
113	9	KANSAS	Army	Fort Riley	Ware Elementary School	Q-2	82.82		C-1	Under		497	722
114	9	TEXAS NEBRASKA	Air Force	Joint Base San Antonio	Randolph Elementary School	Q-1	91.70 83.79		C-2	9%		640	589 418
115 116		MISSOURI	Air Force Army	Offutt Air Force Base Fort Leonard Wood	Fort Crook Elementary School  Wood Elementary School	Q-2 Q-2	84.81		C-1 C-1	Under Under		323 331	380
117		ALASKA	Air Force	Joint Base Elmendorf-Richardson	Orion Elementary School	Q-2	84.89		C-1	Under		280	456
118		CALIFORNIA	Air Force	Vandenberg Air Force Base	Vandenberg Middle School	Q-2	85.63		C-1	Under		659	872
119	9	COLORADO	Army	Fort Carson	Abrams Elementary School	Q-1	90.73		C-2	5%		498	475
120		FLORIDA	Air Force	Tyndall Air Force Base	Tyndall Elementary School	Q-2	86.90		C-1	Under		759	798
121		MARYLAND	Army	Fort George G. Meade	MacArthur Middle School	Q-2	87.27		C-1	Under		1023	1516
122		CALIFORNIA	Navy	Naval Base Coronado	Silver Strand Elementary School	Q-2	88.02		C-1	Under		334	513
123	9	NORTH DAKOTA		Minot Air Force Base	North Plains Elementary School	Q-2	88.26		C-1	Under		280	551
124 125	9	WASHINGTON		Fairchild Air Force Base	Anderson Elementary School	Q-1	91.24 89.52		C-2 C-1	2%		525 205	513 456
126		ALASKA ALASKA	Air Force Air Force	Joint Base Elmendorf-Richardson Eielson Air Force Base	Aurora Elementary School  Ben Eielson Junior/Senior High School	Q-2 Q-2	89.52		C-1	Under Under		351	615
127		ALASKA	Air Force	Eielson Air Force Base	Crawford Elementary School	Q-1	90.16		C-1	Under		301	589
128	9	ARIZONA	Army	Fort Huachuca	Colonel Johnston Elementary School	Q-1	91.20		C-1	Under		306	551
129	9	TEXAS	Army	Fort Hood	Montague Village Elementary School	Q-1	91.22		C-1	Under		584	741
130	9	CALIFORNIA	Army	Fort Irwin	Tiefort View Intermediate School	Q-1	91.64		C-1	Under		377	418
131	9	COLORADO	Army	Fort Carson	Fort Carson Middle School	Q-1	92.63		C-1	Under		686	741
132	9	MARYLAND	Army	Fort George G. Meade	West Meade Early Childhood Center	Q-1	93.20		C-1	Under		288	399
133	9	TEXAS	Army	Fort Hood	Meadows Elementary School	Q-1	98.26		C-2	5%		878	836
134 135	9	CALIFORNIA MISSOURI	Air Force	Vandenberg Air Force Base	Martha Negus Orthopedic School Williams Early Elementary Childhood Center	Q-1 Q-1	93.54 93.58		C-1 C-1	Under		42 301	49 399
136	9	TEXAS	Army Air Force	Fort Leonard Wood Joint Base San Antonio	Randolph Middle/High School	Q-1 Q-1	93.58		C-1	Under Under		810	965
137		MARYLAND	Army	Fort George G. Meade	Meade Heights Elementary School	Q-1	93.99		C-1	Under		367	418
138	9	TEXAS	Air Force	Joint Base San Antonio	Fort Sam Houston Elementary School	Q-1	99.41		C-2	6%		883	836
139	9	ARIZONA	Army	Fort Huachuca	General Myer Elementary School	Q-1	94.55		C-1	Under		269	475
140	9	COLORADO	Army	Fort Carson	Patriot Elementary School	Q-1	97.46		C-2	3%		645	627
141	9	TEXAS	Air Force	Joint Base San Antonio	Stacey Junior/Senior High School	Q-1	94.69		C-1	Under		398	805
142	9	TEXAS	Army	Fort Hood	Clear Creek Elementary School	Q-1	94.95		C-1	Under		689	912
143	9	KANSAS	Army	Fort Leavenworth	Bradley Elementary School	Q-1	95.60		C-1	Under		517	532
144	9	TEXAS KANSAS	Air Force	Joint Base San Antonio	Cole Middle/High School	Q-1	96.19 98.26		C-1 C-2	Under		725 581	843 570
145 146		NEW JERSEY	Army Air Force	Fort Riley Joint Base McGuire-Dix-Lakehurst	Seitz Elementary School Fort Dix Elementary School	Q-1 Q-1	98.26		C-2 C-1	2% Under		419	570
147	9	TEXAS	Air Force	Joint Base San Antonio	Lackland Elementary School	Q-1	97.62		C-1	Under		653	722
148	9	COLORADO	Army	Fort Carson	Wiekel Elementary School	Q-1	97.95		C-1	Under		600	722
149	9	MARYLAND	Army	Fort George G. Meade	Pershing Hill Elementary School	Q-1	97.95		C-1	Under		594	608
150	9	TEXAS	Army	Fort Hood	Oveta Culp Hobby Elementary School	Q-1	97.95		C-1	Under		712	798
151	9	KANSAS	Army	Fort Leavenworth	Eisenhower Elementary School	Q-1	97.95		C-1	Under		510	551
152	9	TEXAS	Army	Fort Hood	Audie Murphy Middle School	Q-1	97.97		C-1	Under		758	935
153	9	CALIFORNIA	Marine Corps	Camp Pendleton	Santa Margarita Elementary School	Q-1	98.50		C-1	Under		645	658
154	9	TEXAS WYOMING	Army Air Force	Fort Bliss	Colin Powell Elementary School	Q-1	100.00 99.94		C-1	1%		613 342	608 342
155 156	9	UTAH	Air Force Army	F.E. Warren Air Force Base Dugway Proving Ground	Freedom Elementary School Dugway Schools	Q-1 Q-1	100.00		C-1 C-1	0% Under		129	342
157	9	VIRGINIA	Army	Fort Belvoir	Fort Belvoir Upper Elementary School (Constructed 2015)	Q-1 Q-1	100.00		C-1	Under		583	627
158	9	LOUISIANA	Army	Fort Polk	Parkway Elementary School	Q-1	100.00		C-1	Under		602	703
159	9	VIRGINIA	Air Force	Joint Base Langley-Eustis	General Stanford Elementary School	Q-1	100.00		C-1	Under		463	589
160		WASHINGTON	Army	Joint Base Lewis-McChord	Meriwether Elementary School	Q-1	100.00		C-1	Under		336	684
161	9	WASHINGTON	Army	Joint Base Lewis-McChord	Rainier Elementary School	Q-1	100.00		C-1	Under		491	722
NA	NA	CALIFORNIA	Air Force	Edwards Air Force Base	William A. Bailey Elementary School	Q-1	93.22	Note 1	C-1	0%	Note 1	0	418
NA	NA	TEXAS	Army	Fort Hood	CW Duncan Elementary School	Q-3	76.22	Note 1	C-1	0%	Note 1	0	855
NA	NA NA	KANSAS	Army	Fort Leavenworth	Annex 207	Q-3	70.26	Note 1	C-1	0%	Note 1	0	646
NA NA	NA NA	KANSAS NORTH DAKOTA	Army Air Force	Fort Riley Grand Forks Air Force Base	Custer Hill Elementary School  Carl Ben Eielson Elementary School	Q-4 Q-4	51.05 57.56	Note 1 Note 1	C-1 C-1	0% 0%	Note 1 Note 1	0	266 342
NA NA		NEW MEXICO	Air Force	Holloman Air Force Base	Holloman Intermediate School	Q-4 Q-4	41.42	Note 1	C-1	0%	Note 1	0	285
1373		CALIFORNIA	Navy	Naval Air Weapons Station China Lake	Vieweg Elementary School	Q-4	48.69	Note 1	C-1	0%	Note 1	0	266

#### 2018 PUBLIC SCHOOLS ON MILITARY INSTALLATIONS (PSMI) PRIORITIZED LIST

(Approved by the Deputy Secretary of Defense on April 15, 2019)

						2018 CONDITION			2018 CAPACITY				
FY 2018 RANKING	FY 2018 RANKING BAND (NOTE 6)	STATE	SERVICE	INSTALLATION	SCHOOL NAME	Q-RATING (Current)	CONDITION INDEX (CI %)	CONDITION STATUS	C-RATING (Current)	% OVER CAPACITY	CAPACITY	CURRENT ENROLLMENT	CALCULATED CAPACITY (DoDEA)
NA	NA	CALIFORNIA	Air Force	Vandenberg Air Force Base	Maple High School	Q-4	44.26	Note 1	C-1	0%	Note 1	0	374
NA	NA	MARYLAND	Army	Fort George G. Meade	Manor View Elementary School	N/A	N/A	Note 2	N/A	N/A	Note 2	N/A	N/A
NA	NA	ARIZONA	Army	Fort Huachuca	Col Smith Middle School / School Closed	N/A	N/A	Note 1	N/A	N/A	Note 1	N/A	N/A
NA	NA	IDAHO	Air Force	Mountain Home Air Force Base	Stephensen Middle School / School Demolished	N/A	N/A	Note 3	N/A	N/A	Note 3	N/A	N/A

Notes:

- 1) Closed; School is shuttered or no longer used for student instruction.
- 2) Not Assessed; School was inaccessible due to construction activities in progress.

3) Not Assessed; School demolished.

Condition Q-Ratings Capacity Percentage C-Ratings

Q-1: 100 - 90 Good C-1: 0% or Under
Q-2: 89 - 80 Fair C-2: 1% - 15% over capacity
Q-3: 79 - 60 Poor C-3: 16% - 24% over capacity
Q-4: 59 - 0 Failing C-4: At least 25% over capacity

<u>Band Ranking:</u> Colors converted to numerical scores (Red = 3 points; Yell ow = 2 points; Green= 1 point) and the bands were rank ordered based on combined score (higher score = higher priority). Bands with the same score were rank ordered first by prioritizing those bands with red in either criterion over those without red; then by giving priority to the condition grade over the capacity grade. Within each band, schools are listed in order of the numerical score (worst to best) of the priority criteria. For example, in band number one where condition is weighed slightly heavier than capacity, the schools are listed within the band in order of the condition numerical score. The nine bands are shown below in order of priority:

Band 1 -Red Condition - Red Capacity ( 6 points)

Band 2 -Red Condition - Yellow Capacity (5 points)

Band 3 - Yellow Condition - Red Capacity (5 points)

Band 4 -Red Condition - Green Capacity ( 4 points)

Band 5 - Green Condition - Red Capacity (4 points)

Band 6 -Yell ow Condition - Yell ow Capacity ( 4 points)

Band 7 -Yellow Condition - Green Capacity (3 points)

Band 8 - Green Condition - Yellow Capacity (3 points)

Band 9 - Green Condition - Green Capacity (2 points)

# Office of Local Defense Community Cooperation

## **Department of Defense**

#### **Notice Of Award**

1.FEDERAL AWARDING AGENCY

U.S. DEPARTMENT OF DEFENSE OFFICE OF LOCAL DEFENSE COMMUNITY COOPERATION 2231 CRYSTAL DRIVE, SUITE 520 ARLINGTON, VA 22202 2.INSTRUMENT TYPE:

**Grant Agreement** 

**3.AWARD TYPE** 

Non-Construction

**4.TYPE OF ACTION:** 

5.FEDERAL AWARD DATE:

**New Award** 

2022-11-07

**6.AWARDED TO:** 

7.PRINCIPAL INVESTIGATOR

Lompoc Unified School District 1301 North A Street Lompoc CA

Lompoc CA 93436-3516 Jennifer Morgan

Interim Director of Fiscal Services.

1301 N A Street

morgan.jennifer@lusd.org

**8.UNIQUE ENTITY IDENTIFIER:** 

9.OLDCC AWARD NUMBER:

WN26RWZ9C547

SCON976-23-02

10.FEDERAL AWARD IDENTIFICATION NUMBER:

11.PROGRAM TYPE:

HQ00052310003

**School Construction** 

12.AMENDMENT NUMBER:

13.REGULATORY AUTHORITY:

2 CFR 200

14.PERIOD OF PERFORMANCE:

**15.STATUTORY AUTHORITY:** 

03/01/2022 - 12/31/2023

Section 846 of FY 2019 National Defense Authorization Act (PL 115-232) and Consolidated Appropriations Act FY 2020 (PL 116-93)

**16.CFDA NUMBER AND TITLE:** 

12.600 Community Investment

17.TITLE AND DESCRIPTION:

Manzanita Public Charter School Lompoc Unified School District Design - Vandenberg Space Force Base

#### **18.BUDGET SUMMARY**

	FEDERAL	NON-FEDERAL	TOTAL APPROVED BUDGET
PREVIOUSLY OBLIGATED	\$0	\$0	\$0
OBLIGATED BY THIS ACTION	\$2,754,800	\$703,256	\$3,458,056
INDIRECT COST RATE IS: 0	\$0	\$0	\$0
TOTAL OBLIGATED ON AWARD	\$2,754,800	\$703,256	\$3,458,056
GRANT TOTAL	\$2,754,800	\$703,256	\$3,458,056

#### 19.FEDERAL AGENCY POINTS-OF-CONTACT

GRANTS MANAGEMENT SPECIALIST:	PROJECT MANAGER:
Frank Davis	Louis Littleton
frank.a.davis68.ctr@mail.mil	louis.c.littleton.civ@mail.mil
703-697-2078	(916) 557-7316

#### **20.TERMS AND CONDITIONS**

The following terms and conditions are incorporated herein by reference with the same force and effect as if they were given in full text. Upon request the Federal awarding agency will make the full text available, or they can be found as described below.

The following documents may be found at: <a href="https://oldcc.gov/grant-management-administration.">https://oldcc.gov/grant-management-administration.</a>

National Policy Requirements General OLDCC Terms and Conditions Program-Specific Terms and Conditions

#### **Special Conditions**

1. This grant period is from March 1, 2022, through December 31, 2023. Eligible costs incurred between March 1, 2022, and the date of this agreement are allowable and reimbursable.

#### 21.AWARD PERFORMANCE GOALS

REPORTING TYPE	FREQUENCY	DUE DATE
Performance Report	Quarterly	2022-06-30
Performance Report	Quarterly	2022-09-30
Performance Report	Quarterly	2022-12-31
Performance Report	Quarterly	2023-03-31
Federal Financial Report	Quarterly	2023-03-31
Performance Report	Quarterly	2023-06-30
Performance Report	Quarterly	2023-09-30
Performance Report	Quarterly	2024-04-30
Federal Financial Report	Quarterly	2024-04-30

#### 22.AFFIRMATION OF AWARD

By signing this agreement, the Authorized Representative assures that the recipient will carry out the project/program described in its application and will comply with the terms and conditions and other requirements of this award.

FOR THE RECIPIENT

FOR THE UNITED STATES OF AMERICA

Patrick O'Brien Award Official

**Date Signed** 2022-11-07



Updated 29 May 2024

## MPCS Overall Project Schedule (2024) (latest updates in bold)

**Completion Date** 

/alue Engineering/Budget Resolution Complete	
Jpdated backgrounds from KBZ to Consultants	
CDE Approval of Kitchen/MPR project	•
.USD/KBZ to submit OPSC Appeal Letter(s)	
.USD/KBZ to submit OPSC (SAB Form 50-04) Application for Kitchen/MPR	•
Cultural Resources Study Complete by Dudek (1st draft completed 5/17)	
SHPO review of Cultural Resources Study	
NEPA completed by VSFB	
USD to submit Funding Request to OPSC	
50% complete from Mechanical and Structural	7/26
50% complete from all other consultants	8/9
50% review comments published by KBZ	
DPSC sends LUSD Appeal to SAB to switch to 18-month timeline & expedited processing of	of K-MPR 8/28
PSMI Construction Grant 1st Draft	•
KBZ to register project with DSA with 11/5 submittal date (10/31 upload target)	9/17
DPSC requests funding Apportionment at SAB	9/25
95% (DSA Submittal) from Mechanical	-
95% (DSA Submittal) from all other consultants	10/25
DSA V1 submittal upload target (KBZ)	10/31
PSMI Construction Grant 2st Draft	<u> </u>
KBZ revisions to Classroom/Admin $\&$ Kitchen/MPR projects to align with New Bldgs/Site	
OSA V1 comments received (estimated)	•
(BZ to initiate Final 3 <sup>rd</sup> Party Estimate for total project (all three DSA packages)	
OSA V2 corrections from all consultants (Studio responses & revised docs) (estimated)	
OSA V2 upload (KBZ) (estimated)	
OSA V2 comments received (estimated)	·
inal 3 <sup>rd</sup> Party Estimate for total project (all three DSA packages)	12/20
PSMI Construction Grant Submittal	
OSA V3 upload / in-person backcheck (estimated)	
DSA Approval/Ready to Bid	
(BZ compilation of (3) projects into master Bid Set	• •
Bid Period	
PSMI Construction Grant Approval	
USD Board Award	
Deadline to be 50% under contract for Modernization scope (OPSC funding)	March 25, 2026
USD to submit OPSC Fund Release Authorization (Form SAB 50-05)	(?)

SAB Meeting: December 3, 2024

Charter School Facilities Program Rehabilitation - Adjusted Grant Approval

		APPLICANT DATA		
Applicant:	Lompoc Unified	PTN:	69229-99	•
Application No:	54/69229-00-001	County:	Santa Barbara	
School Name:	Manzanita Public Charter	District:	Lompoc Unified	

HISTORY OF PROJECT FUNDING							
							State
	Fund	Proposition			Previously	Authorized	Apportionment
	Code				Authorized	This Action	This Action
State Share							
CSFP Rehab/Add. Grant	051-540	51	\$	\$	6,307,153.60 \$	\$	
CSFP Rehab/Add. Grant	055-540	55			587,273.40		
Applicant Share							
Cash Contribution					6,894,427.00		
Total			\$	0.00 \$	13,788,854.00 \$	0.00 \$	0.00
Funding Sources:	Proposition 5	5 Bonds/2004-	Mar.; Proposit	tion 51 Bonds/2016	-Nov.		

APPLICATION	DATA	PROGRA	M GRANT DATA	
Type of Project:	Elementary School	Base Grant	\$	6,693,618.00
Other Square Feet:	22,657.75	Access/Fire Code 3%		200,809.00
Toilet Square Feet:	1,611.25	Total State Share (50%)		6,894,427.00
Number of Classrooms:	21	Applicant Share (50%)		6,894,427.00
Recommended Acres:	9.9	Total Project Cost	\$	13,788,854.00
Existing Acres:	14.74			

#### STIPULATED TERMS & NEXT STEPS

Pursuant to the Board's action on December 3, 2024, the Applicant is required to submit a complete Fund Release Authorization (Form SAB 50-05) on or before June 3, 2026, otherwise, the apportionment will be rescinded without further Board action. The Board rescinded the prior Priority Funding Apportionment made at the September 25, 2024 meeting and reapportioned the project to provide 18 months to submit a valid Form SAB 50-05.

The Form SAB 50-05 must be signed by the designated Applicant Representative and must be received by the Office of Public School Construction prior to 11:59 p.m. on June 3, 2026. The form may be submitted electronically via OPSC Online or via email to

OPSCApplicationReviewTeam@dgs.ca.gov. OPSC will continue to accept hard copy versions that are mailed or hand delivered to the Office of Public School Construction at 707 Third Street, 4th Floor, West Sacramento, CA 95605.

The Applicant shall ensure that it is in compliance with all applicable laws, regulations and certifications it made on the program forms.

The Applicant is required to submit a signed Grant Agreement pursuant to School Facility Program Regulation Section 1859.90.4 for the project prior to or concurrent with a request for the release of funds.

The Applicant is responsible for ensuring that the project is compliant with Prevailing Wage Monitoring and/or Labor Compliance Program requirements at the time construction contracts are executed and/or construction commenced.

The Applicant previously received \$660,842.80 for advance design costs.

SAB Meeting: December 3, 2024

**Modernization - Adjusted Grant Approval** 

#### APPLICANT DATA

 Applicant:
 Lompoc Unified
 PTN:
 69229 - 100

 Application No:
 57/69229-00-017
 County:
 Santa Barbara

School Name: Manzanita Public Charter

### HISTORY OF PROJECT FUNDING

					State
	Fund	Proposition	Previously	Authorized	Apportionment
	Code		Authorized	This Action	This Action
State Share					
Mod/Add. Grant	001-2324	GF	\$ \$	1,042,560.00 \$	1,042,560.00
<b>Applicant Share</b>					
<b>District Contribution</b>				695,040.00	
Total			\$ 0.00 \$	1,737,600.00 \$	1,042,560.00
Eunding Courses	Canaral Funda E	V 2022/2024			

Funding Source: General Funds FY 2023/2024

APPLICATION D	ATA		PROGRAM	GRANT DATA	
Type of Project:	Eleme	ntary School	Accessibility Fire Grant	\$	22,774.00
Pupils Assigned Under 50 Yrs:	K-6:	0	Base Grant - Over 50Yr	\$	759,122.00
			Fire Detection	\$	17,745.00
Pupils Assigned Over 50 Yrs:	K-6:	91	Small Size Project	\$	91,095.00
			Utilities	\$	151,824.00
			Total State Share (60%)		1,042,560.00
Recommended Acres:		10.4	Applicant Share (40%)		695,040.00
Existing Acres:		14.74	Total Project Cost	\$	1,737,600.00

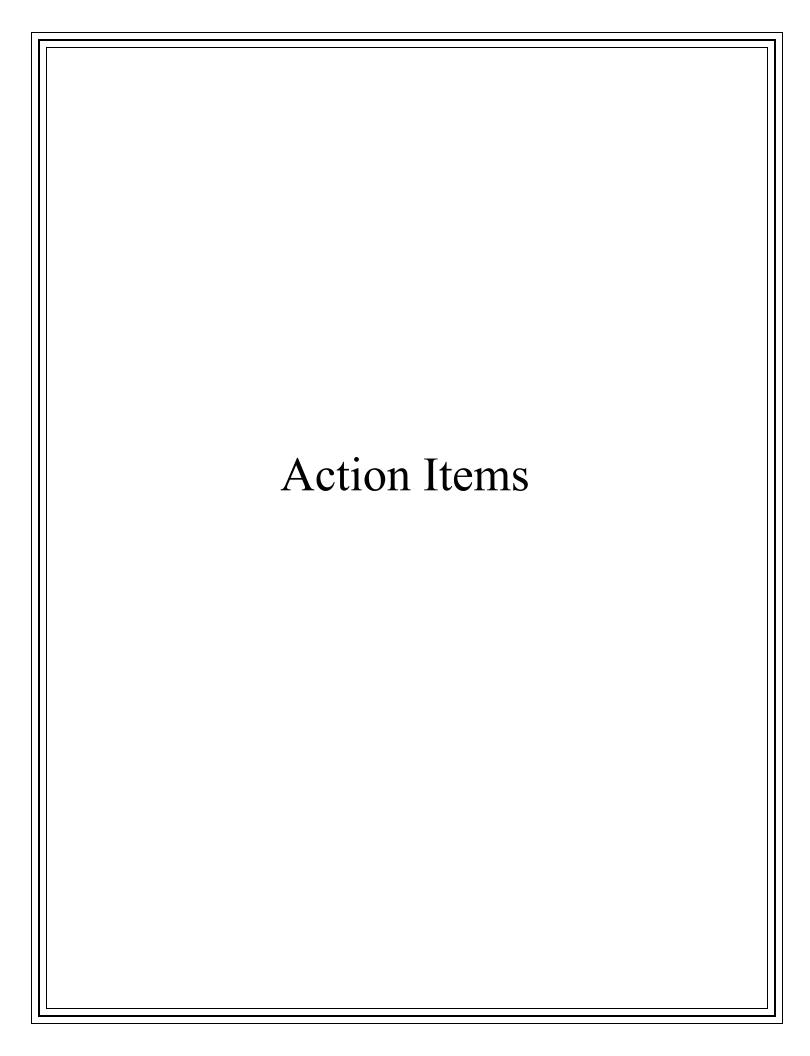
#### STIPULATED TERMS & NEXT STEPS

The Applicant shall ensure that it is in compliance with all applicable laws, regulations and certifications it made on the program forms.

The Applicant is required to submit a signed Grant Agreement for the project prior to or concurrent with a valid Fund Release Authorization (Form SAB 50-05). Failure to submit an executed Grant Agreement and valid Form SAB 50-05 prior to the deadline shall result in the Apportionment being rescinded without further board action.

The Applicant is responsible for ensuring that the project is compliant with Prevailing Wage Monitoring and/or Labor Compliance Program requirements at the time construction contracts are executed and/or construction commenced.

A valid Fund Release Authorization (Form SAB 50-05) must be signed by the designated District Representative and must be received by the Office of Public School Construction prior to 11:59 p.m. within 18 months (June 3, 2026) of SAB approval of the Apportionment for this project. The form may be submitted electronically via OPSC Online or via email to OPSCApplicationReviewTeam@dgs.ca.gov.



# REPORT OF THE EXECUTIVE OFFICER State Allocation Board Meeting, December 3, 2024

## PROPOSED BOARD POLICIES FOR INITIAL IMPLEMENTATION OF PROPOSITION 2 FOR THE SCHOOL FACILITY PROGRAM

#### PURPOSE OF REPORT

To present the State Allocation Board (Board) with policy recommendations for initial implementation of the Kindergarten through Grade 12 Schools and Local Community College Public Education Facilities Modernization, Repair, and Safety Bond Act of 2024 (Proposition 2), which was approved by a majority of California's voters on November 5, 2024.

#### **DESCRIPTION**

On November 5, a majority of California's voters approved Proposition 2, which implements the provisions of Assembly Bill (AB) 247 (Muratsuchi, Chapter 81, Statutes of 2024). In part, Proposition 2 provides \$8.5 billion in proceeds from the sale of bonds for the construction and modernization of Transitional Kindergarten (TK) through Grade 12 school facilities.

Proposition 2 specifies that the \$8.5 billion is allocated to the School Facility Program (SFP) as follows:

- New Construction \$3.3 billion
  - o Up to 10 percent (\$330 million) shall be available to small school districts
- Modernization \$4.0 billion
  - o Up to 10 percent (\$400 million) shall be available to small school districts
  - Up to \$115 million shall be available to address the remediation of lead in water
- Charter School Facilities Program (CSFP) \$600 million
- Career Technical Education Facilities Program (CTEFP) \$600 million

Proposition 2 also makes numerous changes to the SFP, including:

- Requires submittal of a five-year school facilities master plan as a condition of participating in the SFP;
- Establishes a points-based methodology for calculating the local contribution a school district is required to make to be eligible to receive state funding;

<sup>&</sup>lt;sup>1</sup> Subject to certification of the election results by the California Secretary of State by December 13, 2024.

- Requires school districts participating in the SFP New Construction or Modernization programs after November 5, 2024, to submit an updated report of the school district's existing school building capacity;
- Authorizes additional state funding for the replacement of school buildings that are at least 75 years old;
- Establishes several new supplemental grants and authorizes the Board to provide interim housing assistance following specified natural disasters;
- Provides specified assistance to school districts with a school facility on a
  military installation, small school districts, and for the testing and remediation
  of specified lead levels in water fountains and faucets used for drinking or
  preparing food on school sites; and
- Increases the maximum level of total bonding capacity allowable for a school district to be eligible for financial hardship assistance.

This item proposes to set Board policy on several aspects of Proposition 2 that need to be addressed immediately, until regulatory amendments are presented to the Board and approved by the Office of Administrative Law (OAL), to provide school districts and stakeholders necessary guidance for the continued submittal of applications for funding.

#### **AUTHORITY**

See Attachments A1 and A2.

#### **BACKGROUND**

Proposition 2 makes numerous changes to the SFP. These changes are applicable to all SFP applications received on or after October 31, 2024. Proposition 2 specifies that SFP applications received before October 31, 2024 will be processed to the Board in accordance with SFP statutes as they read on January 1, 2024.

#### Need for Immediate Action

Although it will take time for staff to process grandfathered applications received before October 31, 2024, staff has noted the need for early guidance from the Board to inform school districts who submitted applications on or after October 31, 2024, or who are currently planning to submit applications for funding. Staff has also determined the need for the Board to set some program parameters expeditiously so that Facility Hardship Program and Seismic Mitigation Program applications, which address imminent health and safety needs and receive expedited processing and funding under existing SFP regulations, are processed under Proposition 2 quickly and without delay.

#### Implementation Timing

This item is intended to seek Board guidance on the most critical components for initial implementation of Proposition 2 and it is not all-inclusive of all aspects of Proposition 2. Stakeholder input and feedback will be critical to inform implementation of many aspects of Proposition 2. This feedback is planned to occur beginning in early 2025 through a series of stakeholder meetings. Once stakeholders have had the opportunity to provide input and feedback, staff will present proposed recommended regulatory changes to the Board for consideration and approval. Attachment C presents estimated timelines for implementation of Proposition 2.

#### STAFF ANALYSIS/STATEMENTS

For purposes of the SFP, "school district" is defined as "a school district or a county office of education," and hereafter the term "school district" in this item refers to this definition unless otherwise specified. This definition does not include charter school applicants that are eligible to apply for the Charter School Facility Program.

Proposition 2 defines "small school district" as "a school district with an enrollment of fewer than 2,501 pupils."

Topic #1 – New Construction and Modernization Program Authority Set Asides
Proposition 2 allows up to 10 percent of the funding allocated for both New
Construction and Modernization to be available for small school districts. Proposition
2 also allows up to \$115 million from Modernization authority to be available to
address the remediation of lead in water. Finally, Proposition 2 requires the Board to
provide a grant of \$5 million to the California Department of Education (CDE) from
the funding allocated for New Construction and/or Modernization to augment CDE's
federal Supporting America's School Infrastructure grant and support priority school
districts, as defined.

Staff intends to present options to the Board at a future meeting regarding amounts to be set aside from the funding allocated by Proposition 2 for New Construction and Modernization for these purposes, as well as for necessary administrative costs.

Topic #2 – Unfunded Approvals and Priority Funding Apportionments
In recent years, the Board has been able to provide direct apportionments to New
Construction and Modernization projects due to the availability of General Fund
resources for the SFP from the Budget Acts of 2021-22 through 2023-24. The
remaining General Fund proceeds available for SFP projects are anticipated to be
exhausted by February 2025. With a return to bond funding for the SFP as the result
of voter approval of Proposition 2, staff notes that once remaining General Fund
proceeds are exhausted, staff will present processed SFP applications to the Board
for consideration of Unfunded Approvals. Upon the Board's Unfunded Approval,
projects will be placed on the Unfunded List (Lack of AB 55 Loans) and must
participate in the priority funding process as outlined in SFP Regulation Sections
1859.90.2 and 1859.90.3 to receive Proposition 2 bond funds. This process will
apply to New Construction, Modernization, CSFP, and CTEFP projects. These

projects will also be subject to the regulations guiding non-participation in the priority funding process.

#### Topic #3 - Five-Year School Facilities Master Plans

Proposition 2 requires that, as a condition of participating in the SFP, school districts must submit to OPSC a five-year school facilities master plan, or an updated five-year school facilities master plan, approved by the governing board of the school district.

#### Proposition 2 requires:

- School districts to include specified minimum elements as part of the required five-year school facilities master plan, including an inventory of existing facilities, sites, and property.
- OPSC to develop guidelines, in consultation with CDE, that school districts may use to guide the development of the school facilities master plan.
- OPSC to develop guidelines or standards, in consultation with CDE, that school districts must use to develop and submit the inventory of existing facilities, sites, and property, which must include specified elements.
- The State Controller's Office (SCO) to include instructions in the K-12 audit guide to verify that all required components are reflected in participating school districts' school facilities master plans.
- School districts to update their school facilities master plans to reflect any changes in enrollment, capacity, or other areas, as appropriate for purposes of participating in the SFP.

Prior to the passage of Proposition 2, OPSC heard from some school districts and stakeholders who expressed concern regarding implementation of the five-year school facilities master plan requirement. In particular, concerns were expressed regarding whether the time necessary for OPSC and CDE to develop the required guidelines, and the time and potential cost for school districts to create or update a master plan, would preclude school districts from submitting otherwise complete applications for funding in the meantime.

Proposition 2 requires submittal of a five-year school facilities master plan with specified elements as a condition of SFP participation, but it does not specify when the required master plan must be submitted. OPSC recommends that the Board consider establishing expectations around the timelines for school districts to submit the required five-year master plan so that school districts have a clear understanding of how to fulfill the new statutory requirement while minimizing impact to timelines for current and upcoming projects. Additionally, OPSC recommends that the timelines consider the unique nature of Facility Hardship and Seismic Mitigation Program applications requesting funding to address imminent health and safety issues or to seismically retrofit the most vulnerable facilities. Specifically, OPSC recommends

that the Board adopt the following timelines and policies:

- 1. Facility Hardship Program and Seismic Mitigation Program Applications
  - Under existing SFP regulations, applications for Facility Hardship and the Seismic Mitigation Program receive first priority for processing and presentation to the Board for funding consideration. Facility Hardship and Seismic Mitigation Program applications submitted on or after October 31, 2024 are subject to the Proposition 2 requirement to submit a five-year school facilities master plan.
  - Accordingly, to allow submittal, processing, and approval of these applications without delay, submittal of the master plan will be required by the time the school district's substantial progress certification for construction of the project is due (18 months after fund release), or by the time of submittal of the 100 percent complete *Expenditure Report* (Form SAB 50-06), whichever occurs first.
  - OPSC will contact all school districts that submitted applications between October 31, 2024 and December 3, 2024 to request a governing board resolution acknowledging the requirement to submit the master plan by the previously mentioned deadline. The governing board resolution must also acknowledge the project may be rescinded for failure to submit a master plan with the required components. These school districts will be provided 60 days to submit the resolution to OPSC or the application will be returned to the applicant.
  - O Applications submitted on or after December 4, 2024 will be required to include a governing board resolution acknowledging the requirement to submit the master plan by the previously mentioned deadline. The governing board resolution must also acknowledge the project may be rescinded for failure to submit a master plan with the required components. OPSC will provide applicants who submit an application without the resolution a corrective "24-hour letter" to request submittal of the resolution to OPSC within 24 hours or the application will be returned to the applicant.
- New Construction and Modernization applications submitted on October 31, 2024 through 12 months following OAL's approval of regulations implementing these policies
  - To allow continuous submittal of applications, submittal of the master plan will be required at the time the application is processed by OPSC, prior to presentation to the Board for approval. Consistent with current practice, OPSC will notify school districts 90 days in advance of commencing application processing.
  - OPSC will contact all school districts that submitted applications between October 31, 2024 and December 3, 2024 to request a

governing board resolution acknowledging the requirement to submit the master plan at the time the application is processed by OPSC. The governing board resolution must also acknowledge the project may be rescinded for failure to submit a master plan with the required components. These school districts will be provided 60 days to submit the resolution to OPSC or the application will be returned to the applicant.

- Applications received on December 4, 2024 through 12 months following OAL's approval of regulations implementing these policies will be required to submit a governing board resolution acknowledging the requirement to submit the master plan by the time the application is processed by OPSC. The governing board resolution must also acknowledge the project may be rescinded for failure to submit a master plan with the required components. OPSC will provide applicants who submit an application without the resolution a corrective "24-hour letter" to request submittal of the resolution to OPSC within 24 hours or the application will be returned to the applicant.
- 3. New Construction and Modernization applications submitted more than 12 months following OAL's approval of regulations implementing these policies
  - Applications received more than 12 months following OAL's approval
    of regulations implementing these policies will be required to submit
    the master plan at the time the application is submitted to OPSC.
    Applications submitted without the master plan will be provided a
    corrective "24-hour letter" to request submittal of the master plan to
    OPSC within 24 hours or the application will be returned to the
    applicant.

OPSC and CDE plan to begin a series of stakeholder meetings in early 2025 to clearly identify the five-year master plan components required by Proposition 2, develop additional guidance for the five-year master plans, and to discuss formal regulatory changes to make the previously mentioned timeline policies permanent. OPSC intends to present regulatory changes on this topic to the Board no later than June 30, 2025.

Following OAL approval of the regulations implementing these policies, OPSC will work with SCO to amend the K-12 audit guide instructions.

#### Topic #4 - Required Local Matching Share

Historically, SFP New Construction and Modernization projects have been eligible for a fixed state share percentage of the total approved project cost, except for school districts eligible for financial hardship funding, which may receive up to 100 percent state funding. School districts applying for New Construction funding must provide an equal matching share. When applying for Modernization funding, the state historically provides 60 percent of the total approved project cost, and the school district provides 40 percent of the total approved project cost.

Proposition 2 establishes a points-based determination and sliding scale for the required state and local matching shares for SFP projects that do not qualify for financial hardship assistance<sup>2</sup>. Proposition 2 specifies the number of points awarded based on the school district's gross bonding capacity per enrollment, the school district's unduplicated pupil percentage as determined for purposes of the Local Control Funding Formula, whether the school district has an enrollment of 200 pupils or fewer, and whether the project includes the use of a project labor agreement. Based on the total number of points for a project, the required local matching share will be adjusted as follows, with no change to the total approved project cost. The range of total possible points is between 3 points and 16 points.

Points are assigned as follows:

Gross Bonding Capacity\* per Total School District Enrollment

order bending dapasity per	otal collect blothlet blinding
\$0 - \$9,999	4 points
\$10,000 - \$19,999	3 points
\$20,000 - \$54,999	2 points
\$55,000+	1 point

\* Proposition 2 defines "gross bonding capacity" as "a school district's capacity to issue debt," which "is calculated by multiplying the applicable school district's total assessed value [as defined] by the school district's specified tax cap pursuant to [Education Code] Sections 15102, 15106, 15268, and 15270." For unified school districts, the gross bonding capacity is equal to 2.5 percent of the assessed valuation. For non-unified school districts, the gross bonding capacity is 1.25 percent of the assessed valuation.

**Unduplicated Pupil Percentage** 

75.00% - 100.00%	8 points
50.00% - 74.99%	6 points
25.00% - 49.99%	4 points
<= 24.99%	2 points

School District Enrollment <= 200 pupils = 2 points

**Project includes the use of a Project Labor Agreement = 2 points** 

<sup>&</sup>lt;sup>2</sup> School districts eligible for financial hardship assistance may qualify for additional state funding beyond the Proposition 2 points-based determination and sliding scale amounts and may receive up to 100 percent state funding.

Based on the number of points for a project, Proposition 2 specifies that the required SFP state and local matching shares will be adjusted as follows:

#### **New Construction**

Total Points	State Share	Local Share	
>10 points	55%	45%	
9 or 10 points	53%	47%	
8 points	52%	48%	
6 or 7 points	51%	49%	
<6 points*	50%*	50%*	

#### Modernization

Total Points	State Share	Local Share	
>10 points	65%	35%	
9 or 10 points	63%	37%	
8 points	62%	38%	
6 or 7 points	61%	39%	
<6 points*	60%*	40%*	

<sup>\*</sup> School district projects with a total of fewer than 6 points receive the same state and local matching share percentages as SFP projects prior to Proposition 2.

OPSC will calculate the school district's required matching share based on the following:

- A letter from the County Auditor-Controller submitted by the school district that
  certifies the school district's current year assessed valuation. OPSC will contact
  the school district 90 days prior to application processing to request that they
  provide this letter. School districts that do not provide the information within the
  requested timelines will not be provided the associated points.
- A copy of the Project Labor Agreement, if applicable, submitted by the school district. OPSC will contact the school district 90 days prior to application processing to request that they provide a copy of the Project Labor Agreement, if applicable. School districts that do not provide the information within the requested timelines will not be provided the associated points.
- The most recent enrollment data for the school district at the time the application is processed for both New Construction and Modernization projects, which OPSC will obtain from CDE.
- The school district's most recent unduplicated pupil percentage at the time the application is processed, which OPSC will obtain from CDE.

Upon availability, OPSC will provide hyperlinks to the CDE data sources that will be used by OPSC to obtain school districts' most recent enrollment data and unduplicated pupil percentages, to facilitate school districts' ability to estimate their required matching share under the Proposition 2 sliding scale.

#### Topic #5 - Financial Hardship

Under the current SFP regulations, a county office of education automatically qualifies for financial hardship status. School districts may qualify for financial hardship status if they are levying developer fees at the maximum rate justified under law, AND they meet one of four qualifying criteria:

- 1. The school district's current outstanding bonded indebtedness is at least 60 percent of the total bonding capacity of the school district, or
- The school district has had a successful registered voter bond election for at least the maximum allowed under Proposition 39 within the previous two years, or
- 3. The school district has a total bonding capacity of \$5 million or less, or
- 4. The school district has provided "other evidence" of reasonable effort to fund its matching share to the satisfaction of the Board.

Proposition 2 increases the maximum total bonding capacity allowable for a school district to qualify for financial hardship funding from \$5 million to \$15 million, and provides an annual inflation adjustment to this amount beginning in the 2026-27 fiscal year.

No policy decisions are necessary for the Board related to this provision of Proposition 2. OPSC staff will apply the new threshold immediately to all applications requesting financial hardship assistance that are received on or after October 31, 2024. School districts that submitted an application on or before October 30, 2024 who wish to be considered for financial hardship assistance under the new Proposition 2 criteria must withdraw their existing application/s and resubmit.

Topic #6 – Modernization Supplemental Grants for Minimum Essential Facilities, Transitional Kindergarten Classrooms, and Career Technical Education

Proposition 2 provides the new ability for school districts to receive a supplemental grant under the Modernization program to expand an existing gymnasium, multipurpose room, library, or school kitchen if the facility is 60 percent or less than the recommended size to serve the enrollment of the school. School districts may also use this supplemental grant to construct a new gymnasium, multipurpose room, library, or school kitchen if the site lacks one of more of the specified facilities. However, Proposition 2 specifies that a school site may only receive a supplemental grant for one such project.

Proposition 2 also allows a school district to receive a supplemental grant under the Modernization program to adequately house transitional kindergarten pupils by either retrofitting an existing school facility or constructing new transitional kindergarten classrooms if the site is lacking sufficient facilities for this purpose. The transitional kindergarten supplemental grant cannot be used to purchase portable classrooms.

Finally, Proposition 2 establishes a supplemental grant of up to five percent of the Modernization base grant for Modernization projects on existing middle and high school campuses that include plan design and other project components promoting Career Technical Education (CTE). The grants are available for the modernization of facilities or reconfiguration of structures that will support CTE programs and enhance the educational opportunities for middle and high school pupils to pursue technical careers. The grant funding may also be used to purchase equipment with an average useful life expectancy of at least 10 years.

As the first applications to receive these supplemental grants are not expected to be processed by OPSC for two or three years if application processing rates remain at recent levels, OPSC will conduct stakeholder meetings to inform the determination of how funding of the supplemental grants will be calculated. However, to inform school districts of actions that will need to be taken now for consideration of these new supplemental grants so that Modernization applications incorporating these provisions can be submitted, OPSC staff recommends that the Board adopt the following policies until permanent regulations are in place:

- The CDE- and Division of the State Architect (DSA)-approved plans submitted with any Application for Funding (Form SAB 50-04) on or after October 31, 2024 must include the work eligible for any of the new supplemental grants requested.
- Scope change requests will not be approved by the Board to add the facilities, additional square footage, and the supplemental grant/s at a later date. School districts desiring to expand or add the identified facilities and/or Career Technical Education components to an existing Modernization application must withdraw their current application and resubmit a new application.
- School districts that have included the new or expanded facilities in their CDE/DSA approved plans will be allowed to amend the Form SAB 50-04 at the time of processing to request the supplemental grants. The school district must still be able to certify that it meets the 60-percent construction commensurate requirement at that time. OPSC staff anticipates Board approval and OAL approval of a revised Form SAB 50-04 well in advance of processing the funding applications.
- School districts requesting the supplemental grant for Career Technical Education must check Box #20 on the Form SAB 50-04 to indicate that CTE funds will be requested for work in the plans and specifications for the project.

Topic #7 - Energy Efficiency Supplemental Grants for New Construction and Modernization Projects

Proposition 2 establishes a supplemental grant of up to five percent of the base grant for New Construction and Modernization projects that include buildings with specified energy efficiency and renewable energy measures that exceed the nonresidential building energy efficiency standards specified in Title 24. Proposition

2 requires that the school district must certify that the cost for the project exceeds the amount of funding otherwise available to the applicant under the SFP.

As the first applications to receive these supplemental grants are not expected to be processed by OPSC for two or three years if application processing rates remain at recent levels, OPSC will conduct stakeholder meetings to inform determination of how funding of the supplemental grants will be calculated. However, to inform school districts of actions that will need to be taken now for consideration of these new supplemental grants so that funding applications incorporating these provisions can be submitted, OPSC staff recommends that the Board adopt the following policies until permanent regulations are in place:

- Any work must be included in the DSA-approved plans submitted with the initial Form SAB 50-04 on or after October 31, 2024.
- Scope change requests will not be approved by the Board to add additional
  work at a later date. School districts desiring to add additional work as part of
  their application must withdraw their current application and resubmit a new
  application.
- Staff recommends that supporting documentation be provided at the time of processing and will contact school districts 90 days prior to application processing to request the information.

Topic #8 – Funding for the Replacement of 75-Year Old Buildings
Proposition 2 provides Modernization program funding for the replacement of
75-year old buildings based on the "per pupil" grants provided for New Construction
projects if the school district provides a cost-benefit analysis indicating the total cost
to modernize the building is at least 50 percent of the current replacement cost.

OPSC staff recommends that the Board adopt the following policies until permanent regulations are in place:

- Work to demolish and replace a 75-year old building must be included in the DSA-approved plans submitted with the initial Form SAB 50-04.
- Scope change requests will not be approved by the Board to change from renovation work to replacement work at a later date. School districts desiring to add the replacement of a 75-year old building as part of their Modernization application must withdraw their current application and resubmit a new application.

During the stakeholder meeting process, OPSC will present proposals for the methodology for calculating the SFP grants for classrooms vs. other buildings on campus, impacts on modernization eligibility for replaced buildings, and parameters for the cost-benefit analysis that must be provided by the school district.

Topic #9 - Interim Housing for a Governor-Declared State of Emergency
Proposition 2 authorizes the Board to provide assistance under the SFP to procure
interim housing, including, but not limited to, the leasing or acquisition of portable
classrooms, and any work associated with placing them on a site, to school districts
impacted by a natural disaster for which the Governor has declared a state of
emergency. These funds will supplement funding from insurance or any other local,
state, or federal government disaster assistance.

Proposition 2 also provides the Board the authority to provide any other assistance to a school district determined to be impacted by a natural disaster for which the Governor has declared a state of emergency.

Staff recommends that the Board review these requests on a case-by-case basis and require school districts to submit the *School District Appeal Request* (Form SAB 189) until staff has had the opportunity to seek stakeholder feedback and develop proposed regulations for implementation of this statute.

Topic #10 - Items Not Included in This Item to be Addressed Later
The following are additional topics established by Proposition 2. Staff will seek
stakeholder feedback on these topics prior to presenting recommendations to the
Board.

- Testing and Remediation of Lead Levels in Water at Schoolsites
- Small School District Preliminary Apportionments
- State Augmentation of Federal Supporting America's School Infrastructure Grant Program for Priority School Districts

#### Conclusion

As previously noted, this item is presented to seek Board guidance on the most critical components for initial implementation of Proposition 2 and it is not all-inclusive of all aspects of Proposition 2.

Staff sees a need for early guidance from the Board to inform school districts who are currently planning to submit applications for funding. Staff has also determined the need for the Board to set some program parameters early so that Facility Hardship Program and Seismic Mitigation Program applications that will receive expedited processing are processed under Proposition 2 without delay.

Additionally, staff will solicit initial stakeholder feedback from all school districts and interested parties on the topics within this item, and also those not yet discussed, for staff's consideration as we develop proposed regulations for the Board's future consideration. As previously noted, a tentative timeline for stakeholder meetings is available on Attachment C.

### **RECOMMENDATIONS**

- 1. Adopt the Board policies in this item and as summarized on Attachment B for SFP applications received on or after October 31, 2024, until the effective date of regulations implementing the Board policies.
- 2. Request staff bring back proposed regulatory amendments for Board approval and submittal to OAL.

This Item was approved by the State Allocation Board on December 3, 2024.

# ATTACHMENT A1

# **AUTHORITY**

# Education Code Section 17070.35 – Board's duties

- (a) In addition to all other powers and duties as are granted to the board by this chapter, other statutes, or the California Constitution, the board shall do all of the following:
- (1) Adopt rules and regulations, pursuant to the rulemaking provisions of the Administrative Procedure Act, Chapter 3.5 (commencing with Section 11340) of Part 1 of Division 3 of Title 2 of the Government Code, for the administration of this chapter. However, the board shall have no authority to set the level of the fees of any architect, structural engineer, or other design professional on any project. The initial regulations adopted pursuant to this chapter shall be adopted as emergency regulations, and the circumstances related to the initial adoption are hereby deemed to constitute an emergency for this purpose. The initial regulations adopted pursuant to this chapter shall be adopted by November 4, 1998. If the initial regulations are not adopted by that date, the board shall report to the Legislature by that date, explaining the reasons for the delay.
- (2) Establish and publish any procedures and policies in connection with the administration of this chapter as it deems necessary.
- (3) Determine the eligibility of school districts to receive apportionments under this chapter.
- (4) Apportion funds to eligible school districts under this chapter.
- (b) The board shall review and amend its regulations as necessary to adjust its administration of this chapter to conform with the act that amended this section to add this subdivision. Regulations adopted pursuant to this subdivision shall be adopted by November 5, 2002, and shall be adopted as emergency regulations in accordance with the rulemaking provisions of the Administrative Procedure Act (Chapter 3.5 (commencing with Section 11340) of Part 1 of Division 3 of Title 2 of the Government Code). The adoption of any emergency regulation pursuant to this subdivision filed with the Office of Administrative Law shall be deemed to be an emergency and necessary for the immediate preservation of the public peace, health and safety, or general welfare. Notwithstanding subdivision (e) of Section 11346.1 of the Government Code, any emergency regulation adopted pursuant to this section shall remain in effect for no more than 365 days unless the board has complied with Sections 11346.2 to 11348, inclusive, of the Government Code.

# ATTACHMENT A2

### AUTHORITY

# Assembly Bill No. 247 CHAPTER 81

An act to amend Sections 17070.15, 17070.43, 17070.51, 17071.10, 17071.75, 17072.30, 17072.35, 17073.15, 17074.16, 17074.25, 17075.15, 17077.35, 17078.52, and 17078.58 of, to add Sections 17070.42, 17070.54, 17070.59, 17070.87, 17073.16, 17074.265, 17075.20, and 17078.74 to, to add Article 10.7 (commencing with Section 17077.60), Article 11.5 (commencing with Section 17078.35), and Article 11.7 (commencing with Section 17078.45) to Chapter 12.5 of Part 10 of Division 1 of Title 1 of, to add Part 72 (commencing with Section 101400) to Division 14 of Title 3 of, and to repeal and add Section 17075.10 of, the Education Code, relating to education finance, by providing the funds necessary therefor through an election for the issuance and sale of bonds of the State of California and for the handling and disposition of these funds, and declaring the urgency thereof, to take effect immediately.

[Approved by Governor July 03, 2024. Filed with Secretary of State July 03, 2024.]

# LEGISLATIVE COUNSEL'S DIGEST

AB 247, Muratsuchi. Education finance: school facilities: Kindergarten Through Grade 12 Schools and Local Community College Public Education Facilities Modernization, Repair, and Safety Bond Act of 2024.

(1) The California Constitution prohibits the Legislature from creating a debt or liability that singly or in the aggregate with any previous debts or liabilities exceeds the sum of \$300,000, except by an act that (1) authorizes the debt for a single object or work specified in the act, (2) has been passed by a  $^2/_3$  vote of all the Members elected to each house of the Legislature, (3) has been submitted to the people at a statewide general or primary election, and (4) has received a majority of all the votes cast for and against it at that election.

This bill would set forth the Kindergarten Through Grade 12 Schools and Local Community College Public Education Facilities Modernization, Repair, and Safety Bond Act of 2024 as a state general obligation bond act that would provide \$10,000,000,000 to construct and modernize education facilities, including \$8,500,000,000 for elementary and secondary educational facilities and \$1,500,000,000 for community college facilities, as specified. This bond act would become operative only if approved by the voters.

(2) The Leroy F. Greene School Facilities Act of 1998 provides for the adoption of rules, regulations, and procedures, under the administration of the Director of General

Services, for the allocation of state funds by the State Allocation Board for the construction and modernization of public school facilities.

This bill would require a school district to submit to the Department of General Services a 5-year school facilities master plan as a condition of participating in the school facilities program under the act. The bill would amend the methodology for calculating the local contribution a school district is required to make in order to be eligible to receive state funding under the act, as specified. The bill would require a school district that seeks new construction or modernization funding under the act after November 5, 2024, to submit an updated report of the school district's existing school building capacity to the State Allocation Board.

The bill would authorize the allocation of state funds under the act for the replacement of school buildings that are at least 75 years old, for specified assistance to school districts with a school facility located on a military installation, as specified, and small school districts, as defined, and for the testing and remediation of lead levels in water fountains and faucets used for drinking or preparing food on schoolsites, as provided. The bill would authorize new construction and modernization grants to be used for seismic mitigation purposes, certain health and safety projects, and, among other things, to establish schoolsite-based infrastructure to provide broadband internet access. The bill would also authorize modernization grants to be used for the control, management, or abatement of lead.

The bill would increase the maximum level of total bonding capacity, as defined, that a school district could have and still be eligible for financial hardship assistance under the act from \$5,000,000 to \$15,000,000. The bill, commencing with the 2026–27 fiscal year, would increase that \$15,000,000 maximum by a specified inflation adjustment each fiscal year. The bill would authorize the State Allocation Board to provide assistance for purposes of procuring interim housing to school districts and county offices of education impacted by a natural disaster for which the Governor has declared a state of emergency. The bill would also make conforming changes.

The bill would make these provisions effective upon the adoption by the voters of the Kindergarten Through Grade 12 Schools and Local Community College Public Education Facilities Modernization, Repair, and Safety Bond Act of 2024.

(3) This bill would declare that it is to take effect immediately as an urgency statute.

### Bill Text

The people of the State of California do enact as follows:

### **SECTION 1.**

Section 17070.15 of the Education Code is amended to read:

### 17070.15.

For purposes of this chapter, the following terms have the following meanings, unless a different meaning appears from the context:

- (a) "Apportionment" means an allocation of funds for the purpose of eligible new construction, modernization, or hardship approved by the board for an applicant school district.
- (b) "Assessed value" means the dollar value assigned to a property for purposes of measuring applicable taxes. An assessed valuation is used to determine the value of a residence for tax purposes and takes comparable sales of residential buildings and inspections into consideration.
- (c) "Attendance area" means the geographical area serving an existing high school and those junior high schools and elementary schools included therein.
- (d) "Authority" means the California School Finance Authority.
- (e) "Board" means the State Allocation Board as established by Section 15490 of the Government Code.
- (f) "Committee" means the State School Building Finance Committee established pursuant to Section 15909.
- (g) "County fund" means a county school facilities fund established pursuant to Section 17070.43.
- (h) "Department" means the Department of General Services.
- (i) "Fund" means the applicable 1998 State School Facilities Fund, the 2002 State School Facilities Fund, the 2004 State School Facilities Fund, established pursuant to Section 17070.40, the 2016 State School Facilities Fund established pursuant to Section 17070.41, or the 2024 State School Facilities Fund established pursuant to Section 17070.42.
- (j) "Good repair" has the same meaning as specified in subdivision (d) of Section 17002.
- (k) "Gross bonding capacity" means a school district's capacity to issue debt. Gross bonding capacity is calculated by multiplying the applicable school district's total assessed value by the school district's specified tax cap pursuant to Sections 15102, 15106, 15268, and 15270.
- (I) "Modernization" means any modification or replacement of a permanent structure that is at least 25 years old, or in the case of a portable classroom, that is at least 20 years old, that will enhance the ability of the structure to achieve educational purposes.
- (m) "Portable classroom" means a classroom building of one or more stories that is designed and constructed to be relocatable and transportable over public streets, and with respect to a single story portable classroom, is designed and constructed for relocation without the separation of the roof or floor from the building and when measured at the most exterior walls, has a floor area not in excess of 2,000 square feet.
- (n) "Property" includes all property, real, personal or mixed, tangible or intangible, or any interest therein necessary or desirable for carrying out the purposes of this chapter.

- (o) "Small school district" means a school district with an enrollment of fewer than 2,501 pupils.
- (p) "School building capacity" means the capacity of a school building to house pupils.
- (q) "School district" means a school district or a county office of education. For purposes of determining eligibility under this chapter, "school district" may also mean a high school attendance area.

### SEC. 2.

Section 17070.42 is added to the Education Code, to read:

### 17070.42.

- (a) A fund is hereby established in the State Treasury, to be known as the 2024 State School Facilities Fund. All money in the fund, including any money deposited in the fund from any source whatsoever, and notwithstanding Section 13340 of the Government Code, is hereby continuously appropriated without regard to fiscal years for expenditure pursuant to this chapter.
- (b) The board may make apportionments in amounts not exceeding those funds on deposit in the 2024 State School Facilities Fund, and any amount of bonds authorized by the committee, excluding any amount of refunding bonds authorized by the committee in accordance with Section 101430, but not yet sold by the Treasurer.
- (c) The board may make disbursements pursuant to any apportionment made from any funds in the 2024 State School Facilities Fund, irrespective of whether there exists at the time of the disbursement an amount in the 2024 State School Facilities Fund sufficient to permit payment in full of all apportionments previously made. No disbursement shall be made from any funds required by law to be transferred to the General Fund.

#### SEC. 3.

Section 17070.43 of the Education Code is amended to read: **17070.43**.

- (a) A county school facilities fund is hereby established in the county treasury within each county for each school district in the county.
- (b) The board may from time to time authorize the Controller to transfer any funds that the board may deem necessary from the 1998 State School Facilities Fund, the 2002 State School Facilities Fund, the 2004 State School Facilities Fund, the 2006 State School Facilities Fund, or the 2024 State School Facilities Fund, as the case may be, to the corresponding county fund in the county treasury. Interest on all funds deposited in the county fund shall be retained in that fund.
- (c) Funds may be expended from the county fund by the recipient school district for qualifying school facilities expenditures set forth in Sections 17072.35 and 17074.25.

### SEC. 4.

Section 17070.51 of the Education Code is amended to read: **17070.51**.

(a) If any certified eligibility or funding application related information is found to have been falsely certified by school districts, architects, or design professionals, hereinafter

referred to as a material inaccuracy, the Office of Public School Construction shall notify the board.

- (b) The board shall impose the following penalties if an apportionment and fund release has been made based upon information in the project application or related materials that constitutes a material inaccuracy.
- (1) Pursuant to a repayment schedule that is approved by the board of no more than five years, the school district shall repay to the board, for deposit into the 1998 State School Facilities Fund, the 2002 State School Facilities Fund, the 2004 State School Facilities Fund, as the case may be, an amount proportionate to the additional funding received as a result of the material inaccuracy including interest at the rate paid on moneys in the Pooled Money Investment Account or at the highest rate of interest for the most recent issue of state general obligation bonds as established pursuant to Chapter 4 (commencing with Section 16720) of Part 3 of Division 4 of Title 2 of the Government Code, whichever is greater.
- (2) The board shall prohibit the school district from self-certifying certain project information for any subsequent applications for project funding for a period of up to five years following the date of the finding of a material inaccuracy or until the district's repayment of the entire amount owed under paragraph (1). Although a school district that is subject to this paragraph may not self-certify, the school district shall not be prohibited from applying for state funding under this chapter. The board shall establish an alternative method for state or independent certification of compliance that shall be applicable in these cases. The process shall include, but shall not be limited to, procedures for payment by the school district of any increased costs associated with the alternative certification process.
- (c) For school districts found to have provided material inaccuracies when a funding apportionment has occurred, but no fund release has been made, the board shall direct its staff to reduce the apportionment as necessary to reflect the actual nature of the project and to disregard the inaccurate information or material, and paragraph (2) of subdivision (b) shall apply.
- (d) For those school districts found to have provided material inaccuracies when no funding apportionment or fund release has been made, the inaccurate information or materials shall not be considered, and paragraph (2) of subdivision (b) applies. The project may continue if the application, minus the inaccurate materials, is still complete.

# SEC. 5.

Section 17070.54 is added to the Education Code, to read: **17070.54.** 

- (a) As a condition of participating in the school facilities program, a school district shall submit to the department a five-year school facilities master plan, or updated five-year school facilities master plan, approved by the governing board of the school district.
- (b) The school facilities master plan submitted pursuant to subdivision (a) shall include information on the school district's eligibility for state bond funding pursuant to this chapter.
- (c) The school facilities master plan shall include, but is not limited to, all of the following information:

- (1) An inventory of existing facilities, sites, and property pursuant to subdivision (d).
- (2) Existing classroom capacity, as determined pursuant to Sections 17071.10 and 17071.25.
- (3) Projected enrollment growth for the applicable school district over the next five years, accounting for growth pursuant to Sections 17071.75 and 17071.76.
- (4) A capital planning budget outlining the applicable school district's projects.
- (5) The financing and other funding sources that would be used to support the acquisition of the applicable schoolsite, new construction project, modernization project, and lead testing and remediation projects.
- (6) Verification of the applicable school district's current assessed value from the appropriate local government entity that collects and maintains this information.
- (7) The school district's deferred maintenance plan certified pursuant to Section 17070.75.
- (8) A narrative describing how the school facilities master plan is consistent with the goals, actions, and services identified in the school district's local control and accountability plan for the first state priority, as described in paragraph (1) of subdivision (d) of Section 52060, as it relates to school facilities.
- (d) The department, in consultation with the State Department of Education, shall develop guidelines that school districts may use to guide the development of the school facilities master plan required as a condition of participating in the school facilities program. The department, in consultation with the State Department of Education, shall develop guidelines or standards that school districts shall use to develop and submit the inventory required pursuant to paragraph (1) of subdivision (c) for every school in the school district, including, but not limited to, all of the following:
- (1) The year each building at the school that is currently used for instructional purposes was constructed.
- (2) The square footage of each building that is currently used for instructional purposes.
- (3) The year, if any, each building that is currently used for instructional purposes was last modernized.
- (4) The pupil capacity of the school.
- (5) The age and number of portable buildings at the school.
- (6) Whether the school has any of the following:
- (A) A cafeteria or multipurpose room.
- (B) A library.
- (C) A gymnasium.
- (e) The Controller shall include the instructions necessary to verify that all of the required components of this section are reflected in a participating school district's school facilities master plan in the audit guide required by Section 14502.1, as part of the audit procedures required pursuant to Section 41024.
- (f) The school district shall update its school facilities master plan to reflect any changes in enrollment, capacity, or other areas, as appropriate for purposes of participating in the school facilities program.

# SEC. 6.

Section 17070.59 is added to the Education Code, to read:

# 17070.59.

For purposes of determining the points used to compute the required matching funds from local sources applied pursuant to Sections 17072.30 and 17074.16, the department shall compute the sum of the following point computations applicable to each school district:

- (a) For each school district, the department shall divide the district's gross bonding capacity by the district's total enrollment, as determined for purposes of this chapter.
- (1) A school district determined to have a gross bonding capacity per enrollment of zero dollars (\$0) to nine thousand nine hundred ninety-nine dollars (\$9,999), inclusive, shall receive four points.
- (2) A school district determined to have a gross bonding capacity per enrollment of ten thousand dollars (\$10,000) to nineteen thousand nine hundred ninety-nine dollars (\$19,999), inclusive, shall receive three points.
- (3) A school district determined to have a gross bonding capacity per enrollment of twenty thousand dollars (\$20,000) to fifty-four thousand nine hundred ninety-nine dollars (\$54,999), inclusive, shall receive two points.
- (4) A school district determined to have a gross bonding capacity per enrollment of fifty-five thousand dollars (\$55,000) or more shall receive one point.
- (b) (1) For each school district, the department shall identify each district's unduplicated pupil percentage as determined for purposes of the local control funding formula pursuant to Section 42238.02.
- (2) (A) A school district determined to have an unduplicated pupil percentage of between 75 percent and 100 percent shall receive eight points.
- (B) A school district determined to have an unduplicated pupil percentage of between 50 percent and 74.99 percent shall receive six points.
- (C) A school district determined to have an unduplicated pupil percentage of between 25 percent and 49.99 percent shall receive four points.
- (D) A school district determined to have an unduplicated pupil percentage that is 24.99 percent or less shall receive two points.
- (c) A school district that has a pupil enrollment of 200 pupils or fewer shall receive two points.
- (d) (1) A school district project that includes the use of a project labor agreement shall receive two points.
- (2) For purposes of this subdivision, "project labor agreement" has the same meaning as defined in paragraph (1) of subdivision (b) of Section 2500 of the Public Contract Code.
- (e) The department shall draft regulations for consideration by the board to further clarify the requirements of this section.

# SEC. 7.

Section 17070.87 is added to the Education Code, to read:

### 17070.87.

New construction and modernization applications submitted before October 31, 2024, shall be processed and apportioned in accordance with this chapter, as it read on January 1, 2024.

# SEC. 8.

Section 17071.10 of the Education Code is amended to read:

## 17071.10.

- (a) The calculation determined by this article shall be made on a one-time basis, and will be used as the baseline for eligibility determinations pursuant to this chapter.
- (b) (1) Each school district that elects to participate in the new construction program pursuant to this chapter shall submit to the board a one-time report of existing school building capacity.
- (2) The information reflected in the report described in paragraph (1) shall be included in a school facilities master plan submitted pursuant to Section 17070.54.
- (c) Notwithstanding subdivisions (a) and (b), a school district newly formed, reorganized, or affected by reorganization, pursuant to an election that occurred on or after November 4, 1998, shall calculate or recalculate its existing school building capacity pursuant to regulations adopted by the board.
- (d) Notwithstanding subdivisions (a), (b), and (c), a school district that elects to participate in the new construction program or modernization program pursuant to this chapter after November 5, 2024, shall submit an updated report of the school district's existing school building capacity to the board.

### SEC. 9.

Section 17071.75 of the Education Code is amended to read:

### 17071.75.

After a one-time initial report of existing school building capacity has been completed, the ongoing eligibility of a school district for new construction funding shall be determined by making all of the following calculations:

- (a) A school district that applies to receive funding for new construction shall use the following methods to determine projected enrollment:
- (1) A school district that has two or more schoolsites each with a pupil population density that is greater than 115 pupils per acre in kindergarten and grades 1 to 6, inclusive, or a schoolsite pupil population density that is greater than 90 pupils per acre in grades 7 to 12, inclusive, as determined by the Superintendent using enrollment data from the California Basic Educational Data System for the 2004–05 school year, may submit an application for funding for projects that will relieve overcrowded conditions. That school district may also submit an alternative enrollment projection for the fifth year beyond the fiscal year in which the application is made using a methodology other than the cohort survival enrollment projection method, as defined by the board pursuant to paragraph (2), to be reviewed by the Demographic Research Unit of the Department of Finance, in consultation with the department and the Office of Public School Construction. If the Office of Public School Construction and the Demographic

Research Unit of the Department of Finance jointly determine that the alternative enrollment projection provides a reasonable estimate of expected enrollment demand, a recommendation shall be forwarded to the board to approve or disapprove the application, in accordance with all of the following:

- (A) Total funding for new construction projects using this method shall be limited to five hundred million dollars (\$500,000,000), from the Kindergarten-University Public Education Facilities Bond Act of 2004.
- (B) The eligibility amount for proposed projects that relieve overcrowding is the difference between the alternative enrollment projection method for the year the application is submitted and the cohort survival enrollment projection method, as defined by the board pursuant to paragraph (2), for the same year, adjusted by the existing pupil capacity in excess of the projected enrollment according to the cohort survival enrollment projection method.
- (C) The Office of Public School Construction shall determine whether each proposed project will relieve overcrowding, including, but not limited to, the elimination of the use of Concept 6 calendars, four track year-round calendars, or busing in excess of 40 minutes, and recommend approval to the board. The number of unhoused pupil grants requested in the application for funding from the eligibility determined pursuant to this paragraph shall be limited to the number of seats necessary to relieve overcrowding, including, but not limited to, the elimination of the use of Concept 6 calendars, four track year-round calendars, or busing in excess of 40 minutes, less the number of unhoused pupil grants attributed to that school as a source school in an approved application pursuant to Section 17078.24.
- (D) A school district shall use the same alternative enrollment projection methodology for all applications submitted pursuant to this paragraph and shall calculate those projections in accordance with the same districtwide or high school attendance area used for the enrollment projection made pursuant to paragraph (2).
- (2) A school district shall calculate enrollment projections for the fifth year beyond the fiscal year in which the application is made. Projected enrollment shall be determined by using the cohort survival enrollment projection system, as defined and approved by the board. The board may supplement the cohort survival enrollment projection with any of the following:
- (A) The number of unhoused pupils that are anticipated as a result of dwelling units proposed pursuant to approved and valid tentative subdivision maps.
- (B) Modified weighting mechanisms, if the board determines that they best represent the enrollment trends of the district. Mechanisms pursuant to this subparagraph shall be developed and applied in consultation with the Demographic Research Unit of the Department of Finance.
- (C) An adjustment to reflect the effects on kindergarten and first grade enrollment of changes in birth rates within the school district or high school attendance area boundaries.
- (3) (A) A school district may submit an enrollment projection for either a 5th year or a 10th year beyond the fiscal year in which the application is made. A school district that bases its enrollment projection calculation on a high school attendance area may use pupil residence in that attendance area to calculate enrollment. A school district that uses pupil residence shall do so for all high school attendance areas within the district.

A pupil shall not be included in a high school attendance area enrollment projection based on pupil residence unless that pupil was included in the California Basic Educational Data System (CBEDS) report of the district for the same enrollment year. The board may require a district to provide a reconciliation of the districtwide CBEDS and residency data. The board also may adopt regulations to specify the format and certification requirements for a school district that submits residency data.

- (b) (1) Add the number of pupils that may be adequately housed in the existing school building capacity of the applicant school district as determined pursuant to Article 2 (commencing with Section 17071.10) to the number of pupils for whom facilities were provided from any state or local funding source after the existing school building capacity was determined pursuant to Article 2 (commencing with Section 17071.10). For this purpose, the total number of pupils for whom facilities were provided shall be determined using the pupil loading formula set forth in Section 17071.25.
- (2) Subtract from the number of pupils calculated in paragraph (1) the number of pupils that were housed in facilities to which the school district or county office of education relinquished title as the result of a transfer of a special education program between a school district and a county office of education or special education local plan area, if applicable. For this purpose, the total number of pupils that were housed in the facilities to which title was relinquished shall be determined using the pupil loading formula adopted by the board pursuant to subparagraph (B) of paragraph (2) of subdivision (a) of Section 17071.25. For purposes of this paragraph, title also includes any lease interest with a duration of greater than five years.
- (c) Subtract the number of pupils pursuant to subdivision (b) from the number of pupils determined pursuant to paragraph (2) of subdivision (a).
- (d) The calculations required to establish eligibility under this article shall result in a distinction between the number of existing unhoused pupils and the number of projected unhoused pupils.
- (e) Apply the increase or decrease resulting from the difference between the most recent report made pursuant to former Section 42268, as that section read on June 30, 2013, and the report used in determining the baseline capacity of the school district pursuant to subdivision (a) of Section 17071.25.
- (f) For purposes of calculating projected enrollment pursuant to subdivision (a), the board may adopt regulations to ensure that the enrollment calculation of individuals with exceptional needs receiving special education services is adjusted in the enrollment reporting period in which the transfer occurs and three previous school years as a result of a transfer of a special education program between a school district and a county office of education or a special education local plan area. However, the projected enrollment calculation of a county office of education shall only be adjusted if a transfer of title for the special education program facilities has occurred. The regulations, if adopted, shall ensure that if a transfer of title to special education program facilities constructed with state funds occurs within 10 years after initial occupancy of the facility, the receiving school district or school districts shall remit to the state a proportionate share of any financial hardship assistance provided for the project pursuant to Section 17075.10, if applicable.

(g) For a school district with an enrollment of 2,500 or fewer, an adjustment in enrollment projections shall not result in a loss of ongoing eligibility to that school district for a period of five years from the date of the approval of eligibility by the board.

### SEC. 10.

Section 17072.30 of the Education Code is amended to read: **17072.30**.

- (a) Subject to the availability of funds, the board shall apportion funds to an eligible school district only upon the approval of the project by the Department of General Services pursuant to the Field Act, as defined in Section 17281, and certification by the school district that the required matching funds from local sources have been expended by the district for the project, or have been deposited in the county fund, or will be expended by the district by the time the project is completed, in an amount at least equal to the proposed apportionment pursuant to this chapter, before release of the state funds.
- (b) The board shall adjust a school district's required local contribution pursuant to this section and the school district's associated state contribution required pursuant to Article 4 (commencing with Section 17072.10), as follows:
- (1) For a school district determined to have a score of more than 10 points pursuant to Section 17070.59, the school district's required local matching funds pursuant to subdivision (a) shall be 45 percent and the associated state contribution pursuant to Article 4 (commencing with Section 17072.10) shall be 55 percent.
- (2) For a school district determined to have a score of 9 or 10 points pursuant to Section 17070.59, the school district's required local matching funds pursuant to subdivision (a) shall be 47 percent and the associated state contribution pursuant to Article 4 (commencing with Section 17072.10) shall be 53 percent.
- (3) For a school district determined to have a score of eight points pursuant to Section 17070.59, the school district's required local matching funds pursuant to subdivision (a) shall be 48 percent and the associated state contribution pursuant to Article 4 (commencing with Section 17072.10) shall be 52 percent.
- (4) For a school district determined to have a score of six or seven points pursuant to Section 17070.59, the school district's required local matching funds pursuant to subdivision (a) shall be 49 percent and the associated state contribution pursuant to Article 4 (commencing with Section 17072.10) shall be 51 percent.
- (5) For a school district determined to have a score of less than six points pursuant to Section 17070.59, the required local matching funds pursuant to subdivision (a) shall be 50 percent and the associated state contribution pursuant to Article 4 (commencing with Section 17072.10) shall be 50 percent.

### SEC. 11.

Section 17072.35 of the Education Code is amended to read:

### 17072.35.

(a) A grant for new construction may be used for any and all costs necessary to adequately house new pupils in any approved project, and those costs may only include the cost of design, engineering, testing, inspection, plan checking, construction management, site acquisition and development, evaluation and response action costs

relating to hazardous substances at a new or existing schoolsite, demolition, construction, acquisition and installation of portable classrooms, landscaping, necessary utility costs, utility connections and other fees, equipment including telecommunication equipment to increase school security, furnishings, and the upgrading of electrical systems or the wiring or cabling of classrooms in order to accommodate educational technology, including schoolsite-based infrastructure necessary to provide access to broadband internet within the schoolsite. A grant for new construction may also be used to acquire an existing government or privately owned building, or a privately financed school building, and for the necessary costs of converting the government or privately owned building for public school use. A grant for new construction may also be used for the costs of designs and materials that promote the efficient use of energy and water, the maximum use of natural lighting and indoor air quality, the use of recycled materials and materials that emit a minimum of toxic substances, the use of acoustics conducive to teaching and learning, and other characteristics of high performance schools. A grant for new construction may be used for the costs of design, materials, and construction to advance state energy goals pursuant to state law, support outdoor learning environments, or to directly shade and protect pupils from higher average temperatures, which may include incorporating nature and natural materials. A grant for new construction may be used for seismic mitigation purposes and for related design, study, and testing costs.

- (b) This section does not preclude a school district from using a grant for new construction to support the construction of a school kitchen, a transitional kindergarten classroom, a facility to support a local educational agency-administered preschool program, including, but not limited to, a California state preschool program set forth in Article 2 (commencing with Section 8207) of Chapter 2 of Part 6, that is operated by a school district and located on a schoolsite operated by the district, or a facility to support school nurses and counselors to increase access to health care and mental health services.
- (c) In developing guidelines and regulations for consideration by the board, the State Department of Education shall provide a school district with maximum flexibility in the design and new construction of school facilities.

#### SEC. 12.

Section 17073.15 of the Education Code is amended to read: **17073.15.** 

- (a) A school district is eligible to receive an apportionment for the modernization of a permanent school building that is more than 25 years old or a portable classroom that is at least 20 years old. A school district is eligible to receive an additional apportionment for the modernization of a permanent school building every 25 years after the date of the previous apportionment or a portable classroom every 20 years after the previous apportionment.
- (b) (1) Notwithstanding subdivision (a), a school district that has a school facility located on a military installation that is the recipient of a federal grant for facilities modernization that requires a local matching share is eligible to receive an apportionment for the modernization of a permanent or portable building that is at least 10 years old, or is at

least 10 years old after the date of the previous modernization apportionment under this chapter.

(2) Portable buildings modernized pursuant to paragraph (1) shall be replaced with a permanent structure.

### SEC. 13.

Section 17073.16 is added to the Education Code, to read:

# 17073.16.

- (a) A school district eligible for funding pursuant to this article may receive a supplemental grant for either of the following:
- (1) Expanding an existing gymnasium, multipurpose room, library, or school kitchen, if the facility is 60 percent or less than the department's recommended size needed to serve the enrollment of the school.
- (2) Constructing a new gymnasium, multipurpose room, library, or school kitchen if the site is lacking one or more of the specified facilities.
- (b) A site may receive a supplemental grant for only one project described in subdivision (a).
- (c) (1) A school district eligible for a modernization apportionment may also receive a supplemental grant for either of the following:
- (A) Retrofitting an existing school facility to adequately house transitional kindergarten pupils.
- (B) Constructing new transitional kindergarten classrooms if the site is lacking sufficient school facilities to house transitional kindergarten pupils.
- (2) A school district that receives a supplemental grant to house transitional kindergarten pupils pursuant to paragraph (1) shall meet the requirements of subparagraphs (A) and (B) of paragraph (5) of subdivision (b) of, paragraphs (2) and (3) of subdivision (f) of, and subdivision (g) of, Section 17375.
- (d) The funding provided under this section shall be in addition to any other funding provided pursuant to this article.
- (e) The board, in consultation with the Superintendent, shall develop regulations implementing this section.

#### SEC. 14.

Section 17074.16 of the Education Code is amended to read:

# 17074.16.

(a) The board shall release disbursements to school districts with approved applications for modernization, to the extent state funds are available for the state's share, and the school district has provided its required local match. Subject to the availability of funds, the board shall apportion funds to an eligible school district only upon the approval of the project by the Department of General Services pursuant to the Field Act, as defined in Section 17281, including, but not limited to, a project that complies with the Field Act by complying with Section 17280.5, and evidence that the certification by the school district that the required matching funds from local sources have been expended by the district for the project, or have been deposited in the county fund or will be expended by the district by the time of completion of the project, and evidence that the district has entered into a binding contract for the completion of that

project. If state funds are insufficient to fund all qualifying school districts, the board shall fund all qualifying school districts in the order in which the application for funding was approved by the board.

- (b) The board shall adjust a school district's required local contribution pursuant to this section and the school district's associated state contribution required pursuant to this article as follows:
- (1) For a school district determined to have a score of more than 10 points pursuant to Section 17070.59, the school district's required local matching funds pursuant to subdivision (a) shall be 35 percent and the associated state contribution pursuant to this article shall be 65 percent.
- (2) For a school district determined to have a score of 9 or 10 points pursuant to Section 17070.59, the school district's required local matching funds pursuant to subdivision (a) shall be 37 percent and the associated state contribution pursuant to this article shall be 63 percent.
- (3) For a school district determined to have a score of eight points pursuant to Section 17070.59, the school district's required local matching funds pursuant to subdivision (a) shall be 38 percent and the associated state contribution pursuant to this article shall be 62 percent.
- (4) For a school district determined to have a score of six or seven points pursuant to Section 17070.59, the school district's required local matching funds pursuant to subdivision (a) shall be 39 percent and the associated state contribution pursuant to this article shall be 61 percent.
- (5) For a school district determined to have a score of less than six points pursuant to Section 17070.59, the required local matching funds pursuant to subdivision (a) shall be 40 percent and the associated state contribution pursuant to this article shall be 60 percent.

# SEC. 15.

Section 17074.25 of the Education Code is amended to read:

# 17074.25.

(a) (1) A modernization apportionment may be used for an improvement to extend the useful life of, or to enhance the physical environment of, the school. The improvement may only include the cost of design, engineering, testing, inspection, plan checking, construction management, demolition, construction, the replacement of portable classrooms, necessary utility costs, utility connection and other fees, the purchase and installation of air-conditioning equipment and insulation materials and related costs, furniture and equipment, including telecommunication equipment to increase school security, fire safety improvements, playground safety improvements, the identification, assessment, or abatement of hazardous asbestos, seismic safety improvements, and the upgrading of electrical systems or the wiring or cabling of classrooms in order to accommodate educational technology, including schoolsite-based infrastructure necessary to provide access to broadband internet within the schoolsite. A modernization apportionment may be used for the costs of design, materials, demolition, and construction to advance state energy goals pursuant to state law, support outdoor learning environments, or to directly shade and protect pupils from higher average temperatures, which may include incorporating nature and natural

materials. A modernization grant may not be used for costs associated with acquisition and development of real property or for routine maintenance and repair.

- (2) A modernization apportionment may also be used for any of the following:
- (A) The cost of designs and materials that promote the efficient use of energy and water, the maximum use of natural lighting and indoor air quality, the use of recycled materials and materials that emit a minimum of toxic substances, the use of acoustics conducive to teaching and learning, and other characteristics of high-performance schools.
- (B) Seismic mitigation purposes and related design, study, and testing costs.
- (C) To remediate any water outlet used for drinking or preparing food with lead levels in excess of 15 parts per billion.
- (D) The control, management, or abatement of lead.
- (b) This section shall not preclude a school district from using a grant for modernization to support the modernization of a school kitchen, a transitional kindergarten classroom, a facility to support a local educational agency-administered preschool program, including, but not limited to, a California state preschool program set forth in Article 2 (commencing with Section 8207) of Chapter 2 of Part 6, that is operated by a school district and located on a schoolsite operated by the district, or a facility to support school nurses and counselors to increase access to health care and mental health services.
- (c) (1) A modernization apportionment may be used to limit pupil exposure to harmful air pollutants by updating air filtration systems.
- (2) (A) This subdivision is declaratory of existing law.
- (B) It is the intent of the Legislature in enacting Chapter 714 of the Statutes of 2018 (Assembly Bill 2453 of the 2017–18 Regular Session) to encourage school districts to add air filtration systems to applications for modernization apportionments when air pollution occasionally or regularly exceeds levels known to be harmful to public health.
- (d) Notwithstanding any other provision of this article, a school district that is apportioned funds pursuant to Section 17073.16 shall use the supplemental grant for expanding an existing, or constructing a new, gymnasium, multipurpose room, library, or school kitchen.
- (e) In developing guidelines and regulations for consideration by the board, the department, in consultation with the State Department of Education, shall provide a school district with maximum flexibility in the design and modernization of school facilities.

# **SEC. 16.**

Section 17074.265 is added to the Education Code, immediately following Section 17074.26. to read:

### 17074.265.

- (a) Notwithstanding Article 6 (commencing with Section 17073.10), a school district shall be eligible to receive a modernization apportionment to demolish and construct a building or buildings on an existing schoolsite if both of the following conditions are met:
- (1) The building or buildings to be replaced are at least 75 years old.
- (2) The school district provides a cost-benefit analysis that indicates the total cost to modernize the building or buildings is at least 50 percent of the current replacement

cost, as defined by the board, of the building or buildings. The cost-benefit analysis may include applicable site development costs.

- (b) A project that meets the requirements of subdivision (a) shall be eligible for a grant equal to the grant provided under Section 17072.10 multiplied by the capacity of the building or buildings calculated pursuant to Section 17071.25.
- (c) The board may adopt regulations to implement this section.

# SEC. 17.

Section 17075.10 of the Education Code is repealed.

# SEC. 18.

Section 17075.10 is added to the Education Code, to read:

## 17075.10.

- (a) (1) For health and safety projects for school facilities that are determined by the department to pose an unacceptable risk of injury to occupants in the event of a seismic event, a school district shall demonstrate both of the following to the satisfaction of the board:
- (A) That due to unusual circumstances that are beyond the control of the school district, excessive costs need to be incurred in the construction of school facilities.
- (B) That the facilities are needed to ensure the health and safety of pupils if the health and safety of pupils is at risk.
- (2) For purposes of paragraph (1), health and safety projects include projects to replace the most vulnerable school facilities that are identified as a Category 2 building, as defined in the report submitted pursuant to Section 17317.
- (b) (1) A school district is eligible for health and safety funding to replace, reconstruct, or construct new classrooms and related facilities if the school district demonstrates there is a threat to the health and safety of pupils. To determine the applicable grant amounts, the district shall prepare and submit to the department a cost-benefit analysis that compares the minimum cost to remain in the classroom or related facility and mitigate the health and safety problem with the current replacement cost.
- (2) The project qualifies for modernization funding if the minimum cost is less than 50 percent of the current replacement cost of the classroom or related facility.
- (3) The project qualifies for replacement facilities if the cost-benefit analysis prepared pursuant to paragraph (1) demonstrates that the cost to remain in the classroom or related facility and mitigate the problem is at least 50 percent of the replacement value.
- (c) The department shall develop regulations to define eligible health and safety projects that meet the requirements of subdivisions (a) and (b) for purposes of project approval by the board.

### SEC. 19.

Section 17075.15 of the Education Code is amended to read:

### 17075.15.

(a) From funds available from any bond act for the purpose of funding facilities for school districts with a financial hardship, the board may provide other construction, modernization, or relocation assistance as set forth in this chapter or Chapter 14 (commencing with Section 17085) to the extent that severe circumstances may require,

and may adjust or defer the local financial participation, as pupil health and safety considerations require to the extent that bond act funds are provided for this purpose.

- (b) The board shall adopt regulations for determining the amount of funding that may be provided to a district, and the eligibility and prioritization of funding, under this article.
- (c) The regulations shall define the amount, and sources, of financing that the school district could reasonably provide for school facilities as follows:
- (1) Unencumbered funds available in all facility accounts in the school district, including, but not limited to, fees on development, redevelopment funds, sale proceeds from surplus property, funds generated by certificates of participation for facility purposes, bond funds, federal grants, and other funds available for school facilities, as the board may determine.
- (2) The board may exclude from consideration all funds encumbered for a specific capital outlay purpose, a reasonable amount for interim housing, and other funds that the board may find are not reasonably available for the project.
- (d) The regulations shall also specify a method for determining required levels of local effort to obtain matching funds. The regulations shall include consideration of at least all of the following factors:
- (1) Whether the school district has passed a bond measure within the two-year period immediately preceding the application for funding under this article, the proceeds of which are substantially available for use in the project to be funded under this chapter, but remains unable to provide the necessary matching share requirement.
- (2) Whether the principal amount of the current outstanding bonded indebtedness issued for the purpose of constructing school facilities for the school district and secured by property within the school district or by revenues of, or available to, the school district, which shall include general obligation bonds, Mello-Roos bonds, school facility improvement district bonds, certificates of participation, and other debt instruments issued for the purpose of constructing school facilities for the school district and for which owners of property within the school district or the school district are paying debt service is at least 60 percent of the school district's total bonding capacity, as determined by the board.
- (3) (A) Whether the total bonding capacity, as defined in Section 15102 or 15106, as applicable, is fifteen million dollars (\$15,000,000) or less, in which case, the school district shall be deemed eligible for financial hardship.
- (B) Commencing with the 2026–27 fiscal year, the amount described in subparagraph (A) shall be adjusted each fiscal year by the inflation adjustment computed pursuant to paragraph (2) of subdivision (d) of Section 42238.02.
- (4) Whether the application for funding under this article is from a county superintendent of schools.
- (5) Whether the school district submits other evidence of substantial local effort acceptable to the board.
- (6) The value of any unused local general obligation debt capacity, and developer fees added to the needs analysis to reflect the district's financial hardship, available for the purposes of school facilities financing.

# SEC. 20.

Section 17075.20 is added to the Education Code, immediately following Section 17075.15, to read:

# 17075.20.

- (a) Notwithstanding any other law, the board may provide assistance under this chapter for purposes of procuring interim housing, including, but not limited to, the leasing or acquisition of portable classrooms and any work associated with placing them on a site, to school districts and county offices of education impacted by a natural disaster for which the Governor has declared a state of emergency. The allocated funds shall supplement funding from insurance or any other local, state, or federal government disaster assistance.
- (b) For purposes of this section, and notwithstanding any other section of this chapter, school districts and county offices of education determined by the board to be impacted by a natural disaster as described in subdivision (a) are deemed to meet the requirements set forth in Section 17075.10.
- (c) Notwithstanding any other law, a school district or county office of education that receives assistance under this section shall be entitled to retain savings from a project and use those savings for other high-priority capital outlay purposes consistent with the requirements of subdivision (c) of Section 17070.63.
- (d) (1) A grant provided pursuant to this section shall not affect the applicant's eligibility for any other program under this chapter.
- (2) Notwithstanding paragraph (1), a portable classroom purchased pursuant to subdivision (a) shall be included in the determination of eligibility for new construction funding pursuant to Section 17071.75.
- (e) The board may provide any other assistance to a school district or county office of education determined by the board to be impacted by a natural disaster as described in subdivision (a).

#### SEC. 21.

Section 17077.35 of the Education Code is amended to read:

### 17077.35.

- (a) An applicant school district may include plan design and other project components that promote school facility energy efficiency approaching the ultimate goal of school facility energy self-sufficiency and pollution reduction, and may seek a grant adjustment for the state's share of the increased costs associated with those components.
- (b) Energy efficiency components that enable school facilities to advance state energy goals and adapt to higher average temperatures that pose a threat to the health and safety of pupils and staff are eligible for inclusion into a project pursuant to this section, including, but not limited to, all of the following:
- (1) Electric heating, ventilation, and air conditioning (HVAC), school kitchen equipment, and water heating.
- (2) The use of ground source temperatures for heating and cooling.
- (3) Energy and water conservation, load reduction, peak-load shifting, and building energy efficiency measures.
- (4) Solar water heating technologies.

- (5) Onsite renewable energy and storage, such as photovoltaics and battery storage, microgrid controllers, and service panel upgrades.
- (6) Shade structures and the conversion of ground and rooftop surfaces to materials with low absorption and reflection of heat, which may include, but are not limited to, natural surfaces.
- (c) In order to be eligible for the grant adjustment pursuant to this section, the building proposed for the project, including the energy-efficiency and renewable energy measures used pursuant to this section, shall exceed the nonresidential building energy-efficiency standards specified in Part 6 (commencing with Section 100) of Title 24 of the California Code of Regulations. The applicant shall certify that the cost for the project exceeds the amount of funding otherwise available to the applicant under this chapter.
- (d) The board shall provide an applicant for a new construction or modernization project with a grant adjustment to provide an increase not to exceed 5 percent of its state grants authorized by Sections 17072.10 and 17074.10 for the state's share of costs associated with design, purchase, and installation related to school facility energy efficiency as set forth in this article.
- (e) The board may adopt regulations for purposes of this section.

# **SEC. 22.**

Article 10.7 (commencing with Section 17077.60) is added to Chapter 12.5 of Part 10 of Division 1 of Title 1 of the Education Code, to read:

# Article 10.7. Testing and Remediation of Lead Levels in Water at Schoolsites 17077.60.

- (a) (1) With funds made available for this purpose, the board shall provide a grant to test for lead in water outlets used for drinking or preparing food on schoolsites serving kindergarten or any of grades 1 to 12, inclusive, that were constructed before January 1, 2010, and for the remediation of any water outlets with lead levels in excess of 15 parts per billion.
- (2) The board shall release disbursements to school districts with approved applications for purposes of this article, to the extent state funds are available, consistent with the applicable school district's local and state contribution percentages determined pursuant to Section 17074.16. Subject to the availability of funds, the board shall apportion funds to an eligible school district only upon review of evidence that the required local matching funds, for the applicable school district determined pursuant to Section 17074.16, have been expended by the school district for the project, have been deposited in the county fund, or will be expended by the school district by the time of completion of the project, and upon review of evidence that the school district has entered into a binding contract for the completion of that project.
- (b) (1) A school district that applies for funding to test lead levels in water outlets used for drinking or preparing food shall be required to test all outlets on the schoolsite, except outlets that have been tested or replaced since January 1, 2010.
- (2) A school district shall provide the test results to the Office of Public School Construction and the community water system that serves the school district.

- (c) (1) A school district may request a grant for the replacement of a water outlet used for drinking or preparing food if the test results indicate lead levels for that water outlet exceed 15 parts per billion.
- (2) Additional testing shall be required upon completion of the remediation efforts specified in paragraph (1) to ensure that lead levels have fallen below 15 parts per billion.
- (d) The board shall establish funding cycles for allocation of funds. If funds are available at the conclusion of the funding cycles, the board may adopt regulations to provide grants to replace any pipes or fixtures that are contributing to the elevated lead levels if lead levels do not fall below 15 parts per billion after additional testing has been performed, as specified in paragraph (2) of subdivision (c).
- (e) The board may consider setting a maximum amount on the grant to be provided for testing and remediation.

### SEC. 23.

Article 11.5 (commencing with Section 17078.35) is added to Chapter 12.5 of Part 10 of Division 1 of Title 1 of the Education Code, to read:

# Article 11.5. Assistance to Small School Districts 17078.35.

For purposes of this article, the following definitions apply:

- (a) "Final apportionment" has the same meaning as "apportionment" as defined in subdivision (a) of Section 17070.15.
- (b) "Preliminary application" means an application for a preliminary apportionment pursuant to this article.
- (c) "Preliminary apportionment" means a reservation of bond authority for eligible applicants under this article in advance of full compliance with all of the application requirements otherwise required for an apportionment pursuant to this chapter.
- (d) "Project and construction management grant" means a grant for purposes of obtaining the services from a county office of education, other local educational agency with applicable school facilities construction expertise, applicable state department, or a certified private construction consulting entity from the list maintained pursuant to paragraph (2) of subdivision (d) of Section 17078.47, to assist with the planning, site acquisition, preconstruction, construction, and closeout of a project.
- (e) "Small school district" is a school district, as defined in Section 17070.15, with an enrollment of fewer than 2,501 pupils.

# 17078.36.

- (a) Unless this article expressly provides otherwise, the provisions contained in the other articles of this chapter shall apply with equal force to a project funded under this article. This article shall control over the provisions of this chapter contained in other articles only to the extent that this article expressly conflicts with those provisions.
- (b) This article shall apply only to a small school district that is otherwise eligible under this chapter for a project that meets both of the following:
- (1) The project meets the criteria set forth in subdivision (a) of Section 17078.37.
- (2) The project is to be funded from proceeds of state bonds approved by the voters at the November 5, 2024, statewide general election that shall not exceed the amounts made available pursuant to paragraphs (1) and (2) of subdivision (a) of Section 101412.

### 17078.37.

Notwithstanding subdivision (a) of Section 17072.30 and subdivision (a) of Section 17074.16, as applicable:

- (a) Applicants for funding pursuant to this article shall do both of the following:
- (1) Submit preliminary applications to the board.
- (2) Meet the eligibility requirements described in Article 3 (commencing with Section 17071.75) and Article 6 (commencing with Section 17073.10), as applicable.
- (b) The board shall do both of the following:
- (1) Accept a preliminary application from, and make a preliminary apportionment to, a small school district for new construction grants pursuant to Article 4 (commencing with Section 17072.10) or modernization grants pursuant to Article 7 (commencing with Section 17074.10) in a manner substantially identical to the preliminary apportionment requirements established in Section 17078.24, except that the eligibility of the applicant shall be based on the criteria established in paragraph (2) of subdivision (a).
- (2) If requested, provide a preliminary apportionment of a project and construction management grant equal to 5 percent of the state share of the preliminary apportionment.

# 17078.38.

The board shall adopt regulations setting forth all of the following:

- (a) The preliminary application and preliminary apportionment.
- (b) The apportionment of design grants, project assistance grants pursuant to subdivision (e) of Section 17072.10 and subdivision (e) of Section 17074.10, as applicable, and project and construction management grants to applicants that qualify for financial hardship assistance pursuant to Section 17075.15, as part of the preliminary apportionment.
- (c) The existence of substantial progress requirements on apportionments for design and site grants identical to the requirements set forth in Section 1859.105 of Title 2 of the California Code of Regulations.
- (d) The requirements for a final apportionment for the project in a manner substantially identical to the requirements of subdivisions (a) and (b) of Section 17078.25.

# **SEC. 24.**

Article 11.7 (commencing with Section 17078.45) is added to Chapter 12.5 of Part 10 of Division 1 of Title 1 of the Education Code, to read:

# Article 11.7. State Augmentation of Federal Supporting America's School Infrastructure Grant Program for Priority School Districts 17078.45.

For purposes of this article, the following definitions apply:

- (a) "Centralized online resources" means an online portal or webpage dedicated to facilities maintenance and capital outlay in support of priority school districts.
- (b) "Direct technical assistance" means professional support on facilities maintenance and capital outlay provided in person to a priority school district at the site.
- (c) "Priority school district" means a school district that the State Department of Education determines is in need of capital outlay assistance. The State Department of Education's determination is based on the school district meeting one or more of the following criteria:

- (1) An enrollment of fewer than 2,501 pupils.
- (2) Low gross bonding capacity per enrollment.
- (3) A high percentage of unduplicated pupils.
- (4) Has not previously submitted an application for funding pursuant to the School Facility Program.
- (d) "SASI Grant" means the federal Supporting America's School Infrastructure Grant Program.
- (e) "State and county collaboration" means the joint efforts of the State Department of Education, county offices of education, and other state agencies, such as the Division of the State Architect and the Office of Public School Construction, to provide regional resource centers throughout the state to ensure priority school districts have access to local support.

# 17078.46.

- (a) The board shall provide a grant of five million dollars (\$5,000,000) to the State Department of Education to expand the objectives of the SASI Grant and support priority school districts as described in this article. The grant funds shall be made available from the amounts allocated pursuant to paragraphs (1) and (2) of subdivision (a) of Section 101412 at the board's discretion.
- (b) Any portion of the amount described in subdivision (a) that is not allocated pursuant to subdivision (a) by January 1, 2030, shall be available for the purposes described in paragraphs (1) and (2) of subdivision (a) of Section 101412, as determined by the board.

### 17078.47.

The bond funds allocated to the State Department of Education pursuant to Section 17070.46 shall be used for all of the following purposes:

- (a) Direct technical assistance to priority school districts, including training in at least all of the following:
- (1) Tools used to determine if a school facility is in "good repair" as defined in paragraph
- (1) of subdivision (d) of Section 17002 and rating a facility pursuant to paragraph (2) of subdivision (d) of Section 17002.
- (2) Developing a schoolsite inventory.
- (3) Assessing facility needs, estimating costs, and prioritizing projects.
- (4) Identifying funding options, including eligibility to participate in the school facilities program.
- (5) Developing facility contracts, including testing, architectural services, inspections, and construction.
- (b) State and county collaboration efforts, including at least all of the following:
- (1) Developing a regional network of facilities and maintenance staff at county offices of education throughout the state to sustain ongoing support for priority school districts.
- (2) Conducting quarterly meetings throughout the state, in partnership with the Division of the State Architect and the Office of Public School Construction, designed to address the facilities challenges faced by priority school districts.
- (3) Partnering with other state agencies and organizations representing priority school districts with limited expertise and capacity.
- (c) Development and maintenance of centralized online resources, including at least all of the following:

- (1) Dedicating a portal or webpage to school facilities maintenance to support maintenance assessment, state and national funding programs, and contract development and management.
- (2) Providing standardized forms and tools for use by priority school districts.
- (3) Developing an on-demand library of resources, including webinars, videos, and additional learning tools.
- (d) State level expertise on facility maintenance, which may include both of the following:
- (1) Building the capacity of the State Department of Education and county offices of education in supporting priority school districts.
- (2) Establishing, in partnership with the Division of the State Architect and the Office of Public School Construction, a certification process for private construction consultants and maintaining an up-to-date list of certified consultants for use by priority school districts.

### 17078.48.

The State Department of Education shall adopt regulations setting forth the requirements and procedures for the allocation and use of bond funds pursuant to this article, including, but not limited to, all of the following:

- (a) The process for determining recipients of direct technical assistance.
- (b) The framework for state and county collaboration efforts.
- (c) The development, maintenance, and accessibility of centralized online resources.
- (d) Reporting and accountability measures to ensure the effective use of the allocated funds and the achievement of its intended outcomes.

### SEC. 25.

Section 17078.52 of the Education Code is amended to read:

### 17078.52.

- (a) There is hereby established the Charter School Facilities Program to provide funding to qualifying entities for the purpose of establishing school facilities for charter school pupils.
- (b) (1) The 2002 Charter School Facilities Account is hereby established within the 2002 State School Facilities Fund established pursuant to subdivision (b) of Section 17070.40. The proceeds of bonds, as set forth in subparagraph (A) of paragraph (1) of subdivision (a) of Section 100620, shall be deposited into the 2002 Charter School Facilities Account for the purposes of this article. Notwithstanding Section 13340 of the Government Code, funds deposited into the account are hereby continuously appropriated for the purposes of this article.
- (2) The 2004 Charter School Facilities Account is hereby established within the 2004 State School Facilities Fund established pursuant to subdivision (c) of Section 17070.40. The proceeds of bonds, as set forth in subparagraph (A) of paragraph (1) of subdivision (a) of Section 100820, if approved by the voters, shall be deposited into the 2004 Charter School Facilities Account for the purposes of this article. Notwithstanding Section 13340 of the Government Code, funds deposited into the account are hereby continuously appropriated for the purposes of this article.
- (3) The 2006 Charter School Facilities Account is hereby established within the 2006 State School Facilities Fund established pursuant to subdivision (d) of Section

- 17070.40. The proceeds of bonds, as set forth in paragraph (2) of subdivision (a) of Section 101012, if approved by the voters, shall be deposited into the 2006 Charter School Facilities Account for the purposes of this article. Notwithstanding Section 13340 of the Government Code, funds deposited into the account are hereby continuously appropriated for the purposes of this article.
- (4) The 2024 Charter School Facilities Account is hereby established within the 2024 State School Facilities Fund established pursuant to Section 17070.42. The proceeds of bonds, as set forth in paragraph (3) of subdivision (a) of Section 101412 and if approved by the voters at the November 5, 2024, statewide general election, shall be deposited into the 2024 Charter School Facilities Account for purposes of this article. Notwithstanding Section 13340 of the Government Code, funds deposited into the account are hereby continuously appropriated for purposes of this article.
- (c) As used in this article, the following terms have the following meanings:
- (1) "Authority" means the California School Finance Authority established pursuant to Section 17172.
- (2) "Account" means the pertinent account established under subdivision (b).
- (3) "Preliminary apportionment" means an apportionment made for eligible applicants under this article in advance of full compliance with all of the application requirements otherwise required for an apportionment pursuant to this chapter. The process for making preliminary apportionments under this article shall be substantially identical to the process established for critically overcrowded schools pursuant to Sections 17078.22 to 17078.30, inclusive.
- (4) "Financially sound" means a charter school that has demonstrated, over a period of time determined by the authority, but not less than 24 months immediately preceding the submission of the application, that it has operated as a financially capable concern in California, as measured by criteria established by the authority. A charter school that cannot demonstrate that it has been a financially capable concern for at least 24 months immediately preceding the submission of the application, due solely to not having operated as a charter school for at least 24 months, may meet this 24-month requirement if the charter school is managed by staff who have at least 24 months of documented experience, as measured by criteria established by the authority and the charter school has an educational plan, financial resources, facilities expertise, management expertise, and has been a financially capable concern for at least 24 months, as established by the authority.
- (d) The board shall, from time to time, transfer funds within the account to the California School Finance Authority Fund for the purposes of this article pursuant to the request of the authority as set forth in this article.

### SEC. 26.

Section 17078.58 of the Education Code is amended to read: **17078.58**.

(a) Funding granted pursuant to this article may not exceed 100 percent of the total allowable project costs as determined by calculating double the per-pupil grant eligibility as set forth in Section 17072.10, and subdivision (e) of Section 17078.53, plus 100 percent of all other allowable construction project costs, as appropriate to the project, that would otherwise be available to school district projects as set forth in this chapter.

Funding granted for the purposes of rehabilitating buildings under Section 17078.54 shall be limited to the costs necessary to comply with subdivision (c) of Section 17078.54, and shall not exceed the maximum costs that would otherwise be allowable for a new construction project funded under this article.

- (b) The local share equivalent shall be collected in the form of lease payments or otherwise as set forth in this article.
- (c) Lease payments in lieu of local share payments, and any other local share payments made pursuant to this article, shall be made to the board for deposit into the respective 2002, 2004, 2006, or 2024 Charter School Facilities Account. Funds deposited into the account pursuant to this section may be used by the board only for a purpose related to charter school facilities pursuant to this article.
- (d) When a preliminary apportionment under this article is converted to a final apportionment, any funds not needed for the final apportionment shall remain in the 2002, 2004, 2006, or 2024 Charter School Facilities Account for use by the board for any purpose related to charter school facilities pursuant to this article.

### SEC. 27.

Section 17078.74 is added to the Education Code, immediately following Section 17078.72, to read:

### 17078.74.

- (a) Except as otherwise provided in this section, a modernization grant adjustment provided pursuant to this section is not subject to the requirements of Section 17078.72.
- (b) An applicant school district may include plan design and other project components that promote career technical education to enhance the educational opportunities for pupils in existing middle and high schools, and may seek a modernization grant adjustment for the state's share of the increased costs associated with those components.
- (c) Career technical education components that enable school facilities to provide pupils with the skills and knowledge necessary for high-demand technical careers are eligible for inclusion into a project pursuant to this section, including, but not limited to, all of the following:
- (1) Modernization of facilities to support career technical education programs.
- (2) Reconfiguring a structure of any age that will enhance the educational opportunities for pupils in existing middle and high schools in order to provide them with the skills and knowledge necessary for high-demand technical careers.
- (3) Purchasing equipment with an average useful life expectancy of at least 10 years.
- (d) (1) In order to be eligible for the modernization grant adjustment pursuant to this section, the applicant shall certify that the cost for the project exceeds the amount of funding otherwise available to the applicant under this chapter and that the career technical education components are necessary to maintain industry standards.
- (2) The applicant shall submit necessary plans and specifications for career technical education components to the State Department of Education for approval, ensuring compliance with eligibility criteria as stipulated, for modernization projects only, in Section 1859.192 of Title 2 of the California Code of Regulations, with the exception of paragraph (2) of subdivision (b) of Section 1859.192 of Title 2 of the California Code of Regulations.

- (e) The board shall provide an applicant for a modernization project with a grant adjustment to provide an increase not to exceed 5 percent of its state grants authorized by Section 17074.10 for the state's share of costs associated with the design, purchase, and installation related to career technical education components as set forth in this section.
- (f) An applicant career technical education program shall meet the criteria developed under subdivision (b) of Section 17078.72 and shall demonstrate all of the following:
- (1) A clear and comprehensive career technical education plan for each course of study applicable to the instructional space.
- (2) Projections of pupil enrollment.
- (3) Identification of feeder schools, industry partners, and community colleges or institutions of higher education participating in the development, articulation, and review of the educational program.
- (4) Evidence of approval of the plan described in paragraph (1) by the entities listed in paragraph (3) and the State Department of Education, including a determination by the State Department of Education that the application has scored at least 105 points as required under subdivision (c) of Section 1859.192 of Title 2 of the California Code of Regulations.
- (5) The method by which accountability for pupil enrollments and outcomes will be maintained. Outcomes shall include, but are not limited to, certificate completion, successful entry of pupils to employment in the applicable industry, and successful transition to institutions of higher education for work in the applicable industry or other areas of study.
- (6) Evidence of coordination with all feeder schools, middle schools, and high schools within the area to ensure that the project and programs complement career technical education offerings in the area.
- (7) Evidence that upon completion of the project, the local educational agency will meet all of its obligations under Section 51228 relating to career technical education.
- (g) The Office of Public School Construction shall develop regulations, subject to board approval, to implement this section. The regulations shall include procedures for the submission of State Department of Education-approved plans and specifications as a condition for the modernization grant adjustment, in alignment with subdivision (b) of Section 1859.197 of Title 2 of the California Code of Regulations.
- (h) Projects shall be subject to a program accountability expenditure audit, consistent with State Department of Education guidelines, to ensure compliance with the funding regulations. Any repayments due back to the state as a result of these audits shall be subject to the repayment provisions in Section 1859.106.1 of Title 2 of the California Code of Regulations.

# SEC. 28.

Part 72 (commencing with Section 101400) is added to Division 14 of Title 3 of the Education Code, to read:

PART 72. The Kindergarten Through Grade 12 Schools and Local Community College Public Education Facilities Modernization, Repair, and Safety Bond Act of 2024

**CHAPTER 1. General Provisions** 

### 101400.

This part shall be known, and may be cited, as the Kindergarten Through Grade 12 Schools and Local Community College Public Education Facilities Modernization, Repair, and Safety Bond Act of 2024.

# 101401.

The Legislature finds and declares all of the following:

- (a) A University of California, Berkeley report estimates that 85 percent of the classrooms in California are more than 25 years old, 30 percent of the classrooms are between 50 to 70 years old, and about 10 percent of the classrooms are 70 years old or older
- (b) Research on school building conditions and student outcomes finds a consistent relationship between poor facilities and poor performance by students. School facilities that are clean, in good repair, and designed to support high academic standards are more likely to support higher student achievement, regardless of student socioeconomic status. Students who receive instruction in buildings with good environmental conditions can earn test scores that are 5 to 17 percent higher than scores for students in substandard buildings.
- (c) About one-third of new jobs in California will require some training beyond high school but less than a four-year degree. Career technical education, also known as vocational training, connects students to these career opportunities by providing industry-based skills.
- (d) The School Facility Program is almost out of funding. School districts across California have submitted a total of \$3,300,000,000 in new construction and modernization projects and they are waiting to be funded.
- (e) There are over 1,000 charter schools in California, and those charter schools are primarily located in urban areas. Charter schools often face significant financial challenges in securing adequate facilities. Therefore, supporting charter school facilities is essential to ensuring that all students have access to high-quality learning environments. By investing in the construction and rehabilitation of charter school buildings, we can help ensure these schools can provide safe, modern, and conducive learning environments. This support is important for fostering educational innovation and providing equitable educational opportunities for all students.
- (f) Small and disadvantaged school districts often face significant challenges in maintaining and upgrading their facilities. These districts serve some of the most vulnerable student populations and frequently lack the resources to address critical infrastructure needs.
- (g) The California Community Colleges is the largest postsecondary educational system in the United States, historically serving approximately 2,100,000 students annually. The California Community Colleges have billions of dollars in need for construction of new facilities for enrollment growth and for modernization of existing facilities.

  101402.
- (a) The incorporation of, or reference to, any provision of state statutory law in this part includes all acts amendatory thereof and supplementary thereto.
- (b) For purposes of this part, "State General Obligation Bond Law" means the State General Obligation Bond Law (Chapter 4 (commencing with Section 16720) of Part 3 of Division 4 of Title 2 of the Government Code), as it may be amended from time to time.

# 101403.

Bonds in the total amount of ten billion dollars (\$10,000,000,000), not including the amount of any refunding bonds issued in accordance with Sections 101430 and 101451, may be issued and sold for the purposes set forth in Sections 101420 and 101442. The bonds, when sold, issued, and delivered, shall be and constitute a valid and binding obligation of the State of California, and the full faith and credit of the State of California is hereby pledged for the punctual payment of the principal of, and interest on, the bonds as the principal and interest become due and payable.

# CHAPTER 2. Kindergarten through Grade 12 Article 1. Kindergarten Through Grade 12 School Facilities Program Provisions 101410.

The proceeds of bonds issued and sold pursuant to this chapter, not including the proceeds of any refunding bonds issued in accordance with Section 101430, shall be deposited in the 2024 State School Facilities Fund established in the State Treasury under Section 17070.42, and shall be allocated by the State Allocation Board pursuant to this chapter.

# 101411.

All moneys deposited in the 2024 State School Facilities Fund for the purposes of this chapter shall be available to provide aid to school districts, county superintendents of schools, and county boards of education of the state in accordance with the Leroy F. Greene School Facilities Act of 1998 (Chapter 12.5 (commencing with Section 17070.10) of Part 10 of Division 1 of Title 1), to provide funds to repay any money advanced or loaned to the 2024 State School Facilities Fund under any act of the Legislature, together with interest provided for in that act, and to reimburse the General Obligation Bond Expense Revolving Fund pursuant to Section 16724.5 of the Government Code.

# 101412.

- (a) The proceeds from the sale of bonds issued and sold for the purposes of this chapter shall be allocated in accordance with the following schedule:
- (1) (A) The amount of three billion three hundred million dollars (\$3,300,000,000) for new construction of school facilities of applicant school districts pursuant to Chapter 12.5 (commencing with Section 17070.10) of Part 10 of Division 1 of Title 1. Of the amount allocated under this paragraph, up to 10 percent shall be available to small school districts pursuant to Article 11.5 (commencing with Section 17078.35) of Chapter 12.5 of Part 10 of Division 1 of Title 1.
- (B) Of the amount allocated under this paragraph, up to the amount necessary to fund the applications on the Applications Received Beyond Bond Authority List shall be available to support applications for the new construction of school facilities submitted pursuant to the Leroy F. Greene School Facilities Act of 1998 on or before October 31, 2024.
- (2) (A) The amount of four billion dollars (\$4,000,000,000) for the modernization of school facilities pursuant to Chapter 12.5 (commencing with Section 17070.10) of Part 10 of Division 1 of Title 1. Of the amount allocated under this paragraph, up to 10 percent shall be available to small school districts pursuant to Article 11.5 (commencing with Section 17078.35) of Chapter 12.5 of Part 10 of Division 1 of Title 1.

- (B) Of the amount allocated under this paragraph, up to the amount necessary to fund the applications on the Applications Received Beyond Bond Authority List shall be available to support applications for the modernization of school facilities submitted pursuant to the Leroy F. Greene School Facilities Act of 1998 on or before October 31, 2024.
- (C) Of the amount allocated under this paragraph, up to one hundred fifteen million dollars (\$115,000,000) shall be available to address the remediation of lead in water pursuant to Article 10.7 (commencing with Section 17077.60) of Chapter 12.5 of Part 10 of Division 1 of Title 1.
- (3) The amount of six hundred million dollars (\$600,000,000) for providing school facilities to charter schools pursuant to Article 12 (commencing with Section 17078.52) of Chapter 12.5 of Part 10 of Division 1 of Title 1.
- (4) The amount of six hundred million dollars (\$600,000,000) for facilities for career technical education programs pursuant to Article 13 (commencing with Section 17078.70) of Chapter 12.5 of Part 10 of Division 1 of Title 1.
- (b) School districts may use funds allocated pursuant to paragraph (2) of subdivision (a) only for one or more of the following purposes in accordance with Chapter 12.5 (commencing with Section 17070.10) of Part 10 of Division 1 of Title 1:
- (1) The purchase and installation of air-conditioning equipment and insulation materials, and related costs.
- (2) Construction projects or the purchase of furniture or equipment designed to increase school security or playground safety.
- (3) The identification, assessment, or abatement in school facilities of hazardous asbestos.
- (4) Project funding for high-priority roof replacement projects.
- (5) Any other modernization of facilities pursuant to Chapter 12.5 (commencing with Section 17070.10) of Part 10 of Division 1 of Title 1.
- (c) Funds allocated pursuant to paragraph (1) of subdivision (a) may also be used to provide new construction grants for eligible applicant county boards of education under Chapter 12.5 (commencing with Section 17070.10) of Part 10 of Division 1 of Title 1 for funding classrooms for severely handicapped pupils, or for funding classrooms for county community school pupils.
- (d) Of the amounts allocated under paragraphs (1) and (2) of subdivision (a), the State Allocation Board may provide a grant of five million dollars (\$5,000,000) to the State Department of Education pursuant to Section 17078.46.

# Article 2. Kindergarten Through Grade 12 School Facilities Fiscal Provisions 101420.

(a) Of the total amount of bonds authorized to be issued and sold pursuant to Chapter 1 (commencing with Section 101400), bonds in the amount of eight billion five hundred million dollars (\$8,500,000,000), not including the amount of any refunding bonds issued in accordance with Section 101430, may be issued and sold to provide a fund to be used for carrying out the purposes expressed in this chapter and to reimburse the General Obligation Bond Expense Revolving Fund pursuant to Section 16724.5 of the Government Code.

(b) Pursuant to this section, the Treasurer shall sell the bonds authorized by the State School Building Finance Committee established pursuant to Section 15909 at any times necessary to service expenditures required by the apportionments. **101421.** 

The State School Building Finance Committee, established by Section 15909 and composed of the Governor, the Controller, the Treasurer, the Director of Finance, and the Superintendent, or their designated representatives, all of whom shall serve thereon without compensation, and a majority of whom shall constitute a quorum, is continued in existence to act as the committee, as defined in the State General Obligation Bond Law (Chapter 4 (commencing with Section 16720) of Part 3 of Division 4 of Title 2 of the Government Code), for purposes of this chapter. The Treasurer shall serve as chairperson of the committee. Two Members of the Senate appointed by the Senate Committee on Rules, and two Members of the Assembly appointed by the Speaker of the Assembly, shall meet with and provide advice to the committee to the extent that the advisory participation is not incompatible with their respective positions as Members of the Legislature. For purposes of this chapter, the Members of the Legislature shall constitute an interim investigating committee on the subject of this chapter and, as that committee, shall have the powers granted to, and duties imposed upon, those committees by the Joint Rules of the Senate and the Assembly. The Director of Finance shall provide assistance to the committee as it may require. The Attorney General is the legal adviser of the committee.

# 101422.

- (a) The bonds authorized by this chapter shall be prepared, executed, issued, sold, paid, and redeemed as provided in the State General Obligation Bond Law (Chapter 4 (commencing with Section 16720) of Part 3 of Division 4 of Title 2 of the Government Code). The provisions of that law, including all acts amendatory thereof and supplementary thereto, apply to those authorized bonds and this chapter, and are hereby incorporated into this chapter as though set forth in full within this chapter, except that subdivisions (a) and (b) of Section 16727 of the Government Code shall not apply to the bonds authorized by this chapter.
- (b) For purposes of the State General Obligation Bond Law, the State Allocation Board is designated the "board" for purposes of administering the 2024 State School Facilities Fund.

# 101423.

- (a) Upon request of the State Allocation Board, the State School Building Finance Committee shall determine by resolution whether or not it is necessary or desirable to issue bonds authorized pursuant to this chapter in order to fund the related apportionments and, if so, the amount of bonds to be issued and sold. Successive issues of bonds may be authorized and sold to fund those apportionments progressively, and it is not necessary that all of the bonds authorized to be issued be sold at any one time.
- (b) A request of the State Allocation Board pursuant to subdivision (a) shall be supported by a statement of the apportionments made and to be made for the purposes described in Section 101412.

### 101424.

There shall be collected each year, in the same manner and at the same time as other state revenue is collected and in addition to the ordinary revenues of the state, a sum in an amount required to pay the principal of, and interest on, the bonds each year. It is the duty of all officers charged by law with any duty in regard to the collection of the revenue to do and perform each and every act that is necessary to collect that additional sum.

# 101425.

Notwithstanding Section 13340 of the Government Code, there is hereby appropriated from the General Fund in the State Treasury, for the purposes of this chapter, an amount that equals the total of the following:

- (a) The sum annually necessary to pay the principal of, and interest on, bonds issued and sold pursuant to this chapter, as the principal and interest become due and payable.
- (b) The sum necessary to carry out Section 101428, appropriated without regard to fiscal years.

# 101426.

The State Allocation Board may request the Pooled Money Investment Board to make a loan from the Pooled Money Investment Account or any other approved form of interim financing, in accordance with Section 16312 of the Government Code, for the purpose of carrying out this chapter. The amount of the request shall not exceed the amount of the unsold bonds that the committee, by resolution, has authorized to be sold for the purpose of carrying out this chapter excluding any refunding bonds authorized pursuant to Section 101430, less any amount loaned and not yet repaid pursuant to this section and withdrawn from the General Fund pursuant to Section 101428 and not yet returned. The State Allocation Board shall execute any documents required by the Pooled Money Investment Board to obtain and repay the loan. Any amounts loaned shall be deposited in the 2024 State School Facilities Fund to be allocated by the State Allocation Board in accordance with this chapter.

# 101427.

Notwithstanding any other provision of this chapter, or of the State General Obligation Bond Law, if the Treasurer sells bonds pursuant to this chapter that include a bond counsel opinion to the effect that the interest on the bonds is excluded from gross income for federal tax purposes under designated conditions or is otherwise entitled to any federal tax advantage, the Treasurer may maintain separate accounts for the investment of bond proceeds and for the investment earnings on those proceeds. The Treasurer may use or direct the use of those proceeds or earnings to pay any rebate, penalty, or other payment required under federal law or take any other action with respect to the investment and use of those bond proceeds required or desirable under federal law to maintain the tax-exempt status of those bonds and to obtain any other advantage under federal law on behalf of the funds of this state.

### 101428.

For purposes of carrying out this chapter, the Director of Finance may authorize the withdrawal from the General Fund of an amount not to exceed the amount of the unsold bonds, excluding any refunding bonds authorized pursuant to Section 101430, less any amount loaned and not yet repaid pursuant to Section 101426 and withdrawn from the

General Fund pursuant to this section and not yet returned, that have been authorized by the State School Building Finance Committee to be sold for the purpose of carrying out this chapter. Any amounts withdrawn shall be deposited in the 2024 State School Facilities Fund and allocated by the State Allocation Board in accordance with this chapter. Any money made available under this section shall be returned to the General Fund, plus an amount equal to the interest that the money would have earned in the Pooled Money Investment Account, from proceeds received from the sale of bonds for purposes of carrying out this chapter.

# 101429.

All moneys deposited in the 2024 State School Facilities Fund that are derived from premium and accrued interest on bonds sold pursuant to this chapter shall be reserved in the fund and shall be available for transfer to the General Fund as a credit to expenditures for bond interest, except those amounts derived from premium may be reserved and used to pay the cost of the bond issuance before any transfer to the General Fund.

### 101430.

The bonds issued and sold pursuant to this chapter may be refunded in accordance with Article 6 (commencing with Section 16780) of Chapter 4 of Part 3 of Division 4 of Title 2 of the Government Code, which is a part of the State General Obligation Bond Law. Approval by the voters of the state for the issuance of the bonds described in this chapter includes the approval of the issuance of any bonds issued to refund any bonds originally issued under this chapter or any previously issued refunding bonds. Any bond refunded with the proceeds of refunding bonds as authorized by this section may be legally defeased to the extent permitted by law in the manner and to the extent set forth in the resolution, as amended from time to time, authorizing that refunded bond. **101431.** 

The proceeds from the sale of bonds authorized by this chapter are not "proceeds of taxes" as that term is used in Article XIII B of the California Constitution, and the disbursement of these proceeds is not subject to the limitations imposed by that article.

# CHAPTER 3. California Community College Facilities Article 1. General Provisions 101440.

- (a) The 2024 California Community College Capital Outlay Bond Fund is hereby established in the State Treasury for deposit of funds from the proceeds of bonds, not including the proceeds of any refunding bonds issued in accordance with Section 101451, issued and sold for the purposes of this chapter.
- (b) The Higher Education Facilities Finance Committee established pursuant to Section 67353 is hereby continued in existence to act as the committee, as defined in the State General Obligation Bond Law (Chapter 4 (commencing with Section 16720) of Part 3 of Division 4 of Title 2 of the Government Code), for purposes of this chapter and to provide funds to aid the California Community Colleges.

# Article 2. California Community College Program Provisions 101441.

- (a) From the proceeds of bonds issued and sold pursuant to Article 3 (commencing with Section 101442), the sum of one billion five hundred million dollars (\$1,500,000,000) shall be deposited in the 2024 California Community College Capital Outlay Bond Fund for purposes of this chapter. When appropriated, these funds shall be available for expenditure for purposes of this chapter.
- (b) The purposes of this chapter include assisting in meeting the capital outlay financing needs of the California Community Colleges.
- (c) Proceeds from the sale of bonds issued and sold for purposes of this chapter may be used to fund construction on existing campuses, including the construction of buildings and the acquisition of related fixtures; construction of intersegmental facilities; the renovation and reconstruction of facilities; site acquisition; the equipping of new, renovated, or reconstructed facilities, which equipment shall have an average useful life of 10 years; and to provide funds for the payment of preconstruction costs, including, but not limited to, preliminary plans and working drawings for facilities of the California Community Colleges.
- (d) For purposes of this section, "intersegmental" means may be used by more than one segment of public higher education.

# Article 3. California Community College Fiscal Provisions 101442.

- (a) Of the total amount of bonds authorized to be issued and sold pursuant to Chapter 1 (commencing with Section 101400), bonds in the total amount of one billion five hundred million dollars (\$1,500,000,000), not including the amount of any refunding bonds issued in accordance with Section 101451, may be issued and sold to provide a fund to be used for carrying out the purposes expressed in this chapter and to reimburse the General Obligation Bond Expense Revolving Fund pursuant to Section 16724.5 of the Government Code.
- (b) Pursuant to this section, the Treasurer shall sell the bonds authorized by the Higher Education Facilities Finance Committee established pursuant to Section 67353 at any different times necessary to service expenditures required by the apportionments. **101443**.
- (a) The bonds authorized by this chapter shall be prepared, executed, issued, sold, paid, and redeemed as provided in the State General Obligation Bond Law (Chapter 4 (commencing with Section 16720) of Part 3 of Division 4 of Title 2 of the Government Code). The provisions of that law, including all acts amendatory thereof and supplementary thereto, apply to those authorized bonds and this chapter, and are hereby incorporated into this chapter as though set forth in full within this chapter, except that subdivisions (a) and (b) of Section 16727 of the Government Code shall not apply to the bonds authorized by this chapter.
- (b) For purposes of the State General Obligation Bond Law, each state agency administering an appropriation of the 2024 Community College Capital Outlay Bond Fund is designated as the "board" for projects funded pursuant to this chapter.
- (c) The proceeds of the bonds issued and sold pursuant to this chapter shall be available for the purpose of funding aid to the California Community Colleges for the

construction on existing or new campuses, and their respective off-campus centers and joint use and intersegmental facilities, as set forth in this chapter.

### 101444.

The Higher Education Facilities Finance Committee established pursuant to Section 67353 shall authorize the issuance of bonds under this chapter only to the extent necessary to fund the related apportionments for the purposes described in this chapter that are expressly authorized by the Legislature in the annual Budget Act. Pursuant to that legislative direction, the committee shall determine by resolution whether or not it is necessary or desirable to issue bonds authorized pursuant to this chapter in order to carry out the purposes described in this chapter and, if so, the amount of bonds to be issued and sold. Successive issues of bonds may be authorized and sold to carry out those actions progressively, and it is not necessary that all of the bonds authorized to be issued be sold at any one time.

# 101445.

There shall be collected each year and in the same manner and at the same time as other state revenue is collected, in addition to the ordinary revenues of the state, a sum in an amount required to pay the principal of, and interest on, the bonds each year. It is the duty of all officers charged by law with any duty in regard to the collection of the revenue to do and perform each and every act that is necessary to collect that additional sum.

#### 101446.

Notwithstanding Section 13340 of the Government Code, there is hereby appropriated from the General Fund in the State Treasury, for the purposes of this chapter, an amount that equals the total of the following:

- (a) The sum annually necessary to pay the principal of, and interest on, bonds issued and sold pursuant to this chapter, as the principal and interest become due and payable.
- (b) The sum necessary to carry out Section 101449, appropriated without regard to fiscal years.

# 101447.

The board, as defined in subdivision (b) of Section 101443, may request the Pooled Money Investment Board to make a loan from the Pooled Money Investment Account or any other approved form of interim financing, in accordance with Section 16312 of the Government Code, for the purpose of carrying out this chapter. The amount of the request shall not exceed the amount of the unsold bonds that the Higher Education Facilities Finance Committee, by resolution, has authorized to be sold for the purpose of carrying out this chapter excluding any refunding bonds authorized pursuant to Section 101451, less any amount loaned and not yet repaid pursuant to this section and withdrawn from the General Fund pursuant to Section 101249 and not yet returned. The board, as defined in subdivision (b) of Section 101443, shall execute any documents required by the Pooled Money Investment Board to obtain and repay the loan. Any amounts loaned shall be deposited in the 2024 California Community College Capital Outlay Bond Fund to be allocated by the board in accordance with this chapter.

# 101448.

Notwithstanding any other provision of this chapter, or of the State General Obligation Bond Law, if the Treasurer sells bonds pursuant to this chapter that include a bond

counsel opinion to the effect that the interest on the bonds is excluded from gross income for federal tax purposes under designated conditions or is otherwise entitled to any federal tax advantage, the Treasurer may maintain separate accounts for the investment of bond proceeds and for the investment earnings on those proceeds. The Treasurer may use or direct the use of those proceeds or earnings to pay any rebate, penalty, or other payment required under federal law or take any other action with respect to the investment and use of those bond proceeds required or desirable under federal law to maintain the tax-exempt status of those bonds and to obtain any other advantage under federal law on behalf of the funds of this state.

- (a) For purposes of carrying out this chapter, the Director of Finance may authorize the withdrawal from the General Fund of an amount not to exceed the amount of the unsold bonds, excluding any refunding bonds authorized pursuant to Section 101451, less any amount loaned and not yet repaid pursuant to Section 101447 and withdrawn from the General Fund pursuant to this section and not yet returned, that have been authorized by the Higher Education Facilities Finance Committee to be sold for the purpose of carrying out this chapter. Any amounts withdrawn shall be deposited in the 2024 California Community College Capital Outlay Bond Fund consistent with this chapter. Any money made available under this section shall be returned to the General Fund, plus an amount equal to the interest that the money would have earned in the Pooled Money Investment Account, from proceeds received from the sale of bonds for purposes of carrying out this chapter.
- (b) Any request forwarded to the Legislature and the Department of Finance for funds from this bond issue for expenditure for the purposes described in this chapter by the California Community Colleges shall be accompanied by the five-year capital outlay plan that reflects the needs and priorities of the community college system and is prioritized on a statewide basis. Requests shall include a schedule that prioritizes the seismic retrofitting needed to significantly reduce, in the judgment of the particular college, seismic hazards in buildings identified as high priority by the college. **101450.**

All moneys deposited in the 2024 California Community College Capital Outlay Bond Fund that are derived from premium and accrued interest on bonds sold pursuant to this chapter shall be reserved in the fund and shall be available for transfer to the General Fund as a credit to expenditures for bond interest, except those amounts derived from premium may be reserved and used to pay the cost of the bond issuance before any transfer to the General Fund.

### 101451.

101449.

The bonds issued and sold pursuant to this chapter may be refunded in accordance with Article 6 (commencing with Section 16780) of Chapter 4 of Part 3 of Division 4 of Title 2 of the Government Code, which is a part of the State General Obligation Bond Law. Approval by the voters of the state for the issuance of the bonds described in this chapter includes the approval of the issuance of any bonds issued to refund any bonds originally issued under this chapter or any previously issued refunding bonds. Any bond refunded with the proceeds of refunding bonds as authorized by this section may be legally defeased to the extent permitted by law in the manner and to the extent set forth in the resolution, as amended from time to time, authorizing that refunded bond.

#### 101452.

The proceeds from the sale of bonds authorized by this chapter are not "proceeds of taxes" as that term is used in Article XIII B of the California Constitution, and the disbursement of these proceeds is not subject to the limitations imposed by that article.

### **CHAPTER 4. Transparency and Accountability Provisions** 101460.

- (a) (1) The governing board of a school district, the governing board of a community college district, a county superintendent of schools, or the governing body of a charter school shall ensure that an independent performance audit of any project funded in whole or in part from the proceeds of bonds authorized by this part is conducted to ensure that the use of the applicable funds has been reviewed for expenditure consistent with the requirements of all applicable laws.
- (2) A performance audit conducted for any project funded in whole or in part from the proceeds of bonds authorized by this part and required by any other law, including, but not limited to, an audit conducted pursuant to Section 41024, shall be deemed to satisfy the requirement of paragraph (1).
- (3) The result of any audit required by this subdivision shall be posted on the internet website of the applicable school district, community college district, county office of education, or charter school.
- (b) (1) (A) Before approving a project or projects seeking funds from this part, the governing board of a school district, a county board of education, or the governing body of a charter school shall hold at least one public hearing to solicit input from members of the public regarding the project or projects being proposed for submission.
- (B) Before approving a request for the consideration of a project or projects by the Legislature that would be funded by the proceeds of bonds authorized by this part, the governing board of a community college district shall hold at least one public hearing to solicit input from members of the public regarding the project or projects being requested for consideration.
- (2) The public hearing required pursuant to paragraph (1) may occur at the same public hearing in which the applicable governing board or body approves the project or projects seeking funds from this part. The public hearing may be conducted as part of a regularly scheduled and publicly noticed hearing of the applicable governing board or body.
- (3) (A) A school district, county office of education, charter school, or community college district shall post information regarding a project or projects seeking, or requesting, funds from this part that have been approved by the applicable governing board or body on its public internet website.
- (B) The project information reflected on the internet website pursuant to subparagraph
  (A) shall include, but not be limited to, the location of the project or projects, estimated project costs, and the estimated timeline for the completion of the project or projects.
  (4) (A) A school district, county office of education, charter school, or community college district shall retain all financial accounts, documents, and records necessary for the

audit required pursuant to subdivision (a).

(B) For purposes of this paragraph, a school district, county office of education, charter school, or community college district may maintain records electronically in compliance with any applicable state and federal laws.

#### SEC. 29.

The provisions of this act are severable. If any provision of this act or its application is held invalid, that invalidity shall not affect other provisions or applications that can be given effect without the invalid provision or application.

#### SEC. 30.

Sections 1 to 28, inclusive, of this act shall take effect upon the adoption by the voters of the Kindergarten Through Grade 12 Schools and Local Community College Public Education Facilities Modernization, Repair, and Safety Bond Act of 2024, as set forth in Section 28 of this act.

#### SEC. 31.

This act is an urgency statute necessary for the immediate preservation of the public peace, health, or safety within the meaning of Article IV of the California Constitution and shall go into immediate effect. The facts constituting the necessity are: In order to provide for the submission of the Kindergarten Through Grade 12 Schools and Local Community College Public Education Facilities Modernization, Repair, and Safety Bond Act of 2024 at the November 5, 2024, statewide general election to provide funding for public education facility projects as soon as possible, it is necessary for this act to take effect immediately.

### ATTACHMENT B

### Proposition 2 Initial Implementation – Recommended Board Policies

The following is a summary of staff's recommended State Allocation Board's (Board) policies and procedures for initial implementation of Proposition 2 following voter approval. The policies and procedures would be in effect for applications received on or after October 31, 2024, and would be applied until the Office of Public School Construction (OPSC) has conducted stakeholder meetings, the Board has adopted formal regulations for each item, and the regulations are approved by the Office of Administrative Law.

Topic	Proposition 2 Requirements	Informational Updates and Recommended Board Policies
Topic #1 New Construction and Modernization Program Authority Set Asides	<ul> <li>Up to 10 percent of the funding allocated for both New Construction and Modernization shall be available for small school districts.</li> <li>Up to \$115 million from Modernization authority shall be available to address the remediation of lead in water.</li> <li>\$5 million shall be provided as a grant to the California Department of Education (CDE) from New Construction and/or Modernization authority for specified purposes.</li> </ul>	Informational Update:  Staff will present options to the Board at a future meeting regarding amounts to be set aside from funding authorized by Proposition 2 for these purposes, as well as for necessary administrative costs.

Topic	Proposition 2 Requirements	Informational Updates and Recommended Board Policies
Topic #2 Unfunded Approvals and Priority Funding Apportionments	N/A	<ul> <li>Informational Update:</li> <li>Once remaining General Fund proceeds for the School Facility Program (SFP) are exhausted, staff will present applications to the Board for consideration of Unfunded Approvals.</li> <li>Upon the Board's Unfunded Approval, projects will be placed on the Unfunded List (Lack of AB 55 Loans) and must participate in the existing priority funding process, including regulations guiding non-participation in the priority funding process.</li> </ul>
Topic #3 Five-Year School Facilities Master Plans	Requires a five-year school facilities master plan to be submitted as a condition of participating in the SFP.	<ul> <li>Districts must submit a governing board resolution acknowledging the submittal timeline and that the project may be rescinded for failure to submit with the required components.</li> <li>Facility Hardship and Seismic Mitigation Program projects must submit the master plan with the substantial progress certification for construction of the project or the 100 percent complete Expenditure Report (For SAB 50-06), whichever occurs first.</li> <li>New Construction and Modernization applications received October 31, 2024 through 12 months following the Office of Administrative Law's (OAL) approval of regulations must submit the master plan at time of processing.</li> <li>New Construction and Modernization applications received more than 12 months following OAL approval of regulations must submit the master plan with the application.</li> </ul>

Topic	Proposition 2 Requirements	Informational Updates and Recommended Board Policies
Topic #4 Required Local Matching Share	Provides a sliding scale for the required matching share for New Construction and Modernization projects.	<ul> <li>When the application is ready to be processed, school districts must provide a letter from the County Auditor-Controller certifying the school district's current year assessed valuation and a copy of the project's Project Labor Agreement, if applicable.</li> <li>OPSC will obtain the school district's most recent enrollment data and unduplicated pupil percentage from CDE for purposes of computing the matching share requirement.</li> </ul>
Topic #5 Financial Hardship	Increases the maximum bonding capacity a school district may have to qualify for financial hardship funding from \$5 million to \$15 million.	<ul> <li>Informational Update:</li> <li>OPSC staff will apply the new threshold immediately to all applications received on or after October 31, 2024.</li> <li>School districts that submitted an application on or before October 30, 2024 who wish to be considered for financial hardship assistance under the new criteria must withdraw their existing application/s and resubmit.</li> </ul>

Topic	Proposition 2 Requirements	Informational Updates and Recommended Board Policies
Topic #6 Modernization Supplemental Grants for Minimum Essential Facilities, Transitional Kindergarten Classrooms, and Career Technical Education	Establishes a supplemental grant for Modernization projects to expand an existing gymnasium, multipurpose room, library, or school kitchen if the facility is 60 percent or less than the recommended size to serve the enrollment of the school.  School districts may also construct a new gymnasium, multipurpose room, library, or school kitchen if the site lacks one of more of the specified facilities.  Allows a school district to receive a supplemental grant under the Modernization program to adequately house transitional kindergarten pupils by either retrofitting an existing school facility or constructing new transitional kindergarten classrooms if the site is lacking sufficient facilities for this purpose.  Establishes a supplemental grant of up to five percent of the Modernization base grant for Modernization projects on existing middle and high school campuses for Career Technical Education (CTE) facilities and equipment.	<ul> <li>Recommended Board Policies:         <ul> <li>The CDE- and Division of the State Architect (DSA)-approved plans submitted with an Application for Funding (Form SAB 50-04) on or after October 31, 2024 must already include the work.</li> <li>Scope change requests will not be approved by the Board to add the facilities, additional square footage, and/or the supplemental grant without reapplying for a new received date.</li> <li>School districts that have included the new or expanded facilities in their CDE/DSA approved plans will be allowed to amend the Form SAB 50-04 at the time of processing to request the supplemental grants.</li> <li>School districts requesting the supplemental grant for Career Technical Education must check Box #20 on the Form SAB 50-04 to indicate that CTE funds will be requested.</li> </ul> </li> </ul>

Topic	Proposition 2 Requirements	Informational Updates and Recommended Board Policies
Topic #7 Energy Efficiency Supplemental Grants for New Construction and Modernization Projects	Establishes a supplemental grant of up to five percent of the base grant for New Construction and Modernization projects that include buildings with specified energy efficiency and renewable energy measures that exceed the nonresidential building energy efficiency standards specified in Title 24.	<ul> <li>Recommended Board Policies:</li> <li>Any work must be included in the DSA-approved plans submitted with the initial Form SAB 50-04.</li> <li>Scope change requests will not be approved by the Board to add additional work without reapplying for a new received date.</li> <li>Supporting documentation must be provided at the time of processing.</li> </ul>
Topic #8 Funding for the Replacement of 75- Year Old Buildings	Provides Modernization program funding for the replacement of 75-year old buildings based on the "per pupil" grants provided for New Construction projects.	<ul> <li>Recommended Board Policies:</li> <li>Work to demolish and replace a 75-year old building must be included in the DSA-approved plans submitted with the initial Form SAB 50-04.</li> <li>Scope change requests will not be approved by the Board to change from renovation work to replacement work without reapplying for a new received date.</li> </ul>
Topic #9 Interim Housing for a Governor-Declared State of Emergency	Authorizes the Board to provide assistance for procuring interim housing or any other assistance to a school district impacted by a natural disaster for which the Governor has declared a state of emergency.	Review these requests on a case-by-case basis and require school districts to submit the School District Appeal Request (Form SAB 189) until staff has had the opportunity to seek stakeholder feedback and develop proposed regulations for implementation of this statute.

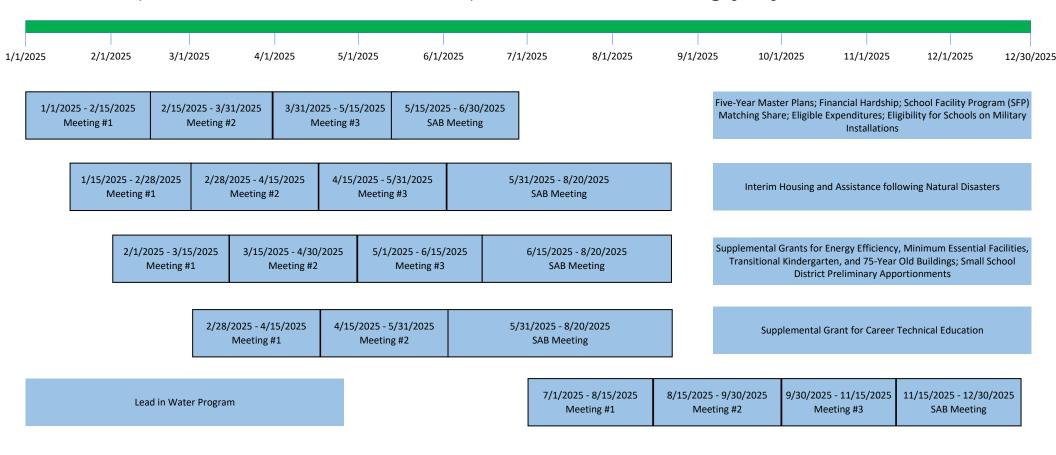
### ATTACHMENT C Estimated Timelines for Implementation of Proposition 2

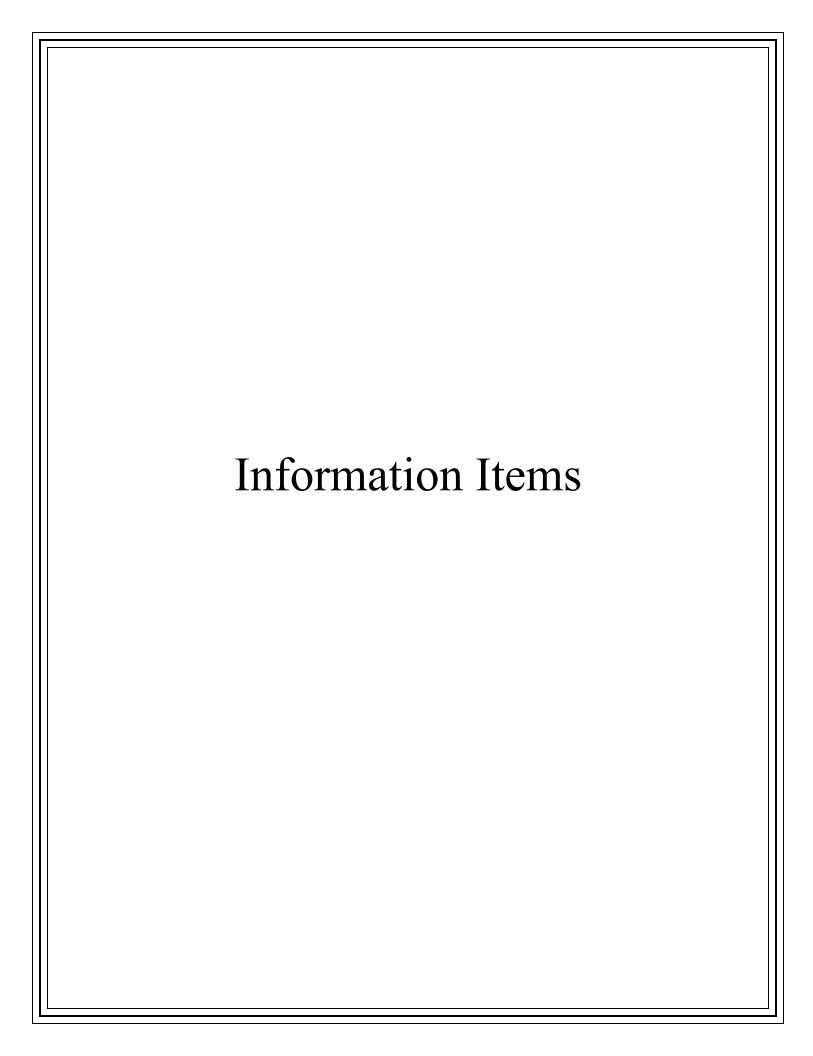
With the passage of Proposition 2, the Office of Public School Construction (OPSC) will conduct a series of collaboration meetings in early 2025 to engage and discuss the implementation of Proposition 2. These meetings will be held in person and via Zoom to allow all interested parties the ability to participate. Dates are subject to change based on scheduling availability and the number of comments received.

At each meeting, OPSC will present initial staff proposals, followed by an open discussion. Each meeting will be recorded and posted to OPSC's website and YouTube channel and interested parties will be able to submit written comments for OPSC's consideration following each meeting.

Upon conclusion of each series of discussions on a topic, OPSC will batch proposals for presentation to the State Allocation Board (SAB) for approval, then submit regulatory packages to the Office of Administrative Law.

If interested parties would like to submit comments in advance, please email OPSCCommunications@dgs.ca.gov.





### **TENTATIVE WORKLOAD**

January 2025

### **ACTION ITEMS**

Annual Adjustments to School Facility Program Grants

### REPORTS, DISCUSSION and INFORMATION ITEMS

Standard Information Items

### **FINANCIAL REPORTS**

Status of Fund Releases Status of Funds

### **TENTATIVE WORKLOAD**

February 2025

### **ACTION ITEMS**

### REPORTS, DISCUSSION and INFORMATION ITEMS

Local Audits
Standard Information Items

### **FINANCIAL REPORTS**

Status of Fund Releases Status of Funds

### **TENTATIVE WORKLOAD**

March 2025

**ACTION ITEMS** 

### REPORTS, DISCUSSION and INFORMATION ITEMS

Standard Information Items

### **FINANCIAL REPORTS**

Status of Fund Releases Status of Funds

# APPEALS Received as of October 31, 2024

Appeal Received Date	<u>District/County</u>	<u>Tentative</u> SAB Date*	<u>Description</u>					
2/16/2024	Alpaugh USD/Tulare	TBD	District requests reconsideration of audit findings for two Facility Hardship Program applications.					
6/10/2024	Mountain Empire USD/Imperial	2/26/2025	District requests approval of Financial Hardship status based on "other evidence."					
9/23/2024	Camptonville Union ESD/Yuba	1/22/2025	District requests SAB determination on whether asbestos abatement for removal of vinyl tile and mastic in classrooms qualifies for Facility Hardship assistance.					
10/28/2024	Pioneer Union SD/El Dorado	1/22/2025	District requests SAB approval for an expedited apportionment.					

<sup>\*</sup>Please note: Tentative SAB Date is not a guaranteed meeting date and may be subject to change.

### STATE ALLOCATION BOARD MEETING DATES

The State Allocation Board (SAB) meeting dates for the 2025 calendar year are as follows:

Board Date*	Type of Meeting
January 22, 2025	Monthly (Consent/Appeals/Action)
February 26, 2025	Monthly (Consent/Appeals/Action)
March 26, 2025	Monthly (Consent/Appeals/Action)
April 23, 2025	Monthly (Consent/Appeals/Action)
May 28, 2025	Monthly (Consent/Appeals/Action)
June 25, 2025	Monthly (Consent/Appeals/Action)
July 23, 2025	Monthly (Consent/Appeals/Action)
August 19, 2025	Monthly (Consent/Appeals/Action)
September 24, 2025	Monthly (Consent/Appeals/Action)
October 22, 2025	Monthly (Consent/Appeals/Action)
December 3, 2025	Monthly (Consent/Appeals/Action)

<sup>\*</sup>The projected board dates and time will be determined upon the discussion with the Chair based on workload.

The SAB meets at 4:00 p.m. when the State Legislature is in session and at 3:00 p.m. when the State Legislature is out on recess.

Due to scheduling changes within the Legislature, some of the SAB meetings may be canceled or changed with short notice.

### **INFORMATION ITEM**

### SCHOOL FACILITY PROGRAM NEW CONSTRUCTION AND MODERNIZATION UNFUNDED LIST

(as of October 23, 2024)

The New Construction and Modernization projects on this list have received an "unfunded" approval by the State Allocation Board (SAB). Note than an "unfunded" approval does not guarantee a future apportionment by the SAB.

Published monthly in the SAB Agenda.

This report is also located on the **OPSC Website** 

### Unfunded Approvals as of October 23, 2024 SAB

County	School District	Application Number	Program	Approval	Received Date	SAB Unfunded Approval	Financial Hardship Apportionment	Loan	State Share	Total Apportionment	Cumulative Amount	Submitted Certification Letter May 2024	Grant Agreement Received as of 10/29/2024
SACRAMENTO	SACRAMENTO CITY UNIFIED	54/67439-00-009	Charter	D	6/3/2022	10/26/2022	0.00	538,007.10	538,007.10	1,076,014.20	1,076,014.20	No	No
SAN DIEGO	SAN DIEGO UNIFIED	54/68338-02-003	Charter	D	6/3/2022	7/25/2023	0.00	0.00	836,553.50	836,553.50	1,912,567.70	No	Yes
SAN DIEGO	SAN DIEGO UNIFIED	54/68338-02-004	Charter	D	6/3/2022	7/25/2023	0.00	0.00	715,159.50	715,159.50	2,627,727.20	No	Yes
SAN DIEGO	SAN DIEGO UNIFIED	54/68338-06-001	Charter	D	6/3/2022	12/4/2023	0.00	0.00	1,258,718.70	1,258,718.70	3,886,445.90	No	No
SAN DIEGO	SAN DIEGO UNIFIED	54/68338-06-002	Charter	D	6/3/2022	12/4/2023	0.00	0.00	376,548.00	376,548.00	4,262,993.90	No	No
SHASTA	SHASTA UNION HIGH	54/70136-02-001	Charter	S	5/2/2022	6/1/2024	0.00	4,477,168.00	4,477,168.00	8,954,336.00	13,217,329.90	No	Yes
						Total	\$0.00	\$5,015,175.10	\$8,202,154.80	\$13,217,329.90			

<sup>\*</sup>This Unfunded List (Lack of AB 55 Loans) includes \$13.2 million for 6 projects for Charter School Facilities Program Preliminary Apportionments for Design and Site Funding.

County	School District	Application Number	Program	Approval	Received Date	SAB Date	Financial Hardship Apportionment	Loan	State Share	Total Apportionment	Prop. 47	Prop. 55	Prop. 1D	Prop. 51
BUTTE	CHICO UNIFIED	54/61424-00-006	Charter	Р	5/30/2017	2/26/2020	0.00	1,877,635.40	3,175,079.40	5,052,714.80	0.00	0.00	5,052,714.80	0.00
BUTTE	CHICO UNIFIED	54/61424-00-007	Charter	Р	5/30/2017	2/26/2020	0.00	2,555,059.80	4,584,394.80	7,139,454.60	0.00	0.00	4,847,001.60	2,292,453.00
LOS ANGELES	LOS ANGELES UNIFIED	54/64733-00-104	Charter	Р	5/2/2022	10/26/2022	0.00	18,499,799.40	18,499,799.40	36,999,598.80	0.00	0.00	18,499,799.40	18,499,799.40
SHASTA	CASCADE UNION ELEMENTARY	54/69914-00-002	Charter	Р	5/11/2022	10/26/2022	0.00	1,139,625.00	1,139,625.00	2,279,250.00	0.00	0.00	0.00	2,279,250.00
SACRAMENTO	NATOMAS UNIFIED	54/75283-00-009	Charter	Р	6/1/2022	10/26/2022	0.00	1,780,934.50	9,780,934.50	11,561,869.00	984,158.50	8,796,776.00	0.00	1,780,934.50
SACRAMENTO	NATOMAS UNIFIED	54/75283-00-010	Charter	Р	6/1/2022	10/26/2022	0.00	2,033,351.80	4,033,351.80	6,066,703.60	0.00	4,033,351.80	0.00	2,033,351.80
SANTA CLARA	GILROY UNIFIED	54/69484-00-003	Charter	Р	6/2/2022	10/26/2022	0.00	1,677,966.30	1,677,966.30	3,355,932.60	0.00	0.00	0.00	3,355,932.60
SANTA CLARA	GILROY UNIFIED	54/69484-00-004	Charter	Р	6/2/2022	10/26/2022	0.00	799,776.90	799,776.90	1,599,553.80	0.00	0.00	0.00	1,599,553.80
ALAMEDA	OAKLAND UNIFIED	54/61259-00-012	Charter	Р	6/3/2022	10/26/2022	0.00	12,912,733.80	12,912,733.80	25,825,467.60	0.00	9,358,923.80	3,553,810.00	12,912,733.80
SACRAMENTO	SACRAMENTO CITY UNIFIED	54/67439-00-009	Charter	Р	6/3/2022	10/26/2022	0.00	2,152,028.40	4,842,063.90	6,994,092.30	0.00	0.00	0.00	6,994,092.30
SAN DIEGO	SAN DIEGO UNIFIED	54/68338-02-003	Charter	Р	6/3/2022	10/26/2022	0.00	0.00	7,528,981.50	7,528,981.50	0.00	0.00	7,528,981.50	0.00
SAN DIEGO	SAN DIEGO UNIFIED	54/68338-02-004	Charter	Р	6/3/2022	10/26/2022	0.00	0.00	6,436,435.50	6,436,435.50	0.00	0.00	5,134,935.50	1,301,500.00
SHASTA	SHASTA UNION HIGH	54/70136-02-001	Charter	Р	5/2/2022	5/31/2023	0.00	9,482,805.20	9,482,805.20	18,965,610.40	0.00	2,400,721.20	6,532,780.00	10,032,109.20
SACRAMENTO	NATOMAS UNIFIED	54/75283-00-012	Charter	Р	6/3/2022	9/27/2023	0.00	0.00	10,310,778.00	10,310,778.00	1,287,425.00	2,381,006.00	2,040,920.00	4,601,427.00
SACRAMENTO	NATOMAS UNIFIED	54/75283-00-013	Charter	Р	6/3/2022	9/27/2023	0.00	0.00	2,820,834.90	2,820,834.90	0.00	0.00	0.00	2,820,834.90
SAN DIEGO	SAN DIEGO UNIFIED	54/68338-06-001	Charter	Р	6/3/2022	12/4/2023	0.00	0.00	11,328,468.30	11,328,468.30	0.00	0.00	11,328,468.30	0.00
SAN DIEGO	SAN DIEGO UNIFIED	54/68338-06-002	Charter	Р	6/3/2022	12/4/2023	0.00	0.00	3,388,932.00	3,388,932.00	0.00	0.00	876,071.00	2,512,861.00
SACRAMENTO	TWIN RIVERS UNIFIED	54/76505-00-009	Charter	Р	6/3/2022	2/28/2024	0.00	8,260,128.00	8,260,128.00	16,520,256.00	0.00	0.00	0.00	16,520,256.00
						Total	0.00	63,171,844.50	121,003,089.20	184,174,933.70	2,271,583.50	26,970,778.80	65,395,482.10	89,537,089.30

<sup>\*</sup>This Charter Unfunded Preliminary list does not include \$13.2 million for 6 projects for Charter School Facilities Program Preliminary Apportionments for Design and Site Funding.

### **INFORMATION ITEM**

## SCHOOL FACILITY PROGRAM OFFICE OF PUBLIC SCHOOL CONSTRUCTION FUNDING WORKLOAD LISTING

(Applications Received Through October 31, 2024)

The New Construction and Modernization projects on this list represent complete applications awaiting the Office of Public School Construction (OPSC) processing and scheduling to the State Allocation Board.

This list includes projects that are being presented for approval in this month's State Allocation Board Agenda.

Inclusion on this list does not constitute a guarantee of future funding.

This list is also available on the OPSC Website and is updated the beginning of each month.

### New Construction and Charter School Facilities Program

- Workload as of October 31, 2024 -

			Application	OPSC Date	Es	timated State	Fir	nancial	Notification
District	County	Site Name	Number	Received		Grant (a)***	Hard	lship (b)	Occurred**
Mountain View Elementary	San Bernardino	Park View Elementary	50/67785-00-003	10/13/21	\$	12,571,121	\$	-	12/01/23
Liberty Union High	Contra Costa	Heritage High	50/61721-00-009	10/15/21	\$	5,517,072	\$	-	12/01/23
Paso Robles Joint Unified	San Luis Obispo	George H. Flamson Middle	50/75457-00-006	12/14/21	\$	3,611,520	\$	-	12/01/23
Cloverdale Unified	Sonoma	Jefferson Elementary	50/70656-00-001	01/03/22	\$	6,084,991	\$	6,084,991	01/02/24
Cloverdale Unified	Sonoma	Washington Middle	50/70656-00-002	01/04/22	\$	1,813,572	\$	-	01/02/24
South Pasadena Unified	Los Angeles	Arroyo Vista Elementary	50/65029-00-006	01/06/22	\$	464,094	\$	-	01/02/24
South Pasadena Unified	Los Angeles	Monterey Hills Elementary	50/65029-00-007	01/06/22	\$	928,014	\$	-	01/02/24
South Pasadena Unified	Los Angeles	Marengo Elementary	50/65029-00-008	01/06/22	\$	527,733	\$	-	01/02/24
Lodi Unified	San Joaquin	Lodi High	50/68585-00-030	01/07/22	\$	20,571,536	\$	-	01/02/24
Chula Vista Elementary	San Diego	Fahari L. Jeffers Elementary	50/68023-04-002	01/11/22	\$	13,795,399	\$	-	01/02/24
San Marcos Unified	San Diego	Richland Elementary	50/73791-00-021	01/20/22	\$	15,715,309	\$	-	01/02/24
Riverside Unified	Riverside	Alcott Elementary	50/67215-00-042	02/02/22	\$	3,792,255		-	02/01/24
Mountain Empire Unified	San Diego	Mountain Empire High	51/68213-00-001*	06/10/24	\$	2,844,574	\$ :	2,844,574	
Santa Monica Malibu Unified	Los Angeles	Muir Elementary (SMASH)	51/64980-00-002	06/24/24	\$	11,778,230	\$	-	
Gilroy Unified	Santa Clara	Gilroy Prep	54/69484-00-003	07/17/24	\$	1,421,480	\$	-	
Gilroy Unified	Santa Clara	Gilroy Prep	54/69484-00-004	07/17/24	\$	918,590	\$	-	
San Bernardino City Unified	San Bernardino	Pacific High	51/67876-00-003*	07/30/24	\$	5,778,953		-	
Los Angeles Unified	Los Angeles	Grant (Ulysses S.) Sr. High	51/64733-00-009*	09/30/24	\$	20,172,999		-	
Los Angeles Unified	Los Angeles	Grant (Ulysses S.) Sr. High	51/64733-00-010*	09/30/24	\$	18,099,067		-	
Los Angeles Unified	Los Angeles	Grant (Ulysses S.) Sr. High	51/64733-00-011*	09/30/24	\$	16,544,954	\$	-	
Los Angeles Unified	Los Angeles	Grant (Ulysses S.) Sr. High	51/64733-00-012*	09/30/24	\$	17,280,365	\$	-	
Los Angeles Unified	Los Angeles	Grant (Ulysses S.) Sr. High	51/64733-00-013*	09/30/24	\$	17,497,177		-	
Los Angeles Unified	Los Angeles	Jefferson (Thomas) Sr. High	51/64733-13-001*	10/21/24	\$	24,737,407	\$	-	
Los Angeles Unified	Los Angeles	Jefferson (Thomas) Sr. High	51/64733-13-002*	10/21/24	\$	21,100,872	\$	-	
Los Angeles Unified	Los Angeles	Jefferson (Thomas) Sr. High	51/64733-13-003*	10/21/24	\$	19,213,187		-	
Los Angeles Unified	Los Angeles	Jefferson (Thomas) Sr. High	51/64733-13-004*	10/21/24	\$	22,706,511	\$	-	
Los Angeles Unified	Los Angeles	Sherman Oaks Center For Enriched Studies	51/64733-00-014*	10/29/24	\$	17,864,472		-	
					\$	303,351,454	\$	8,929,565	
				•		Total	\$ 312	2,281,019	İ

NEW CONSTRUCTION FUNDING SUB-TOTALS	\$ 85,392,616	\$ 6,084,991
NEW CONSTRUCTION FACILITY HARDSHIP - NON SEISMIC	\$ 11,778,230	
NEW CONSTRUCTION FUNDING TOTAL		\$ 103,255,837
NEW CONSTRUCTION FACILITY HARDSHIP - SEISMIC	\$ 203,840,538	\$ 2,844,574
CHARTER SCHOOLS	\$ 2,340,070	\$ -

- (a) Represents estimated state share of project including excessive cost grants. Amounts shown have not been reviewed by OPSC for compliance with all School Facility Program requirements.
- (b) Represents estimated financial hardship. Amounts shown have not been reviewed by OPSC for compliance with all School Facility Program requirements.
- \*Facility Hardship project requesting Seismic Mitigation Program funding.
- \*\* School districts have been notified that the Office of Public School Construction will begin processing the district's application in the near future.
- \*\*\* Estimated State Grant is equal to the estimated State Share at the time the application was submitted.

## Modernization School Facilities Program - Workload as of October 31, 2024 -

			Application	OPSC Date	1	stimated State		ancial	Notification
District	County	Site Name	Number	Received		Grant (a)***	Hards	ship (b)	Occurred**
Central Union Elementary	Kings	Neutra Elementary	57/63883-00-002	10/22/24	\$			2,177,356	
San Juan Unified	Sacramento	John Barrett Middle	57/67447-00-071	09/03/21	\$	4,012,081		-	11/02/23
Val Verde Unified	Riverside	Victoriano Elementary	57/75242-00-009	09/23/21	\$	4,987,333		-	11/02/23
San Marcos Unified	San Diego	Richland Elementary	57/73791-00-011	10/12/21	\$	2,410,423		-	12/01/23
Santa Cruz City High	Santa Cruz	Santa Cruz High	57/69823-00-014	10/13/21	\$	1,097,306		-	12/01/23
Val Verde Unified	Riverside	Mary McLeod Bethune Elementary	57/75242-00-010	10/13/21	\$		\$	-	12/01/23
Val Verde Unified	Riverside	El Potrero Elementary	57/75242-00-011	10/14/21	\$		\$	-	12/01/23
San Bernardino City Unified	San Bernardino	Del Rosa Elementary	57/67876-00-115	10/15/21	\$		\$	-	12/01/23
San Bernardino City Unified	San Bernardino	Warm Springs Elementary	57/67876-00-116	10/15/21	\$	4,811,962		-	12/01/23
Windsor Unified	Sonoma	Mattie Washburn Elementary	57/75358-00-005	10/20/21	\$		\$	-	12/01/23
Lowell Joint	Los Angeles	Jordan Elementary	57/64766-00-004	10/26/21	\$	2,685,245	\$	-	12/01/23
Sutter Union High	Sutter	Sutter High	57/71449-00-003	10/27/21	\$		\$	783,554	12/01/23
Los Angeles Unified	Los Angeles	Sherman Oaks Center for Enriched Studies	57/64733-00-736	10/29/21	\$	15,234,395		-	12/01/23
Buellton Union Elementary	Santa Barbara	Oak Valley Elementary	57/69138-00-003	11/01/21	\$		\$	-	08/01/23
Vallejo City Unified	Solano	Highland Elementary	57/70581-00-021	11/02/21	\$	1,406,709		-	12/01/23
Vallejo City Unified	Solano	Vallejo High	57/70581-00-022	11/02/21	\$	7,334,265		-	12/01/23
Compton Unified	Los Angeles	Compton High	57/73437-01-044	11/09/21	\$	11,859,646		-	12/01/23
Thermalito Union Elementary	Butte	Poplar Avenue Elementary	57/61549-00-007	11/15/21	\$	2,145,740		-	12/01/23
Los Angeles Unified	Los Angeles	Theodore Roosevelt Senior High	57/64733-05-019	11/15/21	\$	26,510,715	\$	-	12/01/23
San Bernardino City Unified	San Bernardino	Rio Vista Elementary	57/67876-00-117	11/15/21	\$	1,706,152		-	12/01/23
San Bernardino City Unified	San Bernardino	Barton Elementary	57/67876-00-118	11/15/21	\$		\$	-	12/01/23
San Bernardino City Unified	San Bernardino	Cole Elementary	57/67876-00-119	11/15/21	\$	312,681	\$	-	12/01/23
San Juan Unified	Sacramento	Arden Middle	57/67447-00-072	11/17/21	\$	5,618,883	\$	-	12/01/23
Pittsburg Unified	Contra Costa	Willow Cove Elementary	57/61788-00-012	12/07/21	\$	3,407,170		-	12/01/23
San Diego Unified	San Diego	La Jolla Elementary	57/68338-00-270	12/09/21	\$		\$	-	12/01/23
San Diego Unified	San Diego	Clairemont Canyons Academy	57/68338-00-271	12/09/21	\$		\$	-	12/01/23
San Diego Unified	San Diego	Spreckels Elementary	57/68338-00-272	12/10/21	\$		\$	-	12/01/23
Glendale Unified	Los Angeles	Benjamin Franklin Elementary	57/64568-00-050	12/17/21	\$	2,693,602	\$	-	12/01/23
San Juan Unified	Sacramento	Greer Elementary	57/67447-00-073	12/17/21	\$		\$	-	12/01/23
San Juan Unified	Sacramento	Sylvan Middle	57/67447-00-074	12/17/21	\$	3,421,146		-	12/01/23
Hermosa Beach City Elementary	Los Angeles	Hermosa Valley Elementary	57/64600-00-011	12/20/21	\$	1,407,337		-	01/02/24
Long Beach Unified	Los Angeles	Fremont Elementary	57/64725-00-048	12/20/21	\$	3,811,046		-	01/02/24
Stockton Unified	San Joaquin	Montezuma Elementary	57/68676-00-043	12/20/21	\$	3,941,683		-	01/02/24
Snowline Joint Unified	San Bernardino	Serrano High	57/73957-00-002	12/20/21	\$	26,786,772	\$	-	01/02/24
Los Angeles Unified	Los Angeles	Pio Pico Middle	57/64733-00-737	12/23/21	\$	3,881,973	\$	-	01/02/24
Los Angeles Unified	Los Angeles	Los Angeles Polytechnic High	57/64733-38-024	12/23/21	\$	18,394,736		-	01/02/24
Hanford Joint Union High	Kings	Hanford West High	57/63925-00-006	01/03/22	\$	6,324,560	\$	-	01/02/24
Hanford Joint Union High	Kings	Hanford High	57/63925-00-007	01/03/22	\$		\$	-	01/02/24
Cloverdale Unified	Sonoma	Jefferson Elementary	57/70656-00-004	01/03/22	\$	226,175	\$	150,783	01/02/24
San Juan Unified	Sacramento	Dyer-Kelly Elementary	57/67447-00-075	01/04/22	\$		\$	-	01/02/24
South Pasadena Unified	Los Angeles	Arroyo Vista Elementary	57/65029-00-007	01/06/22	\$	2,037,319	\$	-	01/02/24
South Pasadena Unified	Los Angeles	Monterey Hills Elementary	57/65029-00-008	01/06/22	\$		\$	-	01/02/24
South Pasadena Unified	Los Angeles	Marengo Elementary	57/65029-00-009	01/06/22	\$	1,300,812	\$	-	01/02/24
Santa Monica-Malibu Unified	Los Angeles	Santa Monica High	57/64980-00-024	01/07/22	\$	2,263,976		-	01/02/24
Lodi Unified	San Joaquin	Lodi High	57/68585-00-020	01/07/22	\$	12,701,506		-	01/02/24
Santa Monica-Malibu Unified	Los Angeles	Malibu Elementary	57/64980-00-025	01/10/22	\$	211,730		-	01/02/24
Santa Monica-Malibu Unified	Los Angeles	Roosevelt Elementary	57/64980-00-026	01/10/22		253,045		-	01/02/24
San Juan Unified	Sacramento	Del Campo High	57/67447-00-076	01/11/22	\$	1,718,782	\$	-	01/02/24

### Modernization School Facilities Program

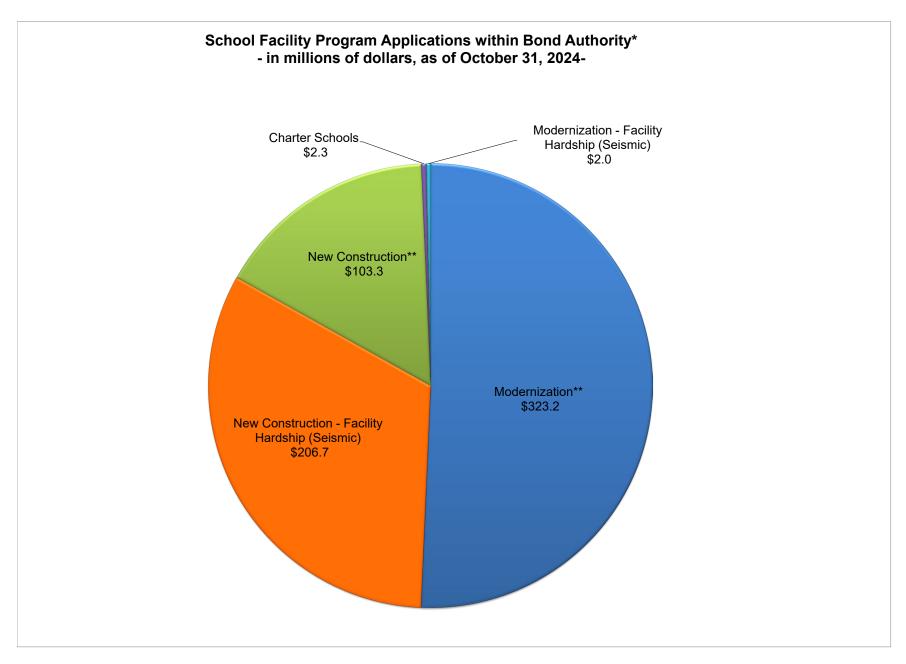
- Workload as of October 31, 2024 -

District			Application	OPSC Date	Estimated State	Financial	Notification
DISTRICT	County	Site Name	Number	Received	Grant (a)***	Hardship (b)	Occurred**
Vacaville Unified	Solano	Willis Jepson Middle	57/70573-00-018	01/12/22	\$ 2,510,040	\$ -	01/02/24
Lucia Mar Unified	San Luis Obispo	Dana Elementary	57/68759-00-020	01/13/22	\$ 1,545,027	\$ -	01/02/24
San Francisco Unified	San Francisco	Marina Middle	57/68478-00-067	01/14/22	\$ 5,087,190	\$ -	01/02/24
Visalia Unified	Tulare	Green Acres Middle	57/72256-00-034	01/18/22	\$ 5,041,833	\$ -	01/02/24
Mendocino Unified	Mendocino	Mendocino High	57/65581-00-007	01/19/22	\$ 1,822,028	\$ -	01/02/24
Oakland Unified	Alameda	Fremont High	57/61259-00-072	01/20/22	\$ 13,081,284	\$ -	01/02/24
Fremont Union High	Santa Clara	Cupertino High	57/69468-00-017	01/25/22	\$ 2,883,779	\$ -	01/02/24
Fremont Union High	Santa Clara	Fremont High	57/69468-00-018	01/25/22	\$ 1,831,159	\$ -	01/02/24
Fremont Union High	Santa Clara	Monta Vista High	57/69468-00-019	01/25/22	\$ 824,211	\$ -	01/02/24
Lucia Mar Unified	San Luis Obispo	Branch Elementary	57/68759-00-021	01/26/22	\$ 1,198,935	\$ -	01/02/24
Lucia Mar Unified	San Luis Obispo	Shell Beach Elementary	57/68759-00-022	01/26/22	\$ 1,267,161	\$ -	01/02/24
Shiloh Elementary	Stanislaus	Shiloh Elementary	57/71274-00-002	01/26/22	\$ 692,087	\$ -	01/02/24
San Ramon Valley Unified	Contra Costa	San Ramon Valley High	57/61804-00-046	01/31/22	\$ 13,278,135	\$ -	01/02/24
Palm Springs Unified	Riverside	Palm Springs High	57/67173-00-013	02/01/22	\$ 20,529,661	\$ -	02/01/24
Santa Monica-Malibu Unified	Los Angeles	Will Rogers Elementary	57/64980-00-027	02/02/22	\$ 274,399	\$ -	02/01/24
Santa Monica-Malibu Unified	Los Angeles	John Adams Middle	57/64980-00-028	02/02/22	\$ 685,570	\$ -	02/01/24
Redlands Unified	San Bernardino	Lugonia Elementary	57/67843-00-017	02/02/22	\$ 402,314	\$ -	02/01/24
Redlands Unified	San Bernardino	Cope Middle	57/67843-00-018	02/02/22	\$ 1,076,784	\$ -	02/01/24
Redlands Unified	San Bernardino	Crafton Elementary	57/67843-00-019	02/02/22	\$ 508,135	\$ -	02/01/24
Redlands Unified	San Bernardino	Mentone Elementary	57/67843-00-020	02/02/22	\$ 1,361,431	\$ -	02/01/24
Pomona Unified	Los Angeles	Arroyo Elementary	57/64907-00-043	02/03/22	\$ 1,999,555	\$ -	02/01/24
Pacifica	San Mateo	Ocean Shore Elementary	57/68932-00-010	02/03/22	\$ 936,186	\$ -	02/01/24
Long Beach Unified	Los Angeles	Helen Keller Middle	57/64725-00-049	02/04/22	\$ 2,222,143	\$ -	02/01/24
Pomona Unified	Los Angeles	Ganesha High	57/64907-00-044	02/08/22	\$ 1,011,959	\$ -	02/01/24
Pomona Unified	Los Angeles	Garey High	57/64907-00-045	02/08/22	\$ 4,246,063	\$ -	02/01/24
Pomona Unified	Los Angeles	Alcott Elementary	57/64907-00-046	02/10/22	\$ 976,486	\$ -	02/01/24
Los Angeles Unified	Los Angeles	Venice Senior High	58/64733-00-005*	02/16/23	\$ 1,059,058	\$ -	
Los Angeles Unified	Los Angeles	Crenshaw Senior High	58/64733-00-006*	03/23/23	\$ 894,491	\$ -	
Cascade Union Elementary	Shasta	Meadow Lane Elementary	58/69914-00-001	07/26/24	\$ 750,241	\$ -	
Mammoth Unified	Mono	Mammoth High	58/73692-00-001	07/29/24	\$ 319,022	\$ -	
Junction Elementary	Siskiyou	Junction Elementary	58/70367-00-001	08/07/24	\$ 325,189	\$ 216,793	
Colton Joint Unified	San Bernardino	Grand Terrace High	58/67686-00-004	10/08/24	\$ 516,333	\$ -	
		·		-	\$ 321,867,928	\$ 3,328,486	
					Total	\$ 325,196,414	1

MODERNIZATION FUNDING SUBTOTALS	\$ 318,003,594	\$ 3,111,693
MODERNIZATION FACILITY HARDSHIP - NON SEISMIC	\$ 1,910,785	\$ 216,793
TOTAL MODERNIZATION FUNDING		\$ 323,242,865
MODERNIZATION FACILITY HARDSHIP - SEISMIC	\$ 1,953,549	\$ -

- (a) Represents estimated 60% state share of project including excessive cost grants. Sesimic Mitigation Program projects represents the estimated 50% state share of project. Amounts shown have not been reviewed by OPSC for compliance with all School Facility Program requirements.
- (b) Represents estimated financial hardship. Amounts shown have not been reviewed by OPSC for compliance with all School Facility Program requirements.
- \*Facility Hardship project requesting Seismic Mitigation Program funding.

<sup>\*\*</sup>School districts have been notified that the Office of Public School Construction will begin processing the district's application in the near future.



<sup>\*</sup>The projects on this report only represents completed applications that are awaiting Office of Public School Construction (OPSC) processing and scheduling to the State Allocation Board. It does not reflect the OPSC's complete workload or guarantee the project is within available bond authority.

This list includes future workload that is identified as:

<sup>\*\*</sup> Includes Facility Hardship Non-Seismic applications.

<sup>-</sup> Pending reflects workload that has been processed by OPSC but awaiting further information/documentation from the district.

<sup>-</sup> Reviewing reflects currently being processed by OPSC.

### **INFORMATION ITEM**

## SCHOOL FACILITY PROGRAM APPLICATIONS RECEIVED BEYOND BOND AUTHORITY LIST

(as of October 31, 2024)

The applications on this list represent School Facility Program (SFP) New Construction and Modernization projects in date order received that were received on or after February 11, 2022 through October 31, 2024. These applications have been received, but not reviewed, by the Office of Public School Construction (OPSC). This list is presented to the State Allocation Board for acknowledgement, but not approval pursuant to SFP Regulation Section 1859.95.1.

Published monthly in the SAB Agenda.

This report is also on the OPSC Website at: www.dgs.ca.gov/opsc

						Estimated
			Application	50-04 Date	Estimated State	Financial
District	County	Site Name	Number	Received	Grant (a)	Hardship (b)
Pleasanton Unified	Alameda	Lydiksen Elementary	50/75101-00-012	02/15/22		\$ -
Butteville Union Elementary	Siskiyou	Butteville Elementary	50/70201-00-003	02/13/22		\$ -
Natomas Unified	Sacramento	Northpointe Elementary	50/75283-00-028	03/11/22		\$ -
Corona-Norco Unified	Riverside	George Washington Elementary	50/67033-00-049	03/15/22		\$ -
Riverside Unified	Riverside	Fremont Elementary	50/67215-00-043	03/25/22	\$ 3,768,997	
Clovis Unified	Fresno	Dry Creek Elementary	50/62117-00-030	04/04/22	\$ 2,573,050	
Irvine Unified	Orange	Oak Creek Elementary	50/73650-00-052	04/04/22	\$ 469,128	
Marysville Joint Unified	Yuba	Arboga Elementary	50/72736-00-032	04/07/22		\$ -
Standard Elementary	Kern	Highland Elementary	50/63792-00-004	04/07/22		\$ -
Standard Elementary	Kern	Wingland Elementary	50/63792-00-005	04/27/22		\$ -
Elk Grove Unified	Sacramento	Miwok Village	50/67314-00-052	05/04/22		\$ -
Etiwanda Elementary	San Bernardino	Grapeland Elementary	50/67702-00-019	05/04/22		\$ -
McFarland Unified	Kern	McFarland High School Early College	50/73908-00-012	05/06/22		\$ -
				05/10/22		
Robla Elementary	Sacramento	Bell Avenue Elementary	50/67421-00-004		\$ 3,708,068	
Pittsburg Unified	Contra Costa	Los Medanos Elementary	50/61788-00-012	05/16/22	\$ 1,793,322	
Corcoran Joint Unified	Kings	Corcoran High	50/63891-00-003	05/25/22	\$ 3,569,653	
Fresno Unified	Fresno	Juan Felipe Herrera Elementary	50/62166-00-033	05/26/22		\$ -
Edison Elementary	Kern	Orangewood Elementary	50/63438-00-003	06/09/22		\$ 877,380
Manteca Unified	San Joaquin	French Camp Elementary	50/68593-00-028	06/13/22		\$ -
Paradise Unified	Butte	Paradise Senior High	50/61531-00-003	06/14/22		\$ -
San Bernardino City Unified	San Bernardino	Paakuma K-8	50/67876-00-087	06/14/22	. , ,	\$ -
Center Joint Unified	Sacramento	Rex Fortune Elementary	50/73973-00-004	06/17/22	\$ 13,713,610	
Firebaugh-Las Deltas Unified	Fresno	Arthur E. Mills Intermediate	50/73809-00-006	06/22/22	\$ 1,256,925	
Hilmar Unified	Merced	Hilmar Elementary	50/65698-00-006	06/29/22		\$ -
Beaumont Unified	Riverside	Beaumont Senior High	50/66993-00-023	06/29/22	\$ 10,420,773	
Patterson Joint Unified	Stanislaus	Patterson High	50/71217-00-012	06/29/22		\$ -
Plumas Lake Elementary	Yuba	Rio Del Oro Elementary	50/72744-00-004	07/20/22	\$ 962,762	
Plumas Lake Elementary	Yuba	Cobblestone Elementary	50/72744-00-005	07/20/22		\$ -
Santa Clara Unified	Santa Clara	Kathleen MacDonald High	50/69674-00-003	07/21/22		\$ -
Patterson Joint Unified	Stanislaus	Apricot Valley Elementary	50/71217-00-013	07/22/22	\$ 1,826,140	\$ -
Patterson Joint Unified	Stanislaus	Las Palmas Elementary	50/71217-00-014	07/22/22	\$ 2,134,604	\$ -
Sundale Union Elementary	Tulare	Sundale Elementary	50/72173-00-007	07/22/22	\$ 4,522,384	\$ 4,522,384
Jurupa Unified	Riverside	Del Sol Academy	50/67090-00-019	07/26/22	\$ 2,615,669	\$ -
Greenfield Union	Kern	Crescent Elementary	50/63503-00-014	07/27/22	\$ 16,697,641	\$ 16,697,641
Banta Elementary	San Joaquin	EPIC Academy	50/68486-00-005	07/29/22	\$ 23,721,425	\$ -
Lodi Unified	San Joaquin	Clyde W. Needham Elementary	50/68585-00-031	07/31/22	\$ 5,871,784	
San Benito High	San Benito	San Benito High	50/67538-00-004	08/09/22	\$ 929,349	
Del Mar Union Elementary	San Diego	Pacific Sky Elementary	50/68056-00-005	08/09/22	\$ 29,146,296	
Milpitas Unified	Santa Clara	Mabel Mattos Elementary	50/73387-00-002	08/09/22	\$ 9,037,821	
Imperial County Office of Education	Imperial	Imperial Valley Center	50/10132-03-009	08/11/22	\$ 889,058	
Fresno Unified	Fresno	Ewing Elementary	50/62166-00-034	08/12/22	\$ 2,576,321	
Los Alamitos Unified	Orange	Los Alamitos High	50/73924-00-007	08/12/22	\$ 1,573,276	
Sanger Unified	Fresno	Lincoln Elementary	50/62414-00-032	08/15/22	\$ 1,107,227	

		Towicagea Applications (Acceived Fast Existing /				Estimated
			Application	50-04 Date	Estimated State	Financial
District	County	Site Name	Number	Received	Grant (a)	Hardship (b)
Sanger Unified	Fresno	Lone Star Elementary	50/62414-00-033	08/15/22	\$ 1,160,842	
Sanger Unified	Fresno	Centerville Elementary	50/62414-00-033	08/15/22	\$ 1,499,177	
Tulare City	Tulare	Mulcahy Middle	50/72231-00-007	08/15/22	\$ 2,176,943	
Fremont Unified	Alameda	Centerville Junior High	50/61176-07-001	08/16/22	\$ 11,130,087	
Fremont Unified	Alameda	William Hopkins Junior High	50/61176-07-002	08/16/22	\$ 7,048,216	
Vacaville Unified	Solano	Buckingham Collegiate Charter Academy	50/70573-00-003	08/16/22	\$ 4,713,697	
Sanger Unified	Fresno	Sanger Educational Complex	50/62414-00-035	08/17/22	\$ 27,665,415	
Greenfield Union	Kern	Crescent Elementary	50/63503-00-018	08/17/22	\$ 5,124,000	
Hayward Unified	Alameda	Winton Middle	50/61192-00-001	08/26/22	\$ 687,147	
Porterville Unified	Tulare	West Putnam Elementary	50/75523-00-012	09/23/22	\$ 7,808,353	
Pleasanton Unified	Alameda	Thomas S. Hart Middle	50/75101-00-013	10/03/22	\$ 2,974,786	
Liberty Union High	Contra Costa	Liberty High	50/61721-00-010	11/16/22	\$ 5,887,612	
Lamont Elementary	Kern	Myrtle Avenue Elementary	50/63560-00-002	11/10/22	\$ 4,358,375	
Lamont Elementary	Kern	Lamont Elementary	50/63560-00-003	11/21/22		
Lamont Elementary	Kern	Alicante Avenue Elementary	50/63560-00-004	11/21/22		
San Bernardino City Unified	San Bernardino	Indian Springs High	50/67876-00-088	12/01/22	\$ 2,125,625 \$ 540,567	
Jefferson Elementary				12/01/22		
Lammersville Joint Unified	San Joaquin	Coral Hollow Elementary	50/68544-00-006	12/09/22		
San Juan Unified	San Joaquin Sacramento	Evelyn Costa Elementary  Earl Legette Elementary	50/76760-00-010			
			50/67447-00-003	01/09/23	\$ 4,050,597	
Brentwood Union Elementary	Contra Costa	William B. Bristow Middle	50/61655-00-014	01/26/23	\$ 10,030,671	
Hemet Unified	Riverside	Little Lake Elementary	50/67082-00-018	01/27/23	\$ 1,898,820	
San Juan Unified	Sacramento	Starr King K-8	50/67447-00-004	02/08/23	\$ 2,458,433	
Dublin Unified	Alameda	Emerald High	50/75093-00-015	02/09/23	\$ 59,893,861	
Templeton Unified	San Luis Obispo	Templeton Middle	50/68841-00-003	02/10/23	\$ 342,643	
Menifee Union Elementary	Riverside	Chester W. Morrison Elementary	50/67116-00-019	02/15/23	\$ 2,055,701	
Menifee Union Elementary	Riverside	Evans Ranch Elementary	50/67116-00-020	02/15/23	\$ 3,200,446	
Menifee Union Elementary	Riverside	Harvest Hill STEAM Academy	50/67116-00-021	02/15/23	\$ 2,802,167	
Menifee Union Elementary	Riverside	Southshore Elementary	50/67116-00-022	02/15/23	\$ 3,020,750	
Menifee Union Elementary	Riverside	Taawila Elementary	50/67116-00-023	02/15/23	\$ 2,041,333	
Ventura County Office of Education	Ventura	Gateway Community	50/10561-00-004	02/21/23	\$ 9,970,488	
San Benito High	San Benito	Hollister High	50/67538-00-005	02/24/23	\$ 5,382,725	
Martinez Unified	Contra Costa	John Swett Elementary	50/61739-00-006	02/27/23	\$ 11,343,679	
San Marcos Unified	San Diego	Double Peak	50/73791-00-022	02/27/23	\$ 2,294,128	
Kerman Unified	Fresno	New Elementary	50/73999-00-010	03/06/23	\$ 20,195,769	
Riverside Unified	Riverside	Longfellow Elementary	50/67215-00-044	03/13/23	\$ 6,185,370	
Walnut Valley Unified	Los Angeles	Walnut Elementary	50/73460-00-014	04/05/23	\$ 2,097,761	
El Segundo Unified	Los Angeles	El Segundo Middle	50/64535-00-001	04/14/23	\$ 11,957,476	
Capistrano Unified	Orange	Rienda Elementary	50/66464-00-026	04/18/23	\$ 58,390,961	
Modesto City Elementary	Stanislaus	Tuolumne Elementary	50/71167-00-001	04/18/23	\$ 1,414,214	\$ -
Santa Maria Joint Union High	Santa Barbara	Santa Maria High	50/69310-00-009	04/24/23	\$ 20,800,489	\$ -
Encinitas Union Elementary	San Diego	Flora Vista Elementary	50/68080-00-002	04/28/23	\$ 1,174,480	\$ -
Jurupa Unified	Riverside	Troth Street Elementary	50/67090-00-020	05/03/23	\$ 7,241,504	\$ -
Twin Rivers Unified	Sacramento	Northlake Elementary	50/76505-04-001	05/10/23	\$ 32,389,035	\$ -

						Estimated
			Application	50-04 Date	Estimated State	Financial
District	County	Site Name	Number	Received	Grant (a)	Hardship (b)
Walnut Valley Unified	Los Angeles	Walnut High	50/73460-00-015	05/12/23		\$ -
Buellton Union Elementary	Santa Barbara	Oak Valley Elementary	50/69138-00-003	05/17/23	\$ 1,018,185	
Patterson Joint Unified	Stanislaus	Patterson High	50/71217-00-015	06/12/23		\$ -
Hemet Unified	Riverside	Ramona Elementary	50/67082-00-019	06/23/23		\$ -
Sanger Unified	Fresno	Centerville Elementary	50/62414-00-036	07/18/23	\$ 842,358	
Oxnard Union High	Ventura	Del Sol High	50/72546-00-002	07/20/23	\$ 73,674,294	
Sanger Unified	Fresno	Lone Star Elementary	50/62414-00-037	08/04/23		\$ -
Sanger Unified	Fresno	Lincoln Elementary	50/62414-00-038	08/04/23		\$ -
Sanger Unified	Fresno	John S. Wash Elementary	50/62414-00-039	08/04/23		\$ -
Coachella Valley Unified	Riverside	Northshore Elementary	50/73676-00-001	08/04/23	\$ 19,738,249	· · · · · · · · · · · · · · · · · · ·
Willows Unified	Glenn	Willows Intermediate	50/62661-00-002	08/08/23	\$ 2,052,131	
Moreno Valley Unified	Riverside	Moreno Elementary	50/67124-00-005	08/08/23		\$ -
Palo Alto Unified	Santa Clara	Ellen Fletcher Middle	50/69641-00-004	08/08/23		\$ -
Palo Alto Unified	Santa Clara	Palo Verde Elementary	50/69641-00-005	08/08/23	\$ 1,364,097	·
Lake Elsinore Unified	Riverside	Railroad Canyon Elementary	50/75176-00-023	08/08/23	\$ 3,068,859	
Menifee Union Elementary	Riverside	Kathryn Newport Middle	50/67116-00-024	08/09/23		\$ -
Romoland Elementary	Riverside	Harvest Valley Elementary	50/67231-00-004	08/09/23	\$ 1,343,997	
Atwater Elementary	Merced	Juniper Elementary	50/65631-00-006	08/10/23		\$ -
Hemet Unified	Riverside	Harmony Elementary	50/67082-00-020	08/11/23	\$ 1,615,252	
Hemet Unified	Riverside	McSweeny Elementary	50/67082-00-021	08/11/23	\$ 1,795,969	\$ -
Temecula Valley Unified	Riverside	Summit Academy	50/75192-00-041	08/11/23		\$ -
Rio Bravo-Greeley Union Elementary	Kern	Rio Bravo Elementary	50/73544-00-004	08/22/23	\$ 925,224	•
Rio Bravo-Greeley Union Elementary	Kern	Rio Bravo-Greeley Elementary	50/73544-00-005	08/22/23	\$ 467,500	
Fowler Unified	Fresno	Fowler High	50/62158-00-003	08/31/23	\$ 2,500,103	
Greenfield Union Elementary	Monterey	Mary Chapa Academy	50/66035-00-004	09/20/23		\$ 2,086,451
Central Unified	Fresno	Shields and Brawley Elementary	50/73965-00-020	11/15/23		\$ -
Fallbrook Union High	San Diego	Fallbrook High	50/68122-00-001	11/27/23	\$ 3,319,592	<u> </u>
Sulphur Springs Union	Los Angeles	Pinetree Community Elementary	50/65045-00-012	12/07/23		\$ -
Millville Elementary	Shasta	Millville Elementary	50/70052-00-003	12/08/23		\$ 728,813
Alhambra Unified	Los Angeles	Garfield Elementary	50/75713-00-015	12/12/23	\$ 7,232,733	
Tehama County Department of Education	Tehama	Gerber Elementary	50/10520-00-004	12/15/23	\$ 404,199	
Roseville City Elementary	Placer	Creekview Elementary	50/66910-00-017	12/22/23	\$ 16,921,411	
Irvine Unified	Orange	Loma Ridge Elementary	50/73650-00-053	12/27/23	\$ 3,511,349	
Chowchilla Union High	Madera	Gateway High	50/65201-00-005	01/11/24		\$ -
Delphic Elementary	Siskiyou	Delphic Elementary	50/70227-00-001	01/16/24		\$ 41,556
Flournoy Union Elementary	Tehama	Flournoy Elementary	50/71530-00-002	01/22/24	\$ 28,769	
San Jacinto Unified	Riverside	Rose Salgado Elementary	50/67249-00-018	01/24/24	\$ 17,206,174	
Riverside Unified	Riverside	John W. North High	50/67215-00-045	01/25/24	\$ 5,420,683	
Corona-Norco Unified	Riverside	Victress Bower School for Exceptional Students	50/67033-00-050	01/29/24	\$ 1,110,239	
Waterford Unified	Stanislaus	Waterford High	50/75572-00-002	02/05/24	\$ 1,340,990	
Desert Sands Unified	Riverside	James Earl Carter Elementary	50/67058-00-028	02/07/24	\$ 5,200,767	
Riverside Unified	Riverside	Riverside Adult	50/67215-00-046	02/08/24	\$ 3,595,042	
Manteca Unified	San Joaquin	New Haven Elementary	50/68593-00-029	02/13/24	\$ 5,077,397	

District							Estimated
Banta Unified				Application	50-04 Date	Estimated State	Financial
Tamecula Valley Unified							Hardship (b)
Manteca Unified							<u> </u>
Ukiah Unfiled							
Ukiah Unified	Manteca Unified						
Folsom-Cordova Unified	Ukiah Unified			50/65615-00-002			
Ducor Union Elementary							
Riverside Unified   Riverside   Casa Blanca Elementary   50067215-00-047   04/11/24   \$ 18,019,501   \$   \$   \$   \$   \$   \$   \$   \$   \$	Folsom-Cordova Unified	Sacramento		50/67330-21-013			
Central Unified	Ducor Union Elementary	Tulare		50/71894-00-003		\$ 247,767	\$ 247,767
Semitropic Elementary	Riverside Unified	Riverside					\$ -
Gridley   Unified   Butte   Gridley   High   50/75507-00-001   04/16/24   \$ 1,258,208   \$ 1.0   Durham Unified   Butte   Durham Intermediate   50/61432-00-001   04/17/24   \$ 1,917,569   \$ 1.0   Durham Unified   Surface   Sur	Central Unified	Fresno	Justin Garza High	50/73965-00-021	04/12/24	\$ 3,555,465	\$ -
Durham Intermediate   S0/61432-00-001   04/17/24   \$ 1,917,569   \$ 1.7 Tulare City   Tulare City   Tulare Pleasant Elementary   50/72231-00-010   04/17/24   \$ 2,878,091   \$ 1.7 Tulare City   Tulare City   Tulare City   Greenfield Middle   50/63503-00-019   04/26/24   \$ 10,595,394   \$ 1.7 Tulare City   \$ 2,878,091   \$ 1.7 Tulare City   \$ 2,978,091   \$ 1.7 Tulare City   \$ 2,978,091   \$ 1.7 Tulare City   \$ 2,978,091   \$ 1.7 Tulare City   \$ 2,978,093   \$ 1.7 Tulare City   \$ 2,780,938   \$ 1.7 Tulare City   \$ 1.7	Semitropic Elementary	Kern	Semitropic Elementary	50/63768-00-002	04/15/24	\$ 90,067	\$ -
Tulare City Greenfield Union Kern Greenfield Middle 50/63503-00-019 04/17/24 \$ 2,878,091 \$ Corenfield Union Kern Greenfield Middle 50/63503-00-019 04/26/24 \$ 10,595,394 \$ Corenfield Middle 50/63503-00-019 04/26/24 \$ 10,595,394 \$ Corenfield Middle 50/6760-00-011 05/06/24 \$ 10,595,394 \$ Corenfield Middle 50/6760-00-011 05/06/24 \$ 10,333,993 \$ Corenfield Middle 50/6760-00-011 05/06/24 \$ 10,333,993 \$ Corenfield Middle 50/6760-00-011 05/06/24 \$ 10,333,993 \$ Corenfield Middle 50/6760-00-01 05/10/24 \$ 2,276,938 \$ Corenfield Middle 50/6760-00-00 05/10/24 \$ 2,276,938 \$ Corenfield Middle 50/6760-00-00 05/10/24 \$ 2,2770 \$ Corenfield Middle 50/6760-00-00 05/10/24 \$ 2,331,923 \$ Corenfield Middle 50/6760-00-0	Gridley Unified	Butte	Gridley High	50/75507-00-001	04/16/24	\$ 1,258,308	\$ -
Greenfield Union	Durham Unified	Butte	Durham Intermediate	50/61432-00-001	04/17/24	\$ 1,917,569	\$ -
Lammersville Joint Unified	Tulare City	Tulare	Pleasant Elementary	50/72231-00-010	04/17/24	\$ 2,878,091	\$ -
Pacific Elementary	Greenfield Union	Kern	Greenfield Middle	50/63503-00-019	04/26/24	\$ 10,595,394	\$ -
Pacific Elementary	Lammersville Joint Unified	San Joaquin	Mountain House High	50/76760-00-011	05/06/24	\$ 10,333,993	\$ -
Cutter-Orosi Joint Unified         Tulare         Orosi High         50/71860-00-007         05/13/24         \$ 2,780,938         \$ 2,780,938           Ukiah Unified         Mendocino         Oak Manor Elementary         50/65615-00-004         05/14/24         \$ 1,365,687         \$ -           Taft City         Kern         Jefferson Elementary         50/63719-00-002         05/23/24         \$ 752,723         \$ 752,723           Pond Union Elementary         Kern         Pond Elementary         50/63719-00-002         05/23/24         \$ 752,723         \$ 752,723           Capistrano Unified         Orange         Esencia K-8         50/66464-00-027         05/30/24         \$ 2,830,802         \$ 5           Fairfield-Suisun Unified         Solano         Mary Bird Early Childhood Education Center         50/76540-00-024         06/10/24         \$ 2,331,923         \$ -           Weaver Union         Merced         Pioneer Elementary         50/65862-00-003         07/22/24         \$ 70,726         \$ -           Weaver Union         Merced         Pioneer Elementary         50/65862-00-004         07/22/24         \$ 70,726         \$ -           Weaver Union         Merced         Farmdale Elementary         50/65862-00-000         07/22/24         \$ 88,407         \$ -           Weave	Pacific Elementary			50/69781-00-001	05/10/24	\$ 991,010	\$ 991,010
Taft City         Kern         Jefferson Elementary         50/63800-00-001         05/17/24         \$ 2,872,170         \$ - Pod Union Elementary           Pond Union Elementary         Kern         Pond Elementary         50/6379-00-002         05/23/24         \$ 752,723         \$ 752,723           Capistrano Unified         Orange         Esencia K-8         50/66464-00-027         05/30/24         \$ 2,830,802         \$ - Pod 16/10/24           Brentwood Union Elementary         Contra Costa         Isaac Montanez Elementary (New Middle #4)         50/61655-00-012         06/07/24         \$ 24,314,465         \$ - Pod 16/10/24         \$ 24,314,465         \$ 24,314,465         \$ 24,314,465         \$ 24,314,465         \$ 24,314,465         \$ 24,314,465         \$ 24,314,465         \$ 24,314,465         \$ 24,314,465         \$ 24,314,465         \$ 24,314		Tulare	Orosi High	50/71860-00-007	05/13/24		
Fond Union Elementary	Ukiah Unified	Mendocino	Oak Manor Elementary	50/65615-00-004	05/14/24	\$ 1,365,687	\$ -
Capistrano Unified	Taft City	Kern	Jefferson Elementary	50/63800-00-001	05/17/24	\$ 2,872,170	\$ -
Capistrano Unified	Pond Union Elementary	Kern	Pond Elementary	50/63719-00-002	05/23/24	\$ 752,723	\$ 752,723
Fairfield-Suisun Unified   Solano   Mary Bird Early Childhood Education Center   50/70540-00-034   06/10/24   \$ 2,331,923   \$ -	Capistrano Unified	Orange	Esencia K-8	50/66464-00-027	05/30/24	\$ 2,830,802	\$ -
Fairfield-Suisun Unified   Solano   Mary Bird Early Childhood Education Center   50/70540-00-034   06/10/24   \$ 2,331,923   \$ -	Brentwood Union Elementary	Contra Costa	Isaac Montanez Elementary (New Middle #4)	50/61655-00-012	06/07/24	\$ 24,314,465	\$ -
Weaver Union         Merced         Pioneer Elementary         50/65862-00-003         07/22/24         \$ 106,152         \$           Weaver Union         Merced         Pioneer Elementary         50/65862-00-004         07/22/24         \$ 70,726         \$           Weaver Union         Merced         Pioneer Elementary         50/65862-00-005         07/22/24         \$ 70,726         \$           Weaver Union         Merced         Farmdale Elementary         50/65862-00-007         07/22/24         \$ 88,407         \$           Weaver Union         Merced         Farmdale Elementary         50/65862-00-007         07/22/24         \$ 88,407         \$           Weaver Union         Merced         Farmdale Elementary         50/65862-00-007         07/22/24         \$ 88,407         \$           Weaver Union         Merced         Farmdale Elementary         50/65862-00-008         07/22/24         \$ 88,407         \$           Weaver Union         Merced         Farmdale Elementary         50/65862-00-008         07/22/24         \$ 88,407         \$           Weaver Union         Merced         Farmdale Elementary         50/65862-00-000         07/24/24         \$ 88,407         \$           Weaver Union         Merced         Farmdale Elementary         50/66082	Fairfield-Suisun Unified	Solano		50/70540-00-034	06/10/24		
Weaver Union         Merced         Pioneer Elementary         50/65862-00-004         07/22/24         \$ 70,726         \$           Weaver Union         Merced         Pioneer Elementary         50/65862-00-005         07/22/24         \$ 70,726         \$           Weaver Union         Merced         Farmdale Elementary         50/65862-00-006         07/22/24         \$ 88,407         \$           Weaver Union         Merced         Farmdale Elementary         50/65862-00-008         07/22/24         \$ 88,407         \$           Weaver Union         Merced         Farmdale Elementary         50/65862-00-008         07/22/24         \$ 88,407         \$           Weaver Union         Merced         Farmdale Elementary         50/65862-00-008         07/22/24         \$ 88,407         \$           Weaver Union         Merced         Farmdale Elementary         50/65862-00-008         07/22/24         \$ 88,407         \$           Weaver Union         Merced         Farmdale Elementary         50/65862-00-008         07/22/24         \$ 88,407         \$           Weaver Union         Merced         Farmdale Elementary         50/66092-00-001         07/22/24         \$ 88,407         \$           Weaver Union         Merced         Farmdale Elementary         50/67082	Weaver Union	Merced		50/65862-00-003	07/22/24	\$ 106,152	\$ -
Weaver Union         Merced         Farmdale Elementary         50/65862-00-006         07/22/24         \$ 88,407         \$ -           Weaver Union         Merced         Farmdale Elementary         50/65862-00-007         07/22/24         \$ 88,407         \$ -           Weaver Union         Merced         Farmdale Elementary         50/65862-00-008         07/22/24         \$ 88,407         \$ -           Weaver Union         Merced         Farmdale Elementary         50/65862-00-008         07/22/24         \$ 88,407         \$ -           Weaver Union         Merced         Farmdale Elementary         50/65862-00-008         07/22/24         \$ 88,407         \$ -           Weaver Union         Merced         Farmdale Elementary         50/65862-00-008         07/22/24         \$ 88,407         \$ -           Weaver Union         Monterey         George C. Marshall Elementary         50/66092-00-001         07/32/24         \$ 499,185         \$ -           Cornar Oracla         Alameda         Emerald High         50/67033-00-016         07/30/24         \$ 29,00,534         \$ -           Corona-Norco Unified         Riverside         Hemet Dual Language Academy         50/67082-00-022         08/01/24         \$ 1,923,761         \$ -           Jefferson Union High         San Mate	Weaver Union			50/65862-00-004	07/22/24		\$ -
Weaver Union         Merced         Farmdale Elementary         50/65862-00-006         07/22/24         \$ 88,407         \$ -           Weaver Union         Merced         Farmdale Elementary         50/65862-00-007         07/22/24         \$ 88,407         \$ -           Weaver Union         Merced         Farmdale Elementary         50/65862-00-008         07/22/24         \$ 88,407         \$ -           Weaver Union         Merced         Farmdale Elementary         50/65862-00-008         07/22/24         \$ 88,407         \$ -           Weaver Union         Merced         Farmdale Elementary         50/65862-00-008         07/22/24         \$ 88,407         \$ -           Weaver Union         Merced         Farmdale Elementary         50/65862-00-008         07/22/24         \$ 88,407         \$ -           Weaver Union         Monterey         George C. Marshall Elementary         50/66092-00-001         07/32/24         \$ 499,185         \$ -           Cornar Oracla         Alameda         Emerald High         50/67033-00-016         07/30/24         \$ 29,00,534         \$ -           Corona-Norco Unified         Riverside         Hemet Dual Language Academy         50/67082-00-022         08/01/24         \$ 1,923,761         \$ -           Jefferson Union High         San Mate		Merced					\$ -
Weaver Union         Merced         Farmdale Elementary         50/65862-00-007         07/22/24         \$ 88,407         \$ -           Weaver Union         Merced         Farmdale Elementary         50/65862-00-008         07/22/24         \$ 88,407         \$ -           Monterey Peninsula Unified         Monterey         George C. Marshall Elementary         50/66092-00-001         07/22/24         \$ 499,185         \$ -           Dublin Unified         Alameda         Emerald High         50/75093-00-016         07/30/24         \$ 28,700,534         \$ -           Corona-Norco Unified         Riverside         Highland Elementary         50/67033-00-051         07/31/24         \$ 3,200,202         \$ -           Hemet Unified         Riverside         Hemet Dual Language Academy         50/67082-00-022         08/01/24         \$ 1,923,761         \$ -           Jefferson Union High         San Mateo         Adult Education Division         50/68924-00-001         08/02/24         \$ 1,923,761         \$ -           Martinez Unified         Contra Costa         Morello Park Elementary         50/61739-00-007         08/03/24         \$ 1,954,676         \$ -           Hemet Unified         Riverside         Winchester Elementary         50/67082-00-023         08/05/24         \$ 3,846,204         \$ -	Weaver Union	Merced					
Weaver Union         Merced         Farmdale Elementary         50/65862-00-008         07/22/24         \$ 88,407         \$ -           Monterey Peninsula Unified         Monterey         George C. Marshall Elementary         50/66092-00-001         07/24/24         \$ 499,185         \$ -           Dublin Unified         Alameda         Emerald High         50/75093-00-016         07/30/24         \$ 28,700,534         \$ -           Corona-Norco Unified         Riverside         Highland Elementary         50/67033-00-051         07/31/24         \$ 3,200,202         \$ -           Hemet Unified         Riverside         Hemet Dual Language Academy         50/67082-00-022         08/01/24         \$ 1,923,761         \$ -           Jefferson Union High         San Mateo         Adult Education Division         50/68924-00-001         08/02/24         \$ 3,248,909         \$ -           Martinez Unified         Contra Costa         Morello Park Elementary         50/61739-00-007         08/03/24         \$ 1,954,676         \$ -           Hemet Unified         Riverside         Winchester Elementary         50/67082-00-023         08/05/24         \$ 3,846,204         \$ -           Paradise Unified         Butte         Cedarwood Elementary         50/61531-00-004         08/06/24         \$ 3,450,913         \$ -	Weaver Union	Merced	Farmdale Elementary	50/65862-00-007			\$ -
Monterey Peninsula Unified         Monterey         George C. Marshall Elementary         50/66092-00-001         07/24/24         \$ 499,185         \$ -           Dublin Unified         Alameda         Emerald High         50/75093-00-016         07/30/24         \$ 28,700,534         \$ -           Corona-Norco Unified         Riverside         Highland Elementary         50/67033-00-051         07/31/24         \$ 3,200,202         \$ -           Hemet Unified         Riverside         Hemet Dual Language Academy         50/67082-00-022         08/01/24         \$ 1,923,761         \$ -           Jefferson Union High         San Mateo         Adult Education Division         50/68924-00-001         08/02/24         \$ 3,248,909         \$ -           Martinez Unified         Contra Costa         Morello Park Elementary         50/61739-00-007         08/03/24         \$ 1,954,676         \$ -           Hemet Unified         Riverside         Winchester Elementary         50/67082-00-023         08/05/24         \$ 3,846,204         \$ -           Paradise Unified         Butte         Cedarwood Elementary         50/61531-00-004         08/06/24         \$ 3,450,913         \$ -           Monterey Peninsula Unified         Monterey         Marina Vista Elementary         50/66092-00-002         08/06/24         \$ 925,406	Weaver Union	Merced		50/65862-00-008	07/22/24		\$ -
Dublin Unified         Alameda         Emerald High         50/75093-00-016         07/30/24         \$ 28,700,534         \$ -           Corona-Norco Unified         Riverside         Highland Elementary         50/67033-00-051         07/31/24         \$ 3,200,202         \$ -           Hemet Unified         Riverside         Hemet Dual Language Academy         50/67082-00-022         08/01/24         \$ 1,923,761         \$ -           Jefferson Union High         San Mateo         Adult Education Division         50/68924-00-001         08/02/24         \$ 3,248,909         \$ -           Martinez Unified         Contra Costa         Morello Park Elementary         50/61739-00-007         08/03/24         \$ 1,954,676         \$ -           Hemet Unified         Riverside         Winchester Elementary         50/67082-00-023         08/05/24         \$ 3,846,204         \$ -           Paradise Unified         Butte         Cedarwood Elementary         50/61531-00-004         08/06/24         \$ 3,450,913         \$ -           Monterey Peninsula Unified         Monterey         Marina Vista Elementary         50/66092-00-002         08/06/24         \$ 925,406         \$ -           San Juan Unified         Sacramento         Arcade Fundamental Middle         50/67447-00-005         08/06/24         \$ 6,614,256	Monterey Peninsula Unified	Monterey		50/66092-00-001	07/24/24		
Corona-Norco Unified         Riverside         Highland Elementary         50/67033-00-051         07/31/24         \$ 3,200,202         \$ -           Hemet Unified         Riverside         Hemet Dual Language Academy         50/67082-00-022         08/01/24         \$ 1,923,761         \$ -           Jefferson Union High         San Mateo         Adult Education Division         50/68924-00-001         08/02/24         \$ 3,248,909         \$ -           Martinez Unified         Contra Costa         Morello Park Elementary         50/61739-00-007         08/03/24         \$ 1,954,676         \$ -           Hemet Unified         Riverside         Winchester Elementary         50/67082-00-023         08/05/24         \$ 3,846,204         \$ -           Paradise Unified         Butte         Cedarwood Elementary         50/61531-00-004         08/06/24         \$ 3,450,913         \$ -           Monterey Peninsula Unified         Monterey         Marina Vista Elementary         50/66092-00-002         08/06/24         \$ 925,406         \$ -           San Juan Unified         Sacramento         Arcade Fundamental Middle         50/67447-00-005         08/06/24         \$ 6,614,256         \$ -           Rocklin Unified         Placer         Quarry Trail Elementary         50/67082-00-017         08/06/24         \$ 2,273,020							
Hemet Unified   Riverside   Hemet Dual Language Academy   50/67082-00-022   08/01/24   \$ 1,923,761   \$ - 1,025,761   \$ - 1,0	Corona-Norco Unified	Riverside		50/67033-00-051			\$ -
Jefferson Union High         San Mateo         Adult Education Division         50/68924-00-001         08/02/24         \$ 3,248,909         \$ -           Martinez Unified         Contra Costa         Morello Park Elementary         50/61739-00-007         08/03/24         \$ 1,954,676         \$ -           Hemet Unified         Riverside         Winchester Elementary         50/67082-00-023         08/05/24         \$ 3,846,204         \$ -           Paradise Unified         Butte         Cedarwood Elementary         50/61531-00-004         08/06/24         \$ 3,450,913         \$ -           Monterey Peninsula Unified         Monterey         Marina Vista Elementary         50/66092-00-002         08/06/24         \$ 925,406         \$ -           San Juan Unified         Sacramento         Arcade Fundamental Middle         50/67447-00-005         08/06/24         \$ 6,614,256         \$ -           Rocklin Unified         Placer         Quarry Trail Elementary         50/75085-00-017         08/06/24         \$ 2,273,020         \$ -           Hemet Unified         Riverside         Cawston Elementary         50/67082-00-025         08/07/24         \$ 2,039,396         \$ -           Hemet Unified         Riverside         Harmony Elementary         50/67082-00-025         08/07/24         \$ 2,039,396         \$ - <td></td> <td></td> <td></td> <td></td> <td></td> <td></td> <td>·</td>							·
Martinez Unified         Contra Costa         Morello Park Elementary         50/61739-00-007         08/03/24         \$ 1,954,676         \$ -           Hemet Unified         Riverside         Winchester Elementary         50/67082-00-023         08/05/24         \$ 3,846,204         \$ -           Paradise Unified         Butte         Cedarwood Elementary         50/61531-00-004         08/06/24         \$ 3,450,913         \$ -           Monterey Peninsula Unified         Monterey         Marina Vista Elementary         50/66092-00-002         08/06/24         \$ 925,406         \$ -           San Juan Unified         Sacramento         Arcade Fundamental Middle         50/67447-00-005         08/06/24         \$ 6,614,256         \$ -           Rocklin Unified         Placer         Quarry Trail Elementary         50/75085-00-017         08/06/24         \$ 2,273,020         \$ -           Hemet Unified         Riverside         Cawston Elementary         50/67082-00-024         08/07/24         \$ 2,039,396         \$ -           Hemet Unified         Riverside         Harmony Elementary         50/67082-00-025         08/07/24         \$ 2,039,396         \$ -							
Hemet Unified         Riverside         Winchester Elementary         50/67082-00-023         08/05/24         \$ 3,846,204         \$ -           Paradise Unified         Butte         Cedarwood Elementary         50/61531-00-004         08/06/24         \$ 3,450,913         \$ -           Monterey Peninsula Unified         Monterey         Marina Vista Elementary         50/66092-00-002         08/06/24         \$ 925,406         \$ -           San Juan Unified         Sacramento         Arcade Fundamental Middle         50/67447-00-005         08/06/24         \$ 6,614,256         \$ -           Rocklin Unified         Placer         Quarry Trail Elementary         50/75085-00-017         08/06/24         \$ 2,273,020         \$ -           Hemet Unified         Riverside         Cawston Elementary         50/67082-00-024         08/07/24         \$ 2,039,396         \$ -           Hemet Unified         Riverside         Harmony Elementary         50/67082-00-025         08/07/24         \$ 2,039,396         \$ -							
Paradise Unified         Butte         Cedarwood Elementary         50/61531-00-004         08/06/24         \$ 3,450,913         \$ -           Monterey Peninsula Unified         Monterey         Marina Vista Elementary         50/66092-00-002         08/06/24         \$ 925,406         \$ -           San Juan Unified         Sacramento         Arcade Fundamental Middle         50/67447-00-005         08/06/24         \$ 6,614,256         \$ -           Rocklin Unified         Placer         Quarry Trail Elementary         50/75085-00-017         08/06/24         \$ 2,273,020         \$ -           Hemet Unified         Riverside         Cawston Elementary         50/67082-00-024         08/07/24         \$ 2,039,396         \$ -           Hemet Unified         Riverside         Harmony Elementary         50/67082-00-025         08/07/24         \$ 2,039,396         \$ -		<u> </u>	- ·				<u> </u>
Monterey Peninsula Unified         Monterey         Marina Vista Elementary         50/66092-00-002         08/06/24         \$ 925,406         \$ -           San Juan Unified         Sacramento         Arcade Fundamental Middle         50/67447-00-005         08/06/24         \$ 6,614,256         \$ -           Rocklin Unified         Placer         Quarry Trail Elementary         50/75085-00-017         08/06/24         \$ 2,273,020         \$ -           Hemet Unified         Riverside         Cawston Elementary         50/67082-00-024         08/07/24         \$ 2,039,396         \$ -           Hemet Unified         Riverside         Harmony Elementary         50/67082-00-025         08/07/24         \$ 2,039,396         \$ -							
San Juan Unified         Sacramento         Arcade Fundamental Middle         50/67447-00-005         08/06/24         \$ 6,614,256         \$           Rocklin Unified         Placer         Quarry Trail Elementary         50/75085-00-017         08/06/24         \$ 2,273,020         \$           Hemet Unified         Riverside         Cawston Elementary         50/67082-00-024         08/07/24         \$ 2,039,396         \$           Hemet Unified         Riverside         Harmony Elementary         50/67082-00-025         08/07/24         \$ 2,039,396         \$							
Rocklin Unified         Placer         Quarry Trail Elementary         50/75085-00-017         08/06/24         \$ 2,273,020         \$ -           Hemet Unified         Riverside         Cawston Elementary         50/67082-00-024         08/07/24         \$ 2,039,396         \$ -           Hemet Unified         Riverside         Harmony Elementary         50/67082-00-025         08/07/24         \$ 2,039,396         \$ -	,						
Hemet Unified         Riverside         Cawston Elementary         50/67082-00-024         08/07/24         \$ 2,039,396         \$ -           Hemet Unified         Riverside         Harmony Elementary         50/67082-00-025         08/07/24         \$ 2,039,396         \$ -		<u> </u>					
Hemet Unified         Riverside         Harmony Elementary         50/67082-00-025         08/07/24         \$ 2,039,396         \$ -		<u> </u>					
	Hemet Unified	Riverside	McSweeny Elementary	50/67082-00-026	08/07/24		

District County   Site Name							Estimated
District				Application	50-04 Date	Estimated State	
Menfee Union Elementary   Riverside   Sally Buself Elementary   50/67116-00.025   68/07/24   \$ 13,982.788   \$	District	County	Site Name				
Menfec Union Elementary							
Palermo Union Elementary							
Live Oak Unified							
Luber Oak Unified							
Franklin-McKinley Elementary   Santa Clara   Windmill Springs Elementary   \$0066957-0-0.00   08/11/24   \$ 1,781.472   \$ 1. Newport-Mesa Unified   Orange   Circloria Elementary   \$0066597-0-0.20   08/14/24   \$ 1,781.472   \$ 1. Newport-Mesa Unified   Orange   Circloria Elementary   \$0066597-0-0.21   08/14/24   \$ 1,287.675   \$ 1. Newport-Mesa Unified   Orange   Newport-Mesa Unified   Orange   Killybrooke Elementary   \$0066597-0-0.22   08/14/24   \$ 1,328.765   \$ 1. Newport-Mesa Unified   Orange   California Elementary   \$0066597-0-0.22   08/14/24   \$ 1,328.765   \$ 1. Newport-Mesa Unified   Orange   California Elementary   \$0066597-0-0.23   08/14/24   \$ 1,849.628   \$ 1. Newport-Mesa Unified   Orange   California Elementary   \$0066597-0-0.24   08/14/24   \$ 1,849.628   \$ 1. Newport-Mesa Unified   Orange   California Elementary   \$00766507-0-0.24   08/14/24   \$ 1,849.628   \$ 1. Newport-Mesa Unified   Orange   California Elementary   \$00766507-0-0.24   08/14/24   \$ 1,879.766   \$ 1. Newport-Mesa Unified   Orange   Santiago Hills Elementary   \$0076500-0-0.54   08/15/24   \$ 174,831   \$ 1. Newport-Mesa Unified   Orange   Santiago Hills Elementary   \$0076850-00-0.55   08/15/24   \$ 18.077.911   \$ 1. Newport-Mesa Unified   Fresno   Santiago Hills Elementary   \$006217-00-0.03   08/16/24   \$ 18.077.911   \$ 1. Newport-Mesa Unified   Fresno   Santiago Hills Elementary   \$006217-00-0.01   08/26/24   \$ 18.077.911   \$ 1. Newport-Mesa Unified   Fresno   Sanger Educational Complex   \$0068437-00-0.01   08/26/24   \$ 1. 18.079.11   \$ 1. Newport-Mesa Unified   Fresno   Sanger Educational Complex   \$0068437-00-0.01   08/26/24   \$ 1. 18.079.11   \$ 1. Newport-Mesa Unified   Fresno   Sanger Educational Complex   \$006632-00-0.01   08/26/24   \$ 1. 18.079.11   \$ 1. Newport-Mesa Unified   \$ 1. Newport-Mesa Unified   \$ 0. Newp							
Newport-Mesa Unified							
Newport-Mesa Unified							
Newport-Mesa Unified		_ · _ •					
Newport-Mesa Unified							
Newport-Mesa Unified	·						
Invine Unified							<u> </u>
Invine Unified							
Clovis Unified							
Hemet Unified							
Vallecitos Elementary   San Diego   Vallecitos Elementary   50/68437-00-001   08/23/24   \$ 1.66,790   \$ 166,791							
Sanger Unified							
Palermo Union Elementary							
Palermo Union Elementary							
Mountain View-Los Altos Union High							
Corona-Norco Unified   Riverside   Auburndale Intermediate   50/67033-00-052   09/12/24   \$ 905,437   \$   Banning Unified   Riverside   Florida Street Discovery Center   50/66985-00-007   09/13/24   \$ 2,802,039   \$   Anaheim Elementary   Orange   Edison (Thomas) Elementary   50/66423-00-012   09/19/24   \$ 2,049,399   \$   Willows Unified   Glenn   Murdock Elementary   50/62661-00-003   09/22/24   \$ 1,654,930   \$   Taft City   Kern   Parkview Elementary   50/63800-00-002   09/23/24   \$ 1,438,083   \$   Valley Home Joint Elementary   Stanislaus   Valley Home Elementary   50/71324-00-002   09/24/24   \$ 78,850   \$ 78,850   \$ 78,850   Valley Home Joint Elementary   50/71324-00-003   09/24/24   \$ 247,867   \$ 24							
Banning Unified							·
Anaheim Elementary							<u> </u>
Willows Unified							· · · · · · · · · · · · · · · · · · ·
Taft City	-						· · · · · · · · · · · · · · · · · · ·
Valley Home Joint Elementary         Stanislaus         Valley Home Elementary         50/71324-00-002         09/24/24         \$ 78,850         \$ 78,850           Valley Home Joint Elementary         Stanislaus         Valley Home Elementary         50/71324-00-003         09/24/24         \$ 247,867         \$ 247,867           Sequoia Union Elementary         Tulare         Sequoia Union Elementary         50/72116-00-002         10/08/24         \$ 7,813,994         \$           Hesperia Unified         San Bernardino         Lime Street Elementary         50/75044-00-039         10/09/24         \$ 1,064,808         \$           Hesperia Unified         San Bernardino         Mission Crest Elementary         50/75044-00-040         10/09/24         \$ 898,461         \$           Hesperia Unified         San Bernardino         Maple Elementary         50/75044-00-041         10/09/24         \$ 863,763         \$           Irvine Unified         Orange         Irvine High         50/73650-00-056         10/14/24         \$ 2,154,995         \$           Pioneer Union         El Dorado         Walt Tyler Elementary         50/61945-00-001         10/15/24         \$ 1,147,059         \$           Weaver Union         Merced         Weaver Middle         50/65862-00-001         10/22/24         \$ 348,804         \$							
Valley Home Joint Elementary         Stanislaus         Valley Home Elementary         50/71324-00-003         09/24/24         \$ 247,867         \$ 247,867           Sequoia Union Elementary         Tulare         Sequoia Union Elementary         50/72116-00-002         10/08/24         \$ 7,813,994         \$           Hesperia Unified         San Bernardino         Lime Street Elementary         50/75044-00-039         10/09/24         \$ 1,064,808         \$           Hesperia Unified         San Bernardino         Mission Crest Elementary         50/75044-00-040         10/09/24         \$ 898,461         \$           Hesperia Unified         San Bernardino         Maple Elementary         50/75044-00-041         10/09/24         \$ 898,461         \$           Irvine Unified         Orange         Irvine High         50/73650-00-056         10/14/24         \$ 2,154,995         \$           Pioneer Union         El Dorado         Walt Tyler Elementary         50/61945-00-001         10/15/24         \$ 1,147,059         \$           Weaver Union         Merced         Weaver Middle         50/65862-00-009         10/22/24         \$ 312,777         \$           Weaver Union         Merced         Weaver Middle         50/65862-00-011         10/22/24         \$ 348,804         \$           Wea			•				
Sequoia Union Elementary         Tulare         Sequoia Union Elementary         50/72116-00-002         10/08/24         \$ 7,813,994         \$           Hesperia Unified         San Bernardino         Lime Street Elementary         50/75044-00-039         10/09/24         \$ 1,064,808         \$           Hesperia Unified         San Bernardino         Mission Crest Elementary         50/75044-00-040         10/09/24         \$ 898,461         \$           Hesperia Unified         San Bernardino         Maple Elementary         50/75044-00-041         10/09/24         \$ 863,763         \$           Irvine Unified         Orange         Irvine High         50/73650-00-056         10/14/24         \$ 2,154,995         \$           Pioneer Union         El Dorado         Walt Tyler Elementary         50/61945-00-001         10/15/24         \$ 1,147,059         \$           Weaver Union         Merced         Weaver Middle         50/65862-00-009         10/22/24         \$ 312,777         \$           Weaver Union         Merced         Weaver Middle         50/65862-00-011         10/22/24         \$ 348,804         \$           Weaver Union         Merced         Weaver Middle         50/65862-00-011         10/22/24         \$ 348,804         \$           Weaver Union         Merced <td></td> <td></td> <td></td> <td></td> <td></td> <td></td> <td></td>							
Hesperia Unified							
Hesperia Unified   San Bernardino   Mission Crest Elementary   50/75044-00-040   10/09/24   \$898,461   \$   Hesperia Unified   San Bernardino   Maple Elementary   50/75044-00-041   10/09/24   \$863,763   \$   Irvine Unified   Orange   Irvine High   50/73650-00-056   10/14/24   \$2,154,995   \$   Pioneer Union   El Dorado   Walt Tyler Elementary   50/61945-00-001   10/15/24   \$1,147,059   \$   Weaver Union   Merced   Weaver Middle   50/65862-00-009   10/22/24   \$312,777   \$   Weaver Union   Merced   Weaver Middle   50/65862-00-010   10/22/24   \$348,804   \$   Weaver Union   Merced   Weaver Middle   50/65862-00-011   10/22/24   \$348,804   \$   Weaver Union   Merced   Weaver Middle   50/65862-00-012   10/22/24   \$348,804   \$   Weaver Union   Merced   Weaver Middle   50/65862-00-013   10/22/24   \$348,804   \$   Weaver Union   Merced   Weaver Middle   50/65862-00-013   10/22/24   \$348,804   \$   Weaver Union   Merced   Weaver Middle   50/65862-00-013   10/22/24   \$348,804   \$   Weaver Union   Merced   Weaver Middle   50/65862-00-013   10/22/24   \$348,804   \$   Weaver Union   Merced   Weaver Middle   50/65862-00-013   10/22/24   \$348,804   \$   Weaver Union   Merced   Weaver Middle   50/65862-00-013   10/22/24   \$348,804   \$   Weaver Union   Merced   Weaver Middle   50/65862-00-013   10/22/24   \$348,804   \$   Weaver Union   Merced   Weaver Middle   50/65862-00-013   10/22/24   \$348,804   \$   Weaver Union   Merced   Weaver Middle   50/65862-00-013   10/22/24   \$348,804   \$   Weaver Union   Merced   Weaver Middle   50/65862-00-013   10/22/24   \$348,804   \$   Weaver Union   Weaver Middle   50/65862-00-013   10/22/24   \$348,804   \$   Weaver Union   Merced   Weaver Middle   50/65862-00-013   10/22/24   \$348,804   \$   Weaver Union   Weaver Middle   50/65862-00-013   10/22/24   \$348,804   \$   Weaver Union   Weaver Middle   50/65862-00-013   10/22/24   \$348,804   \$   Weaver Union   Weaver Middle   50/65862-00-013   10/22/24   \$348,804   \$   Weaver Middle   \$348,804   \$   Weaver Middle   \$348,804   \$   Weaver Middle   \$348,804   \$   W							· · · · · · · · · · · · · · · · · · ·
Hesperia Unified   San Bernardino   Maple Elementary   50/75044-00-041   10/09/24   \$ 863,763   \$   Irvine Unified   Orange   Irvine High   50/73650-00-056   10/14/24   \$ 2,154,995   \$   Pioneer Union   El Dorado   Walt Tyler Elementary   50/61945-00-001   10/15/24   \$ 1,147,059   \$   Weaver Union   Merced   Weaver Middle   50/65862-00-009   10/22/24   \$ 312,777   \$   Weaver Union   Merced   Weaver Middle   50/65862-00-010   10/22/24   \$ 348,804   \$   Weaver Union   Merced   Weaver Middle   50/65862-00-011   10/22/24   \$ 348,804   \$   Weaver Union   Merced   Weaver Middle   50/65862-00-011   10/22/24   \$ 348,804   \$   Weaver Union   Merced   Weaver Middle   50/65862-00-012   10/22/24   \$ 348,804   \$   Weaver Union   Merced   Weaver Middle   50/65862-00-013   10/22/24   \$ 348,804   \$   Weaver Union   Merced   Weaver Middle   50/65862-00-013   10/22/24   \$ 348,804   \$   Weaver Union   Merced   Weaver Middle   50/65862-00-013   10/22/24   \$ 348,804   \$   Weaver Union   Merced   Weaver Middle   50/65862-00-013   10/22/24   \$ 348,804   \$   Weaver Union   Merced   Weaver Middle   50/65862-00-012   10/23/24   \$ 2,605,808   \$   North Cow Creek Elementary   50/70078-00-002   10/23/24   \$ 387,942   \$ 387,94							· · · · · · · · · · · · · · · · · · ·
Irvine Unified							<u> </u>
Pioneer Union         El Dorado         Walt Tyler Elementary         50/61945-00-001         10/15/24         \$ 1,147,059         \$           Weaver Union         Merced         Weaver Middle         50/65862-00-009         10/22/24         \$ 312,777         \$           Weaver Union         Merced         Weaver Middle         50/65862-00-010         10/22/24         \$ 348,804         \$           Weaver Union         Merced         Weaver Middle         50/65862-00-011         10/22/24         \$ 348,804         \$           Weaver Union         Merced         Weaver Middle         50/65862-00-012         10/22/24         \$ 348,804         \$           Weaver Union         Merced         Weaver Middle         50/65862-00-012         10/22/24         \$ 348,804         \$           Weaver Union         Merced         Weaver Middle         50/65862-00-012         10/22/24         \$ 348,804         \$           Weaver Union         Merced         Weaver Middle         50/65862-00-013         10/22/24         \$ 348,804         \$           Weaver Union         Merced         Weaver Middle         50/65862-00-013         10/22/24         \$ 348,804         \$           Weaver Union         Merced         Weaver Middle         50/65862-00-013         10/22/24 </td <td></td> <td></td> <td></td> <td></td> <td></td> <td></td> <td></td>							
Weaver Union         Merced         Weaver Middle         50/65862-00-009         10/22/24         \$ 312,777         \$           Weaver Union         Merced         Weaver Middle         50/65862-00-010         10/22/24         \$ 348,804         \$           Weaver Union         Merced         Weaver Middle         50/65862-00-011         10/22/24         \$ 348,804         \$           Weaver Union         Merced         Weaver Middle         50/65862-00-012         10/22/24         \$ 348,804         \$           Weaver Union         Merced         Weaver Middle         50/65862-00-013         10/22/24         \$ 348,804         \$           Weaver Union         Merced         Weaver Middle         50/65862-00-013         10/22/24         \$ 348,804         \$           Weaver Union         Merced         Weaver Middle         50/65862-00-013         10/22/24         \$ 348,804         \$           Weaver Union         Merced         Weaver Middle         50/65862-00-013         10/22/24         \$ 348,804         \$           Weaver Union         Merced         Weaver Middle         50/65862-00-013         10/22/24         \$ 348,804         \$           Weaver Union         Figure 10/22/24         \$ 348,804         \$         \$         \$							
Weaver Union         Merced         Weaver Middle         50/65862-00-010         10/22/24         \$ 348,804         \$           Weaver Union         Merced         Weaver Middle         50/65862-00-011         10/22/24         \$ 348,804         \$           Weaver Union         Merced         Weaver Middle         50/65862-00-012         10/22/24         \$ 348,804         \$           Weaver Union         Merced         Weaver Middle         50/65862-00-013         10/22/24         \$ 348,804         \$           Beaumont Unified         Riverside         Glen View High         50/65862-00-013         10/22/24         \$ 2,605,808         \$           North Cow Creek Elementary         Shasta         North Cow Creek Elementary         50/70078-00-002         10/23/24         \$ 387,942         \$ 387,942           Palm Springs Unified         Riverside         Landau Elementary         50/67173-00-017         10/28/24         \$ 6,644,225         \$           Lemon Grove         San Diego         Lemon Grove Early Childhood Education Center         50/68205-00-001         10/28/24         \$ 1,345,905         \$							
Weaver Union         Merced         Weaver Middle         50/65862-00-011         10/22/24         \$ 348,804         \$           Weaver Union         Merced         Weaver Middle         50/65862-00-012         10/22/24         \$ 348,804         \$           Weaver Union         Merced         Weaver Middle         50/65862-00-013         10/22/24         \$ 348,804         \$           Beaumont Unified         Riverside         Glen View High         50/66993-00-024         10/23/24         \$ 2,605,808         \$           North Cow Creek Elementary         50/70078-00-002         10/23/24         \$ 387,942         \$ 387,942           Palm Springs Unified         Riverside         Landau Elementary         50/67173-00-017         10/28/24         \$ 6,644,225         \$           Lemon Grove         San Diego         Lemon Grove Early Childhood Education Center         50/68205-00-001         10/28/24         \$ 1,345,905         \$							· ·
Weaver Union         Merced         Weaver Middle         50/65862-00-012         10/22/24         \$ 348,804         \$           Weaver Union         Merced         Weaver Middle         50/65862-00-013         10/22/24         \$ 348,804         \$           Beaumont Unified         Riverside         Glen View High         50/66993-00-024         10/23/24         \$ 2,605,808         \$           North Cow Creek Elementary         Shasta         North Cow Creek Elementary         50/70078-00-002         10/23/24         \$ 387,942         \$ 387,942           Palm Springs Unified         Riverside         Landau Elementary         50/67173-00-017         10/28/24         \$ 6,644,225         \$           Lemon Grove         San Diego         Lemon Grove Early Childhood Education Center         50/68205-00-001         10/28/24         \$ 1,345,905         \$							·
Weaver Union         Merced         Weaver Middle         50/65862-00-013         10/22/24         \$ 348,804         \$           Beaumont Unified         Riverside         Glen View High         50/66993-00-024         10/23/24         \$ 2,605,808         \$           North Cow Creek Elementary         Shasta         North Cow Creek Elementary         50/70078-00-002         10/23/24         \$ 387,942         \$ 387,942           Palm Springs Unified         Riverside         Landau Elementary         50/67173-00-017         10/28/24         \$ 6,644,225         \$           Lemon Grove         San Diego         Lemon Grove Early Childhood Education Center         50/68205-00-001         10/28/24         \$ 1,345,905         \$							·
Beaumont Unified         Riverside         Glen View High         50/66993-00-024         10/23/24         \$ 2,605,808         \$           North Cow Creek Elementary         Shasta         North Cow Creek Elementary         50/70078-00-002         10/23/24         \$ 387,942         \$ 387,942           Palm Springs Unified         Riverside         Landau Elementary         50/67173-00-017         10/28/24         \$ 6,644,225         \$           Lemon Grove         San Diego         Lemon Grove Early Childhood Education Center         50/68205-00-001         10/28/24         \$ 1,345,905         \$							
North Cow Creek Elementary         Shasta         North Cow Creek Elementary         50/70078-00-002         10/23/24         \$ 387,942         \$ 387,942           Palm Springs Unified         Riverside         Landau Elementary         50/67173-00-017         10/28/24         \$ 6,644,225         \$           Lemon Grove         San Diego         Lemon Grove Early Childhood Education Center         50/68205-00-001         10/28/24         \$ 1,345,905         \$							
Palm Springs Unified         Riverside         Landau Elementary         50/67173-00-017         10/28/24         \$ 6,644,225         \$           Lemon Grove         San Diego         Lemon Grove Early Childhood Education Center         50/68205-00-001         10/28/24         \$ 1,345,905         \$							
Lemon Grove San Diego Lemon Grove Early Childhood Education Center 50/68205-00-001 10/28/24 \$ 1,345,905 \$	-						
	Irvine Unified	Orange	Portola High	50/73650-00-057	10/28/24		

SFP APPLICATIONS

New Construction Acknowledged Applications Received Past Existing Authority as of October 31, 2024

			Annliestion	50.04 Data	Fatimated State	Estimated
			Application	50-04 Date	Estimated State	
District	County	Site Name	Number	Received	Grant (a)	Hardship (b)
Calistoga Joint Unified	Napa	Calistoga Junior/Senior High	50/66241-00-001	10/29/24	\$ 2,556,089	\$ -
Palm Springs Unified	Riverside	Sunny Sands Elementary	50/67173-00-018	10/29/24	\$ 8,122,687	\$ -
Big Springs Union Elementary	Siskiyou	Big Springs Elementary	50/70185-00-001	10/29/24	\$ 170,316	\$ 170,316
El Centro Elementary	Imperial	Victoria Ranch Elementary	50/63123-00-004	10/30/24	\$ 25,579,425	\$ -
King City Union	Monterey	King City Arts Magnet	50/66050-00-004	10/30/24	\$ 1,846,471	\$ -
Sacramento City Unified	Sacramento	Nicholas Elementary	50/67439-00-005	10/30/24	\$ 11,140,107	\$ -
Mountain View-Los Altos Union High	Santa Clara	Mountain View High	50/69609-02-002	10/30/24	\$ 7,919,815	\$ -
Irvine Unified	Orange	Eastwood Elementary	50/73650-04-003	10/30/24	\$ 3,662,924	\$ -
Konocti Unified	Lake	Lower Lake High	50/64022-00-003	10/31/24	\$ 1,588,243	\$ -
San Luis Coastal Unified	San Luis Obispo	Del Mar Elementary	50/68809-00-001	10/31/24	\$ 448,635	\$ -
Wheatland Union High	Yuba	Wheatland Union High	50/72769-00-001	10/31/24	\$ 3,402,278	\$ -
					\$ 1,429,325,906	\$ 31,211,396
						\$ 1,460,537,302

						Estimated
			Application	50-04 Date	Estimated State	Financial
District	County	Site Name	Number	Received	Grant (a)	Hardship (b)
Los Angeles Unified	Los Angeles	San Pedro Senior High	57/64733-20-023	02/11/22	\$ 21,899,618	
Paradise Unified	Butte	Pine Ridge Elementary	57/61531-00-008	02/14/22	\$ 1,269,481	
Paradise Unified	Butte	Paradise Intermediate	57/61531-00-009	02/14/22	\$ 1,382,107	
Los Angeles Unified	Los Angeles	McKinley Avenue Elementary	57/64733-00-738	02/15/22	\$ 4,349,403	
Pomona Unified	Los Angeles	Emerson Middle	57/64907-00-047	02/15/22	\$ 680,119	
Desert Sands Unified	Riverside	James Madison Elementary	57/67058-00-025	02/15/22	\$ 2,709,586	
Hesperia Unified	San Bernardino	Kingston Elementary	57/75044-00-003	02/15/22	\$ 810,533	
Hesperia Unified	San Bernardino	Hesperia High	57/75044-00-004	02/15/22	\$ 2,355,588	
Hesperia Unified	San Bernardino	Mesa Grande Elementary	57/75044-00-005	02/15/22	\$ 635,093	
Hesperia Unified	San Bernardino	Juniper Elementary	57/75044-00-006	02/15/22	\$ 614,040	
Hesperia Unified	San Bernardino	Hesperia Junior High	57/75044-00-007	02/15/22	\$ 1,168,650	
Pleasanton Unified	Alameda	Lydiksen Elementary	57/75101-00-019	02/15/22	\$ 973,948	
Monterey Peninsula Unified	Monterey	Central Coast High	57/66092-00-041	02/17/22	\$ 1,149,664	
Anaheim Union High	Orange	Ball Junior High	57/66431-04-001	02/17/22	\$ 1,448,209	
San Rafael City Elementary	Marin	Bahia Vista Elementary	57/65458-00-017	02/22/22	\$ 880,472	
Val Verde Unified	Riverside	Rancho Verde High	57/75242-00-012	02/23/22	\$ 1,902,897	
Tipton Elementary	Tulare	Tipton Elementary	57/72215-00-002	02/24/22	\$ 5,614,678	
San Luis Coastal Unified	San Luis Obispo	C L Smith Elementary	57/68809-00-030	03/01/22	\$ 678,485	
San Luis Coastal Unified	San Luis Obispo	Morro Bay High	57/68809-00-031	03/01/22	\$ 885,342	
Los Angeles Unified	Los Angeles	Sixth Avenue Elementary	57/64733-00-739	03/02/22	\$ 3,138,562	
Los Angeles Unified	Los Angeles	Grover Cleveland Charter High	57/64733-41-008	03/02/22	\$ 24,548,061	
Redwood City Elementary	San Mateo	Roy Cloud Elementary	57/69005-00-017	03/03/22	\$ 3,943,536	
Morgan Hill Unified	Santa Clara	Jackson Academy of Music and Math (JAMM)	57/69583-00-016	03/03/22	\$ 3,815,943	
Santa Ana Unified	Orange	Raymond A. Villa Fundamental Intermediate	57/66670-00-066	03/04/22	\$ 9,953,855	
Desert Sands Unified	Riverside	Harry S. Truman Elementary	57/67058-00-026	03/10/22	\$ 4,124,664	
Chaffey Joint Union High	San Bernardino	Rancho Cucamonga High	57/67652-00-008	03/10/22	\$ 10,643,989	
Los Nietos	Los Angeles	Rancho Santa Gertrudes Elementary	57/64758-00-010	03/11/22	\$ 1,901,647	
Corona-Norco Unified	Riverside	George Washington Elementary	57/67033-00-024	03/15/22	\$ 3,081,248	
Pacifica	San Mateo	Ortega Elementary	57/68932-00-011	03/15/22	\$ 711,463	
Natomas Unified	Sacramento	Natomas High	57/75283-00-008	03/15/22	\$ 2,785,949	
Newport-Mesa Unified	Orange	Estancia High	57/66597-00-055	03/17/22	\$ 971,307	
Fresno Unified	Fresno	Jackson Elementary	57/62166-00-146	03/18/22	\$ 2,662,218	
Walnut Valley Unified	Los Angeles	Diamond Bar High	57/73460-00-015	03/25/22	\$ 12,510,472	
Anaheim Union High	Orange	Sycamore Junior High	57/66431-01-001	03/28/22	\$ 7,672,618	
Downey Unified	Los Angeles	Old River Elementary	57/64451-00-034	04/01/22	\$ 467,316	
Anaheim Union High	Orange	Magnolia High	57/66431-05-001	04/01/22	\$ 4,943,593	
Lowell Joint	Los Angeles	Meadow Green Elementary	57/64766-00-005	04/04/22	\$ 4,454,043	
Irvine Unified	Orange	Canyon View Elementary	57/73650-00-038	04/04/22		
Redding Elementary	Shasta	Bonny View Elementary	57/70110-00-010	04/04/22	\$ 919,860 \$ 1,689,660	
Marysville Joint Unified	Yuba	Arboga Elementary	57/72736-00-010	04/06/22	\$ 3,148,614	
		Barbara Worth Junior High	57/63073-00-019			
Brawley Elementary Brawley Elementary	Imperial		57/63073-00-009	04/08/22	\$ 709,172	
	Imperial	Miguel Hidalgo Elementary		04/08/22	\$ 1,947,050	
Brawley Elementary	Imperial	Phil D Swing Elementary	57/63073-00-011	04/08/22	\$ 128,779	\$ 85,853

District   County   Site Name   Number   Receive   Grant of State   Financial   Brawley Elementary   Imperial   Myron D Wilber Elementary   57(83073-00-012   40(8722   \$ .887,405   \$ .258,310   \$ .2							Estimated
Brawley Elementary							
Brawley Elementary   Imperial   J. W. Cakley Elementary   5766073-00-013   04/08/22   \$ 885,734   \$ 590,488   Napa Valley Unified   Napa McPreson Elementary   576626-00-033   04/08/22   \$ 828,732   \$ Napa Valley Unified   Napa   Browns Valley Elementary   576626-00-034   04/08/22   \$ 828,732   \$ Napa Valley Unified   Napa   Atta Heights Elementary   576626-00-034   04/08/22   \$ 828,732   \$ Napa Valley Unified   Napa   Atta Heights Elementary   576622-00-016   04/11/22   \$ 651,016   \$ Napa Valley Unified   Lake   Lower Lake Elementary   576622-00-016   04/11/22   \$ 651,016   \$ Napa Valley Unified   Lake   Lower Lake Elementary   576622-00-016   04/11/22   \$ 2.512,552   \$ Napa Valley Unified   Napa Valley Valley   South Passachera Valley   Napa Valley Unified   Napa Valley Valley   Napa Valley Unified   Napa Valley Valley   Napa Valley Unified   Napa Valley Valley   Napa Valley Valley Valley   Napa Valley Valley   Napa Valley Valley   Napa Valley Valley   Napa Valley Valley							
Napa Valley Unified   Napa   McPherson Elementary   57/68268-00-033   04/08/22   \$ 991,174   \$ - Napa Valley Unified   Napa   Browns Valley Elementary   57/68268-00-036   04/08/22   \$ 12,11.201   \$ - Napa Valley Unified   Lake   Lower Lake Elementary   57/68268-00-036   04/08/22   \$ 1.211.201   \$ - Napa Valley Unified   Lake   Lower Lake Elementary   57/68268-00-036   04/08/22   \$ 1.211.201   \$ - Napa Valley Unified   Lake   Lower Lake Elementary   57/68022-00-017   04/11/22   \$ 1.478.323   \$ - Lucia Mar Unified   Lake   Lower Lake High   57/64022-00-017   04/11/22   \$ 1.478.323   \$ - Lucia Mar Unified   Alameda   Corezo Maror Elementary   57/64022-00-017   04/11/22   \$ 1.478.323   \$ - Lucia Mar Unified   Alameda   Lorenzo Maror Elementary   57/61176-00-056   04/12/22   \$ 2.672.525   \$ - National Political Value   San Lorenzo Unified   Alameda   Lorenzo Maror Elementary   57/781176-00-056   04/12/22   \$ 7.25.024   \$ - Nationas Paulified   Sacramento   Nationas Paulified   Sacramento   Nationas Paulified   57/61176-00-056   04/12/22   \$ 7.25.024   \$ - Nationas Paulified   Sacramento   Nationas Paulified   57/61176-00-056   04/12/22   \$ 7.35.024   \$ - Nationas Paulified   Sacramento   Nationas Paulified   57/66431-01-002   04/14/22   \$ 976.302   \$ - Nationas Paulified   Orange   Arabient High   57/66431-01-002   04/14/22   \$ 976.302   \$ - Nationas Paulified   Orange   Sal Uniner High   57/66431-01-002   04/14/22   \$ 976.302   \$ - National Paulified   Orange   Sal Uniner High   57/66431-01-002   04/14/22   \$ 976.302   \$ - National Paulified   Orange   Sal Uniner High   57/66431-01-002   04/14/22   \$ 976.302   \$ - National Paulified   Orange   Sal Uniner High   57/66431-00-001   04/14/22   \$ 9.75.302   \$ - National Paulified   Orange   Sal Uniner High   57/68031-00-010   04/14/22   \$ 9.75.302   \$ - National Paulified   Orange   Sal Uniner High   57/68031-00-010   04/16/22   \$ 1.80.096   \$ - National Paulified   Orange   Sal Mateo							
Napa Valley Unified   Napa   Browns Valley Elementary   57/68268-00-034   04/08/22 \$ 8, 28, 732 \$   Napa Valley Unified   Napa   Alley Unified   Napa   Alley Unified   Lake   Lower Lake Elementary   57/64022-00-016   04/11/22 \$ 651.016 \$   National Valley   Nati							
Napa   Alla Heights Elementary   57/68266-00-035   04/08/22   \$ 1,211,201   \$   \$							
Konoct Unified   Lake   Lower Lake Elementary   57/64022-00-016   O41/11/22   \$ 1.478,323   \$ 1.48   Lower Lake High   57/64022-00-017   O41/11/22   \$ 1.478,323   \$ 1.48   Lucia Mar Unified   San Luis Obispo   Grover Heights Elementary   57/64022-00-017   O41/11/22   \$ 2.512,552   \$ 1.48   San Luis Obispo   Grover Heights Elementary   57/64022-00-016   O41/12/22   \$ 2.067,938   \$ 1.48   San Lurenzo Manor Elementary   57/61176-00-006   O41/12/22   \$ 2.067,938   \$ 1.48   San Lorenzo Manor Elementary   57/61209-00-019   O41/12/22   \$ 7.75,024   \$ 1.48   San Lurenzo Manor Elementary   57/61209-00-019   O41/12/22   \$ 7.75,024   \$ 1.48   San Lurenzo Manor Elementary   57/61209-00-019   O41/12/22   \$ 7.75,032   \$ 1.48   San Lurenzo Manor Elementary   57/61209-00-019   O41/12/22   \$ 7.75,032   \$ 1.48   San Lurenzo Manor High   O7ange   San Junior High   57/66431-10-002   O41/14/22   \$ 1.75,032   \$ 1.48   San Lurenzo Manor High   O7ange   San Junior High   57/66431-00-002   O41/14/22   \$ 1.380,366   \$ 1.48   San Bernardino   Eagle Canyon Elementary   57/65029-00-010   O41/19/22   \$ 1.380,366   \$ 1.48   San Bernardino   Eagle Canyon Elementary   57/65020-00-010   O41/19/22   \$ 1.380,366   \$ 1.48   San Bernardino   Eagle Canyon Elementary   57/61820-00-010   O41/26/22   \$ 1.5111/16/3   \$ 1.48   San Bernardino   Eagle Canyon Elementary   57/61820-00-010   O41/26/22   \$ 1.5111/16/3   \$ 1.48   San Mateo   San M		Napa					
Konoct Unified							
Lucia Mar Unified		Lake					
Fremont Unified	Konocti Unified	Lake					
San Lorenzo Unified	Lucia Mar Unified						\$ -
Natomas Unified	Fremont Unified	Alameda		57/61176-00-056	04/12/22	\$ 2,067,993	\$ -
Anaheim Union High	San Lorenzo Unified	Alameda	Lorenzo Manor Elementary	57/61309-00-019	04/12/22	\$ 725,024	\$ -
Anaheim Union High	Natomas Unified	Sacramento	Natomas Pacific Pathways Prep Elementary	57/75283-00-009	04/13/22	\$ 1,371,220	\$ -
South Pasadena Mindied	Anaheim Union High	Orange	Anaheim High	57/66431-01-002	04/14/22	\$ 976,302	\$ -
Chino Valley Unified	Anaheim Union High	Orange	Ball Junior High	57/66431-04-002	04/14/22	\$ 1,180,348	\$ -
Del Norte County Unified   Del Norte   Def Norte High   57/61820-00-018   04/26/22   \$ 5,004,741   \$ - Redwood City Elementary   San Mateo   Garfield Elementary   57/69005-00-018   04/26/22   \$ 2,259,978   \$ - Redwood City Elementary   San Mateo   Hoover Elementary   57/69005-00-019   04/26/22   \$ 5,111,654   \$ - Paradise Unified   Butte   Cedarwood Elementary   57/61531-00-010   04/27/22   \$ 1,362,022   \$ - Los Angeles Unified   Los Angeles   North Hollywood Senior High   57/61531-20-015   04/27/22   \$ 1,362,022   \$ - Los Angeles   North Hollywood Senior High   57/6433-22-015   04/27/22   \$ 1,362,022   \$ - Los Angeles   North Hollywood Senior High   57/68932-00-012   04/27/22   \$ 623,940   \$ - Pacifica   San Mateo   Vallemar Elementary   57/68932-00-012   04/29/22   \$ 623,940   \$ - Pacifica   San Mateo   Sunset Ridge Elementary   57/68932-00-013   04/29/22   \$ 250,808   \$ - Pacifica   San Mateo   Sunset Ridge Elementary   57/68932-00-013   04/29/22   \$ 342,573   \$ - Pacifica   San Mateo   Los Angeles   Live Oak Elementary   57/68932-00-010   05/02/22   \$ 340,6493   \$ - Pacifica   San Mateo   Cabrillo Elementary   57/68932-00-015   05/02/22   \$ 340,6493   \$ - Pacifica   San Mateo   Cabrillo Elementary   57/68932-00-015   05/02/22   \$ 340,629   \$ - Pacifica   San Mateo   Cabrillo Elementary   57/68932-00-015   05/02/22   \$ 366,250   \$ - Pacifica   San Mateo   Cabrillo Elementary   57/68932-00-015   05/02/22   \$ 366,250   \$ - Pacifica   San Mateo   Cabrillo Elementary   57/61291-00-023   05/06/22   \$ 366,250   \$ - Pacifica   Cabrillo Elementary   57/61291-00-020   05/09/22   \$ 689,795   \$ - Capistrano Unified   Alameda   Roosevelt Elementary   57/61291-00-020   05/09/22   \$ 689,795   \$ - Pacifica   Cabrillo Elementary   57/61291-00-000   05/10/22   \$ 1,938,922   \$ - Pacifica   Cabrillo Elementary   57/61291-00-000   05/10/22   \$ 1,938,922   \$ - Pacifica   Cabrillo Elementary   57/61291-00-000   05/10/22   \$ 1,938,923   \$ - Pacifica   Cabrillo Elementary   57/67421-00-000   05/10/22   \$ 1,938,935   \$ - Pacifica	South Pasadena Unified	Los Angeles	South Pasadena Middle	57/65029-00-010	04/19/22	\$ 1,380,396	\$ -
Del Norte County Unified   Del Norte   Def Norte High   57/61820-00-018   04/26/22   \$ 5,094,741   \$ Redwood City Elementary   San Mateo   Garfield Elementary   57/69005-00-018   04/26/22   \$ 2,259,978   \$ -	Chino Valley Unified	San Bernardino	Eagle Canyon Elementary	57/67678-00-036	04/25/22	\$ 3,570,964	\$ -
Redwood City Elementary		Del Norte		57/61820-00-018	04/26/22	\$ 5,094,741	\$ -
Redwood City Elementary   57/69005-00-019   04/26/22   \$ 5,111,654   \$ - Paradise Unified   Butte   Cedarwood Elementary   57/61531-00-010   04/26/22   \$ 1,362,022   \$ - Los Angeles Unified   Los Angeles   North Hollywood Senior High   57/64733-22-015   04/27/22   \$ 37,353,240   \$ - Pacifica   San Mateo   Vallemar Elementary   57/68932-00-012   04/29/22   \$ 623,940   \$ - Pacifica   San Mateo   Sunset Ridge Elementary   57/68932-00-013   04/29/22   \$ 623,940   \$ - Pacifica   San Mateo   Ingrid B. Lacy Middle   57/68932-00-014   04/29/22   \$ 250,808   \$ - Pacifica   San Mateo   Ingrid B. Lacy Middle   57/68932-00-014   04/29/22   \$ 340,6493   \$ - Pacifica   San Mateo   Los Angeles   Live Oak Elementary   57/64345-00-001   05/02/22   \$ 340,6493   \$ - Pacifica   San Mateo   Los Angeles   Live Oak Elementary   57/64345-00-001   05/02/22   \$ 340,6493   \$ - Pacifica   San Mateo   Los Angeles   Live Oak Elementary   57/64345-00-001   05/02/22   \$ 340,6493   \$ - Pacifica   San Mateo   Los Angeles   Live Oak Elementary   57/6345-00-001   05/02/22   \$ 340,6493   \$ - Pacifica   San Mateo   Los Angeles   Live Oak Elementary   57/634345-00-001   05/02/22   \$ 340,6493   \$ - Pacifica   San Mateo   Los Angeles   Live Oak Elementary   57/634345-00-001   05/02/22   \$ 340,6493   \$ - Pacifica   San Mateo   Los Angeles   Live Oak Elementary   57/634345-00-002   05/02/22   \$ 366,250   \$ - Pacifica   San Mateo   Los Muster   San Mateo   Los Muster   San Mateo   Solono   Loma Vista Elementary   57/61291-00-026   05/09/22   \$ 689,799   \$ - Pacifica   San Mateo   Pacifica   San Mateo   Sa	Redwood City Elementary	San Mateo		57/69005-00-018			
Paradise Unified   Butte		San Mateo		57/69005-00-019	04/26/22	\$ 5,111,654	\$ -
Pacifica		Butte	Cedarwood Elementary	57/61531-00-010	04/27/22	\$ 1,362,022	\$ -
Pacifica	Los Angeles Unified	Los Angeles	North Hollywood Senior High	57/64733-22-015	04/27/22	\$ 37,353,240	\$ -
Pacifica				57/68932-00-012	04/29/22	\$ 623,940	\$ -
Pacifica	Pacifica	San Mateo	Sunset Ridge Elementary	57/68932-00-013	04/29/22	\$ 250,808	\$ -
Castaic Union         Los Angeles         Live Oak Elementary         57/64345-00-001         05/02/22         \$ 3,406,493         \$ - Pacifica           Pacifica         San Mateo         Cabrillo Elementary         57/68932-00-015         05/06/22         \$ 834,020         \$ - Vallejo City Unified           Vallejo City Unified         Solano         Loma Vista Elementary         57/70581-00-023         05/06/22         \$ 366,250         \$ - Vallejo City Unified           San Leandro Unified         Alameda         Roosevelt Elementary         57/61291-00-026         05/09/22         \$ 689,795         \$ - Vallejo City Unified           Robia Elementary         Orange         Tesoro High         57/66464-00-022         05/10/22         \$ 1,938,922         \$ - Vallejo City Unified           Robia Elementary         Sacramento         Robla Elementary         57/67421-00-004         05/13/22         \$ 1,035,307         \$ - Vallejo City Unified           Bell Elementary         Sacramento         Bell Avenue Elementary         57/67421-00-005         05/13/22         \$ 2,218,515         \$ - Vallejo City Unified           San Bernardino         Contra Costa         Los Medanos Elementary         57/67421-00-006         05/13/22         \$ 1,183,208         \$ - Valley Unified           San Bernardino City Unified         San Bernardino City Unified	Pacifica			57/68932-00-014			
Pacifica	Castaic Union	Los Angeles		57/64345-00-001			
Vallejo City Unified         Solano         Loma Vista Elementary         57/70581-00-023         05/06/22         \$ 366,250         \$ -           San Leandro Unified         Alameda         Roosevelt Elementary         57/61291-00-026         05/09/22         \$ 689,795         \$ -           Capistrano Unified         Orange         Tesoro High         57/66464-00-022         05/10/22         \$ 1,938,922         \$ -           Robla Elementary         Sacramento         Robla Elementary         57/67421-00-004         05/13/22         \$ 1,035,307         \$ -           Robla Elementary         Sacramento         Glenwood Elementary         57/67421-00-005         05/13/22         \$ 2,218,515         \$ -           Robla Elementary         Sacramento         Bell Avenue Elementary         57/67421-00-006         05/13/22         \$ 1,183,208         \$ -           Robla Elementary         Sacramento         Bell Avenue Elementary         57/67421-00-006         05/13/22         \$ 1,183,208         \$ -           Pittsburg Unified         Contra Costa         Los Medanos Elementary         57/67421-00-006         05/16/22         \$ 2,143,377         \$ -           San Bernardino City Unified         San Bernardino City Unified         San Bernardino City Unified         San Bernardino City Unified         San Bernardino City Unified </td <td></td> <td></td> <td></td> <td></td> <td></td> <td></td> <td></td>							
San Leandro Unified         Alameda         Roosevelt Elementary         57/61291-00-026         05/09/22         \$ 689,795         \$ -           Capistrano Unified         Orange         Tesoro High         57/66464-00-022         05/10/22         \$ 1,938,922         \$ -           Robla Elementary         Sacramento         Robla Elementary         57/67421-00-004         05/13/22         \$ 1,035,307         \$ -           Robla Elementary         Sacramento         Glenwood Elementary         57/67421-00-005         05/13/22         \$ 2,218,515         \$ -           Robla Elementary         Sacramento         Bell Avenue Elementary         57/67421-00-006         05/13/22         \$ 1,183,208         \$ -           Pittsburg Unified         Contra Costa         Los Medanos Elementary         57/6788-00-013         05/16/22         \$ 2,143,377         \$ -           San Bernardino City Unified         San Bernardino Oehl Elementary         57/67876-00-120         05/16/22         \$ 2,143,377         \$ -           San Bernardino City Unified         San Bernardino High         57/67876-00-120         05/16/22         \$ 5,335,031         \$ -           Napa Valley Unified         Napa         Shearer Elementary         57/66266-00-036         05/17/22         \$ 810,849         \$ -           San Juan Unifie	Vallejo City Unified						
Capistrano Unified         Orange         Tesoro High         57/66464-00-022         05/10/22         \$ 1,938,922         \$ -           Robla Elementary         Sacramento         Robla Elementary         57/67421-00-004         05/13/22         \$ 1,035,307         \$ -           Robla Elementary         Sacramento         Glenwood Elementary         57/67421-00-005         05/13/22         \$ 2,218,515         \$ -           Robla Elementary         Sacramento         Bell Avenue Elementary         57/67421-00-006         05/13/22         \$ 1,183,208         \$ -           Robla Elementary         Sacramento         Bell Avenue Elementary         57/67876-00-006         05/13/22         \$ 1,183,208         \$ -           Pittsburg Unified         Contra Costa         Los Medanos Elementary         57/67876-00-010         05/16/22         \$ 2,143,377         \$ -           San Bernardino City Unified         San Bernardino Oehl Elementary         57/67876-00-120         05/16/22         \$ 2,343,377         \$ -           San Bernardino City Unified         San Bernardino High         57/67876-00-120         05/16/22         \$ 5,335,031         \$ -           Napa Valley Unified         Napa         Shearer Elementary         57/67876-00-121         05/16/22         \$ 1,803,849         \$ -           San Juan		Alameda					
Robla Elementary         Sacramento         Robla Elementary         57/67421-00-004         05/13/22         \$ 1,035,307         \$ -           Robla Elementary         Sacramento         Glenwood Elementary         57/67421-00-005         05/13/22         \$ 2,218,515         \$ -           Robla Elementary         Sacramento         Bell Avenue Elementary         57/67421-00-006         05/13/22         \$ 1,183,208         \$ -           Pittsburg Unified         Contra Costa         Los Medanos Elementary         57/61788-00-013         05/16/22         \$ 2,143,377         \$ -           San Bernardino City Unified         San Bernardino Oehl Elementary         57/67876-00-012         05/16/22         \$ 628,688         \$ -           San Bernardino City Unified         San Bernardino High         57/67876-00-12         05/16/22         \$ 5,335,031         \$ -           Napa Valley Unified         Napa         Shearer Elementary         57/66266-00-036         05/17/22         \$ 810,849         \$ -           San Juan Unified         Sacramento         Mira Loma High         57/67447-00-077         05/17/22         \$ 7,352,094         \$ -           Butteville Union Elementary         Siskiyou         Butteville Elementary         57/70201-00-003         05/17/22         2,404,047         \$ -           Sa	Capistrano Unified			57/66464-00-022			\$ -
Robla Elementary         Sacramento         Glenwood Elementary         57/67421-00-005         05/13/22         \$ 2,218,515         \$ -           Robla Elementary         Sacramento         Bell Avenue Elementary         57/67421-00-006         05/13/22         \$ 1,183,208         \$ -           Pittsburg Unified         Contra Costa         Los Medanos Elementary         57/61788-00-013         05/16/22         \$ 2,143,377         \$ -           San Bernardino City Unified         San Bernardino         Oehl Elementary         57/67876-00-120         05/16/22         \$ 628,688         \$ -           San Bernardino City Unified         San Bernardino         San Bernardino High         57/67876-00-121         05/16/22         \$ 5,335,031         \$ -           Napa Valley Unified         Napa         Shearer Elementary         57/66266-00-036         05/17/22         \$ 810,849         \$ -           San Juan Unified         Sacramento         Mira Loma High         57/67447-00-077         05/17/22         \$ 7,352,094         \$ -           Butteville Union Elementary         Siskiyou         Butteville Elementary         57/70201-00-003         05/17/22         \$ 2,404,047         \$ -           Santa Barbara Unified         Santa Barbara Adams Elementary         57/767348-00-0019         05/17/22         \$ 200,982 <td< td=""><td></td><td></td><td></td><td></td><td>05/13/22</td><td></td><td>\$ -</td></td<>					05/13/22		\$ -
Robla Elementary         Sacramento         Bell Avenue Elementary         57/67421-00-006         05/13/22         \$ 1,183,208         \$ -           Pittsburg Unified         Contra Costa         Los Medanos Elementary         57/61788-00-013         05/16/22         \$ 2,143,377         \$ -           San Bernardino City Unified         San Bernardino         Oehl Elementary         57/67876-00-120         05/16/22         \$ 628,688         \$ -           San Bernardino City Unified         San Bernardino         San Bernardino High         57/67876-00-121         05/16/22         \$ 5,335,031         \$ -           Napa Valley Unified         Napa         Shearer Elementary         57/66266-00-036         05/17/22         \$ 810,849         \$ -           San Juan Unified         Sacramento         Mira Loma High         57/67447-00-077         05/17/22         \$ 7,352,094         \$ -           Butteville Union Elementary         Siskiyou         Butteville Elementary         57/70201-00-003         05/17/22         \$ 2,404,047         \$ -           Santa Barbara Unified         Santa Barbara         Adams Elementary         57/76786-00-019         05/17/22         \$ 200,982         \$ -           Galt Joint Union Elementary         Sacramento         River Oaks Elementary         57/67348-00-005         05/26/22		Sacramento		57/67421-00-005	05/13/22		
Pittsburg Unified         Contra Costa         Los Medanos Elementary         57/61788-00-013         05/16/22         \$ 2,143,377         \$ -           San Bernardino City Unified         San Bernardino         Oehl Elementary         57/67876-00-120         05/16/22         \$ 628,688         \$ -           San Bernardino City Unified         San Bernardino         San Bernardino High         57/67876-00-121         05/16/22         \$ 5,335,031         \$ -           Napa Valley Unified         Napa         Shearer Elementary         57/66266-00-036         05/17/22         \$ 810,849         \$ -           San Juan Unified         Sacramento         Mira Loma High         57/67447-00-077         05/17/22         \$ 7,352,094         \$ -           Butteville Union Elementary         Siskiyou         Butteville Elementary         57/70201-00-003         05/17/22         \$ 2,404,047         \$ -           Santa Barbara Unified         Santa Barbara         Adams Elementary         57/76786-00-019         05/17/22         \$ 200,982         \$ -           Galt Joint Union Elementary         Sacramento         River Oaks Elementary         57/67348-00-005         05/26/22         \$ 1,503,956         \$ -           Oak Valley Union Elementary         Tulare         Oak Valley Elementary         57/68122-00-002         06/07/22		Sacramento					
San Bernardino City Unified         San Bernardino         Oehl Elementary         57/67876-00-120         05/16/22         \$ 628,688         \$ -           San Bernardino City Unified         San Bernardino         San Bernardino High         57/67876-00-121         05/16/22         \$ 5,335,031         \$ -           Napa Valley Unified         Napa         Shearer Elementary         57/66266-00-036         05/17/22         \$ 810,849         \$ -           San Juan Unified         Sacramento         Mira Loma High         57/67447-00-077         05/17/22         \$ 7,352,094         \$ -           Butteville Union Elementary         Siskiyou         Butteville Elementary         57/70201-00-003         05/17/22         \$ 2,404,047         \$ -           Santa Barbara Unified         Santa Barbara         Adams Elementary         57/76786-00-019         05/17/22         \$ 200,982         \$ -           Galt Joint Union Elementary         Sacramento         River Oaks Elementary         57/67348-00-005         05/26/22         \$ 1,503,956         \$ -           Oak Valley Union Elementary         Tulare         Oak Valley Elementary         57/72017-00-003         05/26/22         \$ 4,062,347         \$ -           Fallbrook Union High         San Diego         Fallbrook High         57/67058-00-027         06/09/22         \$		Contra Costa					
San Bernardino City Unified         San Bernardino         San Bernardino High         57/67876-00-121         05/16/22         \$ 5,335,031         \$ -           Napa Valley Unified         Napa         Shearer Elementary         57/66266-00-036         05/17/22         \$ 810,849         \$ -           San Juan Unified         Sacramento         Mira Loma High         57/767447-00-077         05/17/22         \$ 7,352,094         \$ -           Butteville Union Elementary         Siskiyou         Butteville Elementary         57/70201-00-003         05/17/22         \$ 2,404,047         \$ -           Santa Barbara Unified         Santa Barbara         Adams Elementary         57/76786-00-019         05/17/22         \$ 200,982         \$ -           Galt Joint Union Elementary         Sacramento         River Oaks Elementary         57/67348-00-005         05/26/22         \$ 1,503,956         \$ -           Oak Valley Union Elementary         Tulare         Oak Valley Elementary         57/72017-00-003         05/26/22         \$ 4,062,347         \$ -           Fallbrook Union High         San Diego         Fallbrook High         57/68122-00-002         06/07/22         \$ 8,496,541         \$ -           Desert Sands Unified         Riverside         James Earl Carter Elementary         57/67058-00-027         06/09/22 <t< td=""><td></td><td></td><td></td><td></td><td></td><td></td><td></td></t<>							
Napa Valley Unified         Napa         Shearer Elementary         57/66266-00-036         05/17/22         \$ 810,849         \$ -           San Juan Unified         Sacramento         Mira Loma High         57/67447-00-077         05/17/22         \$ 7,352,094         \$ -           Butteville Union Elementary         Siskiyou         Butteville Elementary         57/70201-00-003         05/17/22         \$ 2,404,047         \$ -           Santa Barbara Unified         Santa Barbara         Adams Elementary         57/76786-00-019         05/17/22         \$ 200,982         \$ -           Galt Joint Union Elementary         Sacramento         River Oaks Elementary         57/67348-00-005         05/26/22         \$ 1,503,956         \$ -           Oak Valley Union Elementary         Tulare         Oak Valley Elementary         57/72017-00-003         05/26/22         \$ 4,062,347         \$ -           Fallbrook Union High         San Diego         Fallbrook High         57/68122-00-002         06/07/22         \$ 8,496,541         \$ -           Desert Sands Unified         Riverside         James Earl Carter Elementary         57/67058-00-027         06/09/22         \$ 3,563,958         \$ -							
San Juan Unified         Sacramento         Mira Loma High         57/67447-00-077         05/17/22         \$ 7,352,094         \$ -           Butteville Union Elementary         Siskiyou         Butteville Elementary         57/70201-00-003         05/17/22         \$ 2,404,047         \$ -           Santa Barbara Unified         Santa Barbara         Adams Elementary         57/76786-00-019         05/17/22         \$ 200,982         \$ -           Galt Joint Union Elementary         Sacramento         River Oaks Elementary         57/67348-00-005         05/26/22         \$ 1,503,956         \$ -           Oak Valley Union Elementary         Tulare         Oak Valley Elementary         57/72017-00-003         05/26/22         \$ 4,062,347         \$ -           Fallbrook Union High         San Diego         Fallbrook High         57/68122-00-002         06/07/22         \$ 8,496,541         \$ -           Desert Sands Unified         Riverside         James Earl Carter Elementary         57/67058-00-027         06/09/22         \$ 3,563,958         \$ -	,						
Butteville Union Elementary         Siskiyou         Butteville Elementary         57/70201-00-003         05/17/22         \$ 2,404,047         \$ -           Santa Barbara Unified         Santa Barbara         Adams Elementary         57/76786-00-019         05/17/22         \$ 200,982         \$ -           Galt Joint Union Elementary         Sacramento         River Oaks Elementary         57/67348-00-005         05/26/22         \$ 1,503,956         \$ -           Oak Valley Union Elementary         Tulare         Oak Valley Elementary         57/72017-00-003         05/26/22         \$ 4,062,347         \$ -           Fallbrook Union High         San Diego         Fallbrook High         57/68122-00-002         06/07/22         \$ 8,496,541         \$ -           Desert Sands Unified         Riverside         James Earl Carter Elementary         57/67058-00-027         06/09/22         \$ 3,563,958         \$ -							
Santa Barbara Unified         Santa Barbara         Adams Elementary         57/76786-00-019         05/17/22         \$ 200,982         \$ -           Galt Joint Union Elementary         Sacramento         River Oaks Elementary         57/67348-00-005         05/26/22         \$ 1,503,956         \$ -           Oak Valley Union Elementary         Tulare         Oak Valley Elementary         57/72017-00-003         05/26/22         \$ 4,062,347         \$ -           Fallbrook Union High         San Diego         Fallbrook High         57/68122-00-002         06/07/22         \$ 8,496,541         \$ -           Desert Sands Unified         Riverside         James Earl Carter Elementary         57/67058-00-027         06/09/22         \$ 3,563,958         \$ -							
Galt Joint Union Elementary         Sacramento         River Oaks Elementary         57/67348-00-005         05/26/22         \$ 1,503,956         \$ -           Oak Valley Union Elementary         Tulare         Oak Valley Elementary         57/72017-00-003         05/26/22         \$ 4,062,347         \$ -           Fallbrook Union High         San Diego         Fallbrook High         57/68122-00-002         06/07/22         \$ 8,496,541         \$ -           Desert Sands Unified         Riverside         James Earl Carter Elementary         57/67058-00-027         06/09/22         \$ 3,563,958         \$ -	·						
Oak Valley Union Elementary         Tulare         Oak Valley Elementary         57/72017-00-003         05/26/22         \$ 4,062,347         \$ -           Fallbrook Union High         San Diego         Fallbrook High         57/68122-00-002         06/07/22         \$ 8,496,541         \$ -           Desert Sands Unified         Riverside         James Earl Carter Elementary         57/67058-00-027         06/09/22         \$ 3,563,958         \$ -							
Fallbrook Union High         San Diego         Fallbrook High         57/68122-00-002         06/07/22         \$ 8,496,541         \$ -           Desert Sands Unified         Riverside         James Earl Carter Elementary         57/67058-00-027         06/09/22         \$ 3,563,958         \$ -							
Desert Sands Unified Riverside James Earl Carter Elementary 57/67058-00-027 06/09/22 \$ 3,563,958 \$ -							
	Manteca Unified	San Joaquin	French Camp Elementary	57/68593-00-016	06/12/22		

District   County   Site Name   Number   Received   Grant (a)   Hards	
Napa Valley Unified   Napa   Vintage High   57/66266-00-037   06/13/22   \$ 915,716   \$   Napa Valley Unified   Napa   Napa High   57/66266-00-038   06/13/22   \$ 865,309   \$   Oxnard   Ventura   Emilie Ritchen Elementary   57/72538-00-032   06/13/22   \$ 865,309   \$   Oxnard   Ventura   Christa McAuliffe Elementary   57/72538-00-033   06/13/22   \$ 5,265,275   \$   Napa Valley Unified   Napa   Bel Aire Park Elementary   57/66266-00-039   06/16/22   \$ 1,753,543   \$   Napa Valley Unified   Napa   Northwood Elementary   57/66266-00-040   06/16/22   \$ 1,753,543   \$   Napa Valley Unified   Napa   Napa Valley Language Academy   57/66266-00-040   06/16/22   \$ 807,786   \$   Napa Valley Unified   Napa   Napa Valley Language Academy   57/66266-00-041   06/16/22   \$ 807,786   \$   Napa Valley Unified   Napa   Donaldson Way Elementary   57/66266-00-042   06/16/22   \$ 807,786   \$   Napa Valley Unified   Napa   Donaldson Way Elementary   57/66266-00-042   06/16/22   \$ 807,786   \$   Napa Valley Unified   Yolo   Westmore Oaks Elementary   57/72694-00-020   06/17/22   \$ 1,439,884   \$   San Ramon Valley Unified   Contra Costa   Monte Vista High   57/61804-00-050   06/21/22   \$ 2,013,096   \$   Long Beach Unified   Los Angeles   Twain Elementary   57/64725-00-050   06/21/22   \$ 7,379,385   \$   Long Beach Unified   Los Angeles   Holmes Elementary   57/62166-00-043   07/06/22   \$ 2,2665,139   \$   Long Beach Unified   Los Angeles   Holmes Elementary   57/62166-00-043   07/06/22   \$ 2,2665,139   \$   Eresno Unified   Fresno   Rosevelt High   57/62166-00-147   07/7/22   \$ 1,973,319   \$   Fresno Unified   Fresno   Rosevelt High   57/62166-00-147   07/7/22   \$ 2,287,576   \$   Anaheim Union High   Orange   Magnolia High   57/64659-00-000   07/18/22   \$ 2,887,576   \$   Anaheim Union High   Orange   Magnolia High   57/64659-00-000   07/18/22   \$ 1,690,836   \$   Pomona Unified   Los Angeles   Alison Elementary   57/644007-00-048   07/18/22   \$ 1,690,836   \$	ial
Napa Valley Unified	p (b)
Oxnard         Ventura         Emilie Ritchen Elementary         57/72538-00-032         06/13/22         \$ 4,841,293         \$           Oxnard         Ventura         Christa McAuliffe Elementary         57/72538-00-033         06/13/22         \$ 5,265,275         \$           Napa Valley Unified         Napa         Bel Aire Park Elementary         57/66266-00-040         06/16/22         \$ 1,753,543         \$           Napa Valley Unified         Napa         Northwood Elementary         57/66266-00-040         06/16/22         \$ 1,336,277         \$           Napa Valley Unified         Napa         Napa Ualley Language Academy         57/66266-00-041         06/16/22         \$ 807,786         \$           Napa Valley Unified         Napa         Donaldson Way Elementary         57/66266-00-042         06/16/22         \$ 1,439,884         \$           Washington Unified         Yolo         Westmore Cake Elementary         57/76294-00-020         06/17/22         \$ 1,414,493         \$           San Ramon Valley Unified         Contra Costa         Monte Vista High         57/61804-00-050         06/21/22         \$ 2,013,096         \$           Long Beach Unified         Los Angeles         Twain Elementary         57/64725-00-050         06/21/22         \$ 2,665,139         \$	-
Napa   Ventura   Christa McAuliffe Elementary   57/72538-00-033   06/13/22   \$ 5,265,275   \$ Napa Valley Unified   Napa   Bel Aire Park Elementary   57/66266-00-039   06/16/22   \$ 1,753,543   \$ Napa Valley Unified   Napa   Northwood Elementary   57/66266-00-040   06/16/22   \$ 1,336,277   \$ Napa Valley Unified   Napa   Napa Valley Language Academy   57/66266-00-040   06/16/22   \$ 807,786   \$ Napa Valley Unified   Napa   Donaldson Way Elementary   57/66266-00-041   06/16/22   \$ 1,439,884   \$ Washington Unified   Volo   Westmore Oaks Elementary   57/66266-00-042   06/16/22   \$ 1,439,884   \$ Washington Unified   Volo   Westmore Oaks Elementary   57/66266-00-042   06/16/22   \$ 1,439,884   \$ Washington Unified   Contra Costa   Monte Vista High   57/61804-00-050   06/21/22   \$ 2,013,096   \$ Uang Beach Unified   Los Angeles   Twain Elementary   57/64725-00-050   06/21/22   \$ 2,013,096   \$ Uang Beach Unified   Los Angeles   Hazel M. Balley Primary   57/73809-00-007   06/22/22   \$ 2,665,139   \$ Uang Beach Unified   Uas Angeles   Holmes Elementary   57/64725-00-051   06/30/22   \$ 2,665,139   \$ Uang Beach Unified   Uas Angeles   Holmes Elementary   57/66266-00-043   07/06/22   \$ 2,542,796   \$ Uang Beach Unified   Uas Angeles   Holmes Elementary   57/66266-00-043   07/06/22   \$ 2,598,598   \$ Uang Beach Unified   Uas Angeles   Holmes Elementary   57/62166-00-147   07/07/22   \$ 1,973,319   \$ Uang Beach Unified   Uas Angeles   Holmes Elementary   57/62166-00-148   07/07/22   \$ 1,973,319   \$ Uang Beach Unified   Uas Angeles   Elizabeth Learning Center   57/64733-00-740   07/08/22   \$ 2,887,576   Uas Angeles   Uas Angeles   Elizabeth Learning Center   57/64390-00-00   07/18/22   \$ 2,887,518   Uas Angeles   Uas Angeles   Palm Crest Elementary   57/64690-00-00   07/18/22   \$ 4,976,650   \$ Uas Angeles   Uas Angeles   Allison Elementary   57/64907-00-048   07/19/22   \$ 6,99,903   \$ Uas Harrison Elementary   57/64907-00-049   07/20/22   \$ 1,021,809   \$ Uas Harrison Elementary   57/64907-00-049   07/20/22   \$ 1,021,809   \$ Uas Harri	
Napa Valley Unified   Napa   Bel Aire Park Elementary   57/66266-00-039   06/16/22 \$ 1,753,543 \$   Napa Valley Unified   Napa   Northwood Elementary   57/66266-00-040   06/16/22 \$ 1,336,277 \$   Napa Valley Unified   Napa   Napa Valley Language Academy   57/66266-00-041   06/16/22 \$ 1,336,277 \$   Napa Valley Unified   Napa   Donaldson Way Elementary   57/66266-00-042   06/16/22 \$ 1,439,884 \$   Napa   Donaldson Way Elementary   57/66266-00-042   06/16/22 \$ 1,439,884 \$   Washington Unified   Yolo   Westmore Oaks Elementary   57/72694-00-020   06/17/22 \$ 1,439,884 \$   Washington Unified   Yolo   Westmore Oaks Elementary   57/72694-00-020   06/17/22 \$ 1,414,493 \$   San Ramon Valley Unified   Contra Costa   Monte Vista High   57/61804-00-050   06/21/22 \$ 2,013,096 \$   Long Beach Unified   Los Angeles   Twain Elementary   57/64725-00-050   06/21/22 \$ 2,065,139 \$   Eirebaugh-Las Deltas Unified   Los Angeles   Holmes Elementary   57/73809-00-007   06/22/22 \$ 2,665,139 \$   Long Beach Unified   Los Angeles   Holmes Elementary   57/64725-00-051   06/30/22 \$ 2,665,139 \$   Napa Valley Unified   Los Angeles   Holmes Elementary   57/66266-00-043   07/06/22 \$ 2,665,139 \$   Fresno Unified   Fresno   McLane High   57/62166-00-147   07/707/22 \$ 1,973,319 \$   Fresno Unified   Fresno   Roosevelt High   57/62166-00-147   07/707/22 \$ 1,973,319 \$   Fresno Unified   Sacramento   Natoma Station Elementary   57/64733-02-1-008   07/08/22 \$ 2,887,576 \$   Los Angeles Unified   Los Angeles   Elizabeth Learning Center   57/64733-00-740   07/08/22 \$ 2,887,576 \$   Los Angeles Unified   Riverside   Vintage Hills Elementary   57/64659-00-009   07/18/22 \$ 1,690,836 \$   Temecula Valley Unified   Riverside   Vintage Hills Elementary   57/646907-00-048   07/19/22 \$ 1,690,836 \$   Temecula Valley Unified   Cos Angeles   Allison Elementary   57/6446907-00-048   07/19/22 \$ 1,827,518 \$   Pomona Unified   Los Angeles   Allison Elementary   57/64400-0060   07/19/22 \$ 1,827,518 \$	
Napa Valley Unified   Napa   Northwood Elementary   57/66266-00-040   06/16/22   \$ 1,336,277   \$   Napa Valley Unified   Napa   Napa Valley Language Academy   57/66266-00-041   06/16/22   \$ 807,786   \$   Napa Valley Unified   Napa   Donaldson Way Elementary   57/66266-00-042   06/16/22   \$ 1,439,884   \$   Napa   Napa Valley Unified   Yolo   Westmore Oaks Elementary   57/72694-00-020   06/17/22   \$ 1,414,493   \$   San Ramon Valley Unified   Contra Costa   Monte Vista High   57/61804-00-050   06/21/22   \$ 2,013,096   \$   Long Beach Unified   Los Angeles   Twain Elementary   57/64725-00-050   06/21/22   \$ 7,379,385   \$   Firebaugh-Las Deltas Unified   Fresno   Hazel M. Bailey Primary   57/73809-00-007   06/22/22   \$ 2,665,139   \$   Los Angeles   Holmes Elementary   57/64725-00-051   06/30/22   \$ 5,242,796   \$   Napa   Shearer Elementary   57/66266-00-043   07/06/22   \$ 825,985   \$   Fresno Unified   Fresno   McLane High   57/62166-00-147   07/07/22   \$ 1,973,319   \$   Fresno Unified   Fresno   Roosevelt High   57/62166-00-148   07/07/22   \$ 1,973,319   \$   Fresno Unified   Fresno   Roosevelt High   57/67330-21-008   07/08/22   \$ 2,887,576   \$   Los Angeles   Elizabeth Learning Center   57/6473-00-009   07/18/22   \$ 2,887,576   \$   La Canada Unified   Los Angeles   Elizabeth Learning Center   57/6473-00-009   07/18/22   \$ 1,175,602   \$   La Canada Unified   Riverside   Vintage Hills Elementary   57/64659-00-009   07/18/22   \$ 1,690,836   \$   Temecula Valley Unified   Riverside   Vintage Hills Elementary   57/64697-00-008   07/19/22   \$ 4,976,650   \$   Pomona Unified   Orange   Tesoro High   57/64907-00-048   07/19/22   \$ 1,927,518   \$   Pomona Unified   Los Angeles   Harrison Elementary   57/64907-00-049   07/20/22   \$ 1,021,809   \$   Pomona Unified   Los Angeles   Harrison Elementary   57/64907-00-049   07/20/22   \$ 1,021,809   \$   Pomona Unified   Los Angeles   Harrison Elementary   57/64907-00-049   07/20/22   \$ 1,021,809   \$   Pomona Unified   Los Angeles   Harrison Elementary   57/64907-00-049   07/20/22   \$	-
Napa Valley Unified         Napa         Napa Valley Language Academy         57/66266-00-041         06/16/22         \$ 807,786         \$           Napa Valley Unified         Napa         Donaldson Way Elementary         57/66266-00-042         06/16/22         \$ 1,439,884         \$           Washington Unified         Yolo         Westmore Oaks Elementary         57/72694-00-020         06/17/22         \$ 1,414,493         \$           San Ramon Valley Unified         Contra Costa         Monte Vista High         57/61804-00-020         06/21/22         \$ 2,013,096         \$           Long Beach Unified         Los Angeles         Twain Elementary         57/64725-00-050         06/21/22         \$ 2,013,096         \$           Firebaugh-Las Deltas Unified         Fresno         Hazel M. Bailey Primary         57/73809-00-007         06/22/22         \$ 2,665,139         \$           Long Beach Unified         Los Angeles         Holmes Elementary         57/64725-00-051         06/30/22         \$ 2,242,796         \$           Napa Valley Unified         Napa         Shearer Elementary         57/662166-00-043         07/07/22         \$ 2,285,985         \$           Fresno Unified         Fresno         McLane High         57/62166-00-0148         07/07/22         \$ 1,973,319         \$	-
Napa Valley Unified         Napa         Donaldson Way Elementary         57/66266-00-042         06/16/22         \$ 1,439,884         \$           Washington Unified         Yolo         Westmore Oaks Elementary         57/72694-00-020         06/17/22         \$ 1,414,493         \$           San Ramon Valley Unified         Contra Costa         Monte Vista High         57/61804-00-050         06/21/22         \$ 2,013,096         \$           Long Beach Unified         Los Angeles         Twain Elementary         57/64725-00-050         06/21/22         \$ 7,379,385         \$           Firebaugh-Las Deltas Unified         Fresno         Hazel M. Bailey Primary         57/73809-00-007         06/22/22         \$ 2,665,139         \$           Long Beach Unified         Los Angeles         Holmes Elementary         57/64725-00-051         06/30/22         \$ 5,242,796         \$           Napa Valley Unified         Napa         Shearer Elementary         57/62666-00-043         07/06/22         \$ 825,985         \$           Fresno Unified         Fresno         McLane High         57/62166-00-147         07/07/22         \$ 1,973,319         \$           Fresno Unified         Fresno         Roosevelt High         57/62166-00-148         07/07/22         \$ 1,973,319         \$           Fresno	
Washington Unified         Yolo         Westmore Oaks Elementary         57/72694-00-020         06/17/22         \$ 1,414,493         \$           San Ramon Valley Unified         Contra Costa         Monte Vista High         57/61804-00-050         06/21/22         \$ 2,013,096         \$           Long Beach Unified         Los Angeles         Twain Elementary         57/64725-00-050         06/21/22         \$ 7,379,385         \$           Firebaugh-Las Deltas Unified         Fresno         Hazel M. Bailey Primary         57/73809-00-007         06/22/22         \$ 2,665,139         \$           Long Beach Unified         Los Angeles         Holmes Elementary         57/64725-00-051         06/30/22         \$ 2,665,139         \$           Napa Valley Unified         Napa         Shearer Elementary         57/66266-00-043         07/06/22         \$ 825,985         \$           Fresno Unified         Fresno         McLane High         57/62166-00-147         07/07/22         \$ 1,973,319         \$           Fresno Unified         Fresno         Roosevelt High         57/62166-00-148         07/07/22         \$ 4,761,015         \$           Fosom-Cordova Unified         Sacramento         Natoma Station Elementary         57/62166-00-148         07/08/22         \$ 2,887,576         \$           <	
San Ramon Valley Unified         Contra Costa         Monte Vista High         57/61804-00-050         06/21/22         \$ 2,013,096         \$           Long Beach Unified         Los Angeles         Twain Elementary         57/64725-00-050         06/21/22         \$ 7,379,385         \$           Firebaugh-Las Deltas Unified         Fresno         Hazel M. Bailey Primary         57/73809-00-007         06/22/22         \$ 2,665,139         \$           Long Beach Unified         Los Angeles         Holmes Elementary         57/64725-00-051         06/30/22         \$ 5,242,796         \$           Napa Valley Unified         Napa         Shearer Elementary         57/66266-00-043         07/06/22         \$ 825,985         \$           Fresno Unified         Fresno         McLane High         57/62166-00-147         07/07/22         \$ 1,973,319         \$           Fresno Unified         Fresno         Roosevelt High         57/62166-00-148         07/07/22         \$ 4,761,015         \$           Folsom-Cordova Unified         Sacramento         Natoma Station Elementary         57/67330-21-008         07/08/22         \$ 2,887,576         \$           Los Angeles Unified         Los Angeles         Elizabeth Learning Center         57/64733-00-740         07/08/22         \$ 2,3153,513         \$ <tr< td=""><td>-</td></tr<>	-
Long Beach Unified         Los Angeles         Twain Elementary         57/64725-00-050         06/21/22         \$ 7,379,385         \$           Firebaugh-Las Deltas Unified         Fresno         Hazel M. Bailey Primary         57/73809-00-007         06/22/22         \$ 2,665,139         \$           Long Beach Unified         Los Angeles         Holmes Elementary         57/64725-00-051         06/30/22         \$ 5,242,796         \$           Napa Valley Unified         Napa         Shearer Elementary         57/66266-00-043         07/06/22         \$ 825,985         \$           Fresno Unified         Fresno         McLane High         57/62166-00-147         07/07/22         \$ 1,973,319         \$           Fresno Unified         Fresno         Roosevelt High         57/62166-00-148         07/07/22         \$ 4,761,015         \$           Folsom-Cordova Unified         Sacramento         Natoma Station Elementary         57/67330-21-008         07/08/22         \$ 2,887,576         \$           Los Angeles Unified         Los Angeles         Elizabeth Learning Center         57/64733-00-740         07/08/22         \$ 23,153,513         \$           Anaheim Union High         Orange         Magnolia High         57/66431-05-002         07/15/22         1,175,602         \$           La	
Long Beach Unified         Los Angeles         Twain Elementary         57/64725-00-050         06/21/22         \$ 7,379,385         \$           Firebaugh-Las Deltas Unified         Fresno         Hazel M. Bailey Primary         57/73809-00-007         06/22/22         \$ 2,665,139         \$           Long Beach Unified         Los Angeles         Holmes Elementary         57/64725-00-051         06/30/22         \$ 5,242,796         \$           Napa Valley Unified         Napa         Shearer Elementary         57/66266-00-043         07/06/22         \$ 825,985         \$           Fresno Unified         Fresno         McLane High         57/62166-00-147         07/07/22         \$ 1,973,319         \$           Fresno Unified         Fresno         Roosevelt High         57/62166-00-148         07/07/22         \$ 4,761,015         \$           Folsom-Cordova Unified         Sacramento         Natoma Station Elementary         57/62166-00-148         07/07/22         \$ 4,761,015         \$           Los Angeles Unified         Los Angeles         Elizabeth Learning Center         57/67330-21-008         07/08/22         \$ 2,887,576         \$           La Canada Unified         Los Angeles         Magnolia High         57/66431-05-002         07/15/22         1,175,602         \$	
Firebaugh-Las Deltas Unified         Fresno         Hazel M. Bailey Primary         57/73809-00-007         06/22/22         \$ 2,665,139         \$           Long Beach Unified         Los Angeles         Holmes Elementary         57/64725-00-051         06/30/22         \$ 5,242,796         \$           Napa Valley Unified         Napa         Shearer Elementary         57/66266-00-043         07/06/22         \$ 825,985         \$           Fresno Unified         Fresno         McLane High         57/62166-00-147         07/07/22         \$ 1,973,319         \$           Fresno Unified         Fresno         Roosevelt High         57/62166-00-148         07/07/22         \$ 4,761,015         \$           Folsom-Cordova Unified         Sacramento         Natoma Station Elementary         57/6330-21-008         07/08/22         \$ 2,887,576         \$           Los Angeles Unified         Los Angeles         Elizabeth Learning Center         57/64733-00-740         07/08/22         \$ 23,153,513         \$           Anaheim Union High         Orange         Magnolia High         57/64633-00-740         07/108/22         \$ 1,775,602         \$           La Canada Unified         Los Angeles         Palm Crest Elementary         57/64659-00-009         07/18/22         \$ 1,690,836         \$           <	
Long Beach Unified         Los Angeles         Holmes Elementary         57/64725-00-051         06/30/22         \$ 5,242,796         \$           Napa Valley Unified         Napa         Shearer Elementary         57/66266-00-043         07/06/22         \$ 825,985         \$           Fresno Unified         Fresno         McLane High         57/62166-00-147         07/07/22         \$ 1,973,319         \$           Fresno Unified         Fresno         Roosevelt High         57/62166-00-148         07/07/22         \$ 4,761,015         \$           Folsom-Cordova Unified         Sacramento         Natoma Station Elementary         57/67330-21-008         07/08/22         \$ 2,887,576         \$           Los Angeles Unified         Los Angeles         Elizabeth Learning Center         57/64733-00-740         07/08/22         \$ 23,153,513         \$           Anaheim Union High         Orange         Magnolia High         57/66431-05-002         07/15/22         1,175,602         \$           La Canada Unified         Los Angeles         Palm Crest Elementary         57/64659-00-009         07/18/22         1,690,836         \$           Temecula Valley Unified         Riverside         Vintage Hills Elementary         57/64907-00-048         07/19/22         4,976,650         \$           Pomo	
Napa Valley Unified         Napa         Shearer Elementary         57/66266-00-043         07/06/22         \$ 825,985         \$           Fresno Unified         Fresno         McLane High         57/62166-00-147         07/07/22         \$ 1,973,319         \$           Fresno Unified         Fresno         Roosevelt High         57/62166-00-148         07/07/22         \$ 4,761,015         \$           Folsom-Cordova Unified         Sacramento         Natoma Station Elementary         57/67330-21-008         07/08/22         \$ 2,887,576         \$           Los Angeles Unified         Los Angeles         Elizabeth Learning Center         57/64733-00-740         07/08/22         \$ 23,153,513         \$           Anaheim Union High         Orange         Magnolia High         57/66431-05-002         07/15/22         1,175,602         \$           La Canada Unified         Los Angeles         Palm Crest Elementary         57/64659-00-009         07/18/22         1,690,836         \$           Temecula Valley Unified         Riverside         Vintage Hills Elementary         57/75192-00-020         07/18/22         4,976,650         \$           Pomona Unified         Los Angeles         Allison Elementary         57/64907-00-048         07/19/22         4,976,650         \$           Pomona Un	_
Fresno Unified         Fresno         McLane High         57/62166-00-147         07/07/22         \$ 1,973,319         \$           Fresno Unified         Fresno         Roosevelt High         57/62166-00-148         07/07/22         \$ 4,761,015         \$           Folsom-Cordova Unified         Sacramento         Natoma Station Elementary         57/67330-21-008         07/08/22         \$ 2,887,576         \$           Los Angeles Unified         Los Angeles         Elizabeth Learning Center         57/64733-00-740         07/08/22         \$ 23,153,513         \$           Anaheim Union High         Orange         Magnolia High         57/66431-05-002         07/15/22         \$ 1,175,602         \$           La Canada Unified         Los Angeles         Palm Crest Elementary         57/64659-00-009         07/18/22         \$ 1,690,836         \$           Temecula Valley Unified         Riverside         Vintage Hills Elementary         57/75192-00-020         07/18/22         \$ 4,976,650         \$           Pomona Unified         Los Angeles         Allison Elementary         57/64907-00-048         07/19/22         \$ 699,903         \$           Capistrano Unified         Orange         Tesoro High         57/64907-00-049         07/20/22         \$ 1,021,809         \$	_
Fresno Unified         Fresno         Roosevelt High         57/62166-00-148         07/07/22         \$ 4,761,015         \$           Folsom-Cordova Unified         Sacramento         Natoma Station Elementary         57/67330-21-008         07/08/22         \$ 2,887,576         \$           Los Angeles Unified         Los Angeles         Elizabeth Learning Center         57/64733-00-740         07/08/22         \$ 23,153,513         \$           Anaheim Union High         Orange         Magnolia High         57/66431-05-002         07/15/22         \$ 1,175,602         \$           La Canada Unified         Los Angeles         Palm Crest Elementary         57/64659-00-009         07/18/22         \$ 1,690,836         \$           Temecula Valley Unified         Riverside         Vintage Hills Elementary         57/75192-00-020         07/18/22         \$ 4,976,650         \$           Pomona Unified         Los Angeles         Allison Elementary         57/64907-00-048         07/19/22         \$ 699,903         \$           Capistrano Unified         Orange         Tesoro High         57/64907-00-049         07/20/22         \$ 1,021,809         \$           Pomona Unified         Los Angeles         Harrison Elementary         57/64907-00-049         07/20/22         \$ 1,021,809         \$	
Folsom-Cordova Unified         Sacramento         Natoma Station Elementary         57/67330-21-008         07/08/22         \$ 2,887,576         \$           Los Angeles Unified         Los Angeles         Elizabeth Learning Center         57/64733-00-740         07/08/22         \$ 23,153,513         \$           Anaheim Union High         Orange         Magnolia High         57/66431-05-002         07/15/22         \$ 1,175,602         \$           La Canada Unified         Los Angeles         Palm Crest Elementary         57/64659-00-009         07/18/22         \$ 1,690,836         \$           Temecula Valley Unified         Riverside         Vintage Hills Elementary         57/75192-00-020         07/18/22         \$ 4,976,650         \$           Pomona Unified         Los Angeles         Allison Elementary         57/64907-00-048         07/19/22         \$ 699,903         \$           Capistrano Unified         Orange         Tesoro High         57/64907-00-049         07/20/22         \$ 1,021,809         \$           Pomona Unified         Los Angeles         Harrison Elementary         57/64907-00-049         07/20/22         \$ 1,021,809         \$	
Anaheim Union High         Orange         Magnolia High         57/66431-05-002         07/15/22         \$ 1,175,602         \$           La Canada Unified         Los Angeles         Palm Crest Elementary         57/64659-00-009         07/18/22         \$ 1,690,836         \$           Temecula Valley Unified         Riverside         Vintage Hills Elementary         57/75192-00-020         07/18/22         \$ 4,976,650         \$           Pomona Unified         Los Angeles         Allison Elementary         57/64907-00-048         07/19/22         \$ 699,903         \$           Capistrano Unified         Orange         Tesoro High         57/66464-00-026         07/19/22         \$ 1,827,518         \$           Pomona Unified         Los Angeles         Harrison Elementary         57/64907-00-049         07/20/22         \$ 1,021,809         \$	
Anaheim Union High         Orange         Magnolia High         57/66431-05-002         07/15/22         \$ 1,175,602         \$           La Canada Unified         Los Angeles         Palm Crest Elementary         57/64659-00-009         07/18/22         \$ 1,690,836         \$           Temecula Valley Unified         Riverside         Vintage Hills Elementary         57/75192-00-020         07/18/22         \$ 4,976,650         \$           Pomona Unified         Los Angeles         Allison Elementary         57/64907-00-048         07/19/22         \$ 699,903         \$           Capistrano Unified         Orange         Tesoro High         57/64907-00-049         07/19/22         \$ 1,827,518         \$           Pomona Unified         Los Angeles         Harrison Elementary         57/64907-00-049         07/20/22         \$ 1,021,809         \$	
La Canada Unified         Los Angeles         Palm Crest Elementary         57/64659-00-009         07/18/22         \$ 1,690,836         \$           Temecula Valley Unified         Riverside         Vintage Hills Elementary         57/75192-00-020         07/18/22         \$ 4,976,650         \$           Pomona Unified         Los Angeles         Allison Elementary         57/64907-00-048         07/19/22         \$ 699,903         \$           Capistrano Unified         Orange         Tesoro High         57/64907-00-049         07/19/22         \$ 1,827,518         \$           Pomona Unified         Los Angeles         Harrison Elementary         57/64907-00-049         07/20/22         \$ 1,021,809         \$	
Temecula Valley Unified         Riverside         Vintage Hills Elementary         57/75192-00-020         07/18/22         \$ 4,976,650         \$           Pomona Unified         Los Angeles         Allison Elementary         57/64907-00-048         07/19/22         \$ 699,903         \$           Capistrano Unified         Orange         Tesoro High         57/66464-00-026         07/19/22         \$ 1,827,518         \$           Pomona Unified         Los Angeles         Harrison Elementary         57/64907-00-049         07/20/22         \$ 1,021,809         \$	_
Pomona Unified         Los Angeles         Allison Elementary         57/64907-00-048         07/19/22         \$ 699,903         \$           Capistrano Unified         Orange         Tesoro High         57/66464-00-026         07/19/22         \$ 1,827,518         \$           Pomona Unified         Los Angeles         Harrison Elementary         57/64907-00-049         07/20/22         \$ 1,021,809         \$	
Capistrano Unified         Orange         Tesoro High         57/66464-00-026         07/19/22         \$ 1,827,518         \$           Pomona Unified         Los Angeles         Harrison Elementary         57/64907-00-049         07/20/22         \$ 1,021,809         \$	
Pomona Unified   Los Angeles   Harrison Elementary   57/64907-00-049   07/20/22   \$ 1,021,809   \$	_
	_
- μταρά σομπιχ σπου οι Εασυατίστι μταρά μταρά σομπιχ σοππιαπίτχ	_
Los Angeles Unified Los Angeles Ninety-Second Street Elementary 57/64733-00-741 07/27/22 \$ 6,510,147 \$	_
San Juan Unified Sacramento San Juan High 57/67447-00-078 07/27/22 \$ 4,489,464 \$	
Yuba County Office of Education Yuba Spring Valley School 57/10587-00-004 07/28/22 \$ 421,270 \$	30,847
Waterford Unified         Stanislaus         Waterford Junior High         57/75572-00-005         07/28/22         \$ 1,964,525         \$	-
Waterford Unified Stanislaus Richard M. Moon Primary 57/75572-00-006 07/28/22 \$ 3,469,242 \$ 2,100	12,828
Greenfield Union   Kern   Fairview Elementary   57/63503-00-011   07/29/22   \$ 4,546,409   \$ 3,	30,939
Mountain View Whisman Santa Clara Amy Imai Elementary 57/69591-00-006 08/01/22 \$ 1,933,212 \$	_
Mountain View Whisman Santa Clara Edith Landels Elementary 57/69591-00-007 08/01/22 \$ 2,042,065 \$	
Mountain View Whisman Santa Clara Isaac Newton Graham Middle 57/69591-00-008 08/01/22 \$ 3,546,225 \$	_
Mountain View Whisman Santa Clara Benjamin Bubb Elementary 57/69591-00-009 08/01/22 \$ 2,494,672 \$	_
Mountain View-Los Altos Union High Santa Clara Mountain View High 57/69609-00-007 08/03/22 \$ 1,952,607 \$	
Hanford Elementary   Kings   Lee Richmond Elementary   57/63917-00-011   08/05/22   \$ 620,015   \$	_
Hanford Elementary   Kings   Roosevelt Elementary   57/63917-00-012   08/05/22   \$ 1,227,752   \$	-
San Benito High         San Benito         San Benito High         57/67538-00-007         08/09/22         \$ 1,489,873         \$	
San Benito High         San Benito High         57/67538-00-008         08/09/22         \$ 6,029,189         \$	
San Benito High         San Benito High         57/67538-00-009         08/10/22         \$ 1,148,465         \$	
Waukena Joint Union Elementary Tulare Waukena Joint Union Elementary 57/72264-00-001 08/10/22 \$ 2,496,045 \$	
Lammersville Joint Unified San Joaquin Lammersville Elementary 57/76760-00-002 08/10/22 \$ 2,363,198 \$	_

						Estimated
			Application	50-04 Date	Estimated State	Financial
District	County	Site Name	Number	Received	Grant (a)	Hardship (b)
Imperial County Office of Education	Imperial	Imperial Valley Center	57/10132-00-002	08/11/22	\$ 4,543,368	
Pomona Unified	Los Angeles	Golden Springs Elementary	57/64907-00-050	08/11/22	\$ 973,417	
Santa Barbara Unified	Santa Barbara	Harding University Partnership	57/76786-00-020	08/11/22	\$ 1,721,568	
Anaheim Union High	Orange	Anaheim High	57/66431-01-003	08/15/22	\$ 937,125	
Yuba County Office of Education	Yuba	Agnes Weber Meade (Sdl)	57/10587-00-001	08/16/22	\$ 1,065,828	
Vacaville Unified	Los Angeles	Buckingham Collegiate Charter Academy	57/70573-00-019	08/16/22	\$ 3,058,512	
Alhambra Unified	Los Angeles	Marguerita Elementary	57/75713-00-030	08/16/22	\$ 4,081,175	
Alhambra Unified	Los Angeles	Monterey Highlands Elementary	57/75713-00-031	08/16/22	\$ 3,341,620	
Alhambra Unified	Los Angeles	Brightwood Elementary	57/75713-00-032	08/16/22	\$ 4,689,655	
Alhambra Unified	Los Angeles	Emery Park Elementary	57/75713-00-033	08/16/22	\$ 1,280,632	
Riverdale Joint Unified	Fresno	Fipps Primary	57/75408-00-007	08/17/22	\$ 974,694	
Riverdale Joint Unified	Fresno	Riverdale Elementary	57/75408-00-008	08/17/22	\$ 230,325	
Riverdale Joint Unified	Fresno	Riverdale High	57/75408-00-009	08/17/22	\$ 1,269,522	
San Luis Coastal Unified	San Luis Obispo	San Luis Obispo High	57/68809-00-032	08/18/22	\$ 2,952,034	
Windsor Unified	Sonoma	Cali Calmecac Language Academy	57/75358-00-006	08/24/22	\$ 2,514,317	\$ -
Visalia Unified	Tulare	La Joya Middle	57/72256-00-035	08/25/22	\$ 4,459,387	\$ -
Hayward Unified	Alameda	Winton Middle	57/61192-00-006	08/29/22	\$ 3,817,884	\$ -
Del Norte County Unified	Del Norte	Redwood Elementary	57/61820-00-019	08/31/22	\$ 954,538	\$ -
Del Norte County Unified	Del Norte	Smith River Elementary	57/61820-00-020	08/31/22	\$ 707,717	
San Mateo Union High	San Mateo	San Mateo High	57/69047-00-007	08/31/22	\$ 1,722,665	\$ -
San Mateo Union High	San Mateo	Capuchino High	57/69047-00-008	08/31/22	\$ 1,825,976	
Los Angeles Unified	Los Angeles	One Hundred Sevents Street Elementary	57/64733-00-742	08/31/22	\$ 1,907,510	
San Mateo Union High	San Mateo	Mills High	57/69047-00-009	09/01/22	\$ 865,538	
San Mateo Union High	San Mateo	Burlingame High	57/69047-00-010	09/01/22	\$ 4,655,344	\$ -
San Mateo Union High	San Mateo	Hillsdale High	57/69047-00-011	09/01/22	\$ 5,337,097	\$ -
San Mateo Union High	San Mateo	Aragon High	57/69047-00-012	09/01/22	\$ 3,113,529	
Redding Elementary	Shasta	Juniper Elementary	57/70110-00-011	09/01/22	\$ 1,275,879	
Visalia Unified	Tulare	Redwood High	57/72256-00-036	09/07/22	\$ 8,601,516	
Vista Unified	San Diego	Rancho Buena Vista High	57/68452-00-013	09/09/22	\$ 1,462,014	
Vista Unified	San Diego	Vista Academy of Visual and Performing Arts	57/68452-00-014	09/09/22	\$ 693,680	
Vista Unified	San Diego	Vista Magnet Middle School of Technology, Science	57/68452-00-015	09/09/22	\$ 1,253,731	\$ -
Redding Elementary	Shasta	Turtle Bay	57/70110-00-012	09/09/22	\$ 1,467,178	\$ -
Visalia Unified	Tulare	Valley Oak Middle	57/72256-00-037	09/13/22	\$ 2,894,248	\$ -
Long Beach Unified	Los Angeles	Burcham Elementary	57/64725-00-052	09/20/22	\$ 6,470,500	
Long Beach Unified	Los Angeles	Burcham Elementary	57/64725-00-053	09/20/22	\$ 7,193,025	
Long Beach Unified	Los Angeles	Bryant Elementary	57/64725-00-054	09/20/22	\$ 4,721,657	
Lucia Mar Unified	San Luis Obispo	Arroyo Grande High	57/68759-00-024	09/20/22	\$ 5,001,927	
San Juan Unified	Sacramento	Del Paso Manor Elementary	57/67447-00-079	09/21/22	\$ 662,218	
Colton Joint Unified	San Bernardino	Terrace Hills Middle	57/67686-00-027	09/22/22	\$ 952,923	
Snowline Joint Unified	San Bernardino	Baldy Mesa Elementary	57/73957-00-003	09/23/22	\$ 5,059,475	
Snowline Joint Unified	San Bernardino	Chaparral High	57/73957-00-004	09/23/22	\$ 2,121,725	
Lucia Mar Unified	San Luis Obispo	Fairgrove Elementary	57/68759-00-025	09/29/22	\$ 1,496,985	
Vallejo City Unified	Solano	Jesse M. Bethel High	57/70581-00-024	09/29/22	\$ 2,775,937	

						Estimated
			Application	50-04 Date	Estimated State	Financial
District	County	Site Name	Number	Received	Grant (a)	Hardship (b)
Los Angeles Unified	Los Angeles	One Hundred Fifty-Third Street	57/64733-00-743	10/05/22	\$ 578,191	
Ocean View	Orange	Star View Elementary	57/66613-00-025	10/07/22	\$ 858,917	
Castro Valley Unified	Alameda	Chabot Elementary	57/61150-00-032	10/10/22	\$ 510,060	
San Juan Unified	Sacramento	Greer Elementary	57/67447-00-080	10/10/22	\$ 474,022	
Castro Valley Unified	Alameda	Independent Elementary	57/61150-00-033	10/13/22	\$ 2,053,061	
East Side Union High	Santa Clara	Independence High	57/69427-00-042	10/14/22	\$ 1,129,027	
San Juan Unified	Sacramento	Lichen K-8	57/67447-00-081	10/17/22	\$ 2,127,194	
Los Angeles Unified	Los Angeles	Garvanza Elementary	57/64733-00-744	10/18/22	\$ 2,019,801	
Capistrano Unified	Orange	Aliso Niguel High	57/66464-00-027	10/18/22	\$ 1,874,147	
Natomas Unified	Sacramento	American Lakes	57/75283-00-010	10/18/22	\$ 3,340,838	
San Diego Unified	San Diego	Balboa Elementary	57/68338-00-273	10/19/22	\$ 9,474,093	
Val Verde Unified	Riverside	Vista Verde Middle	57/75242-00-013	10/19/22	\$ 549,789	
Los Angeles Unified	Los Angeles	Aragon Avenue Elementary	57/64733-00-745	10/13/22	\$ 3,468,406	
Los Angeles Unified	Los Angeles	Belvedere Middle	57/64733-09-012	10/20/22	\$ 8,317,822	
Los Angeles Unified	Los Angeles	Thomas Jefferson Senior High	57/64733-13-011	10/20/22	\$ 26,205,856	
Castro Valley Unified	Alameda	Castro Valley Elementary	57/61150-00-034	10/25/22	\$ 889,525	
Castro Valley Unified	Alameda	Marshall Elementary	57/61150-00-035	10/25/22	\$ 1,000,074	
Castro Valley Unified	Alameda	Stanton Elementary	57/61150-00-036	10/25/22	\$ 1,006,248	
Castro Valley Unified	Alameda	Proctor Elementary	57/61150-00-037	10/25/22	\$ 1,517,774	
Monterey Peninsula Unified	Monterey	Martin Luther King	57/66092-00-043	10/25/22	\$ 329,990	
Pomona Unified	Los Angeles	Simons Middle	57/64907-00-051	10/25/22	\$ 2,993,985	
Pittsburg Unified	Contra Costa	Parkside Elementary	57/61788-00-014	10/20/22	\$ 139,907	
Los Angeles Unified	Los Angeles	Second Street Elementary	57/64733-00-746	11/03/22	\$ 3,357,743	
San Dieguito Union High		Diegueno Middle	57/68346-00-010	11/03/22	\$ 6,378,380	
Los Angeles Unified	San Diego	Belvedere Middle	57/64733-09-013	11/04/22	\$ 8,317,822	
Los Angeles Unified	Los Angeles	Daniel Webster Middle	57/64733-24-009	11/07/22	\$ 2,502,777	
	Los Angeles	Twenty-Fourth Street Elementary	57/64733-00-747	11/07/22	\$ 3,530,518	
Los Angeles Unified Ocean View	Los Angeles	Vista View Middle	57/66613-00-026	11/09/22		
Nevada Joint Union High	Orange Nevada	Bear River High	57/66357-00-015	11/11/22	\$ 834,256 \$ 4,199,229	
		Castelar Street Elementary	57/64733-00-748	11/11/22		
Los Angeles Unified	Los Angeles San Bernardino		57/67777-00-010	11/15/22	\$ 2,108,585 \$ 2,382,390	
Morongo Unified Chula Vista Elementary		Twentynine Palms High	57/68023-00-020	11/17/22		
Benicia Unified	San Diego Solano	Feaster (Mae L.) Charter  Benicia High		11/17/22		
Benicia Unified			57/70524-00-018		\$ 2,930,340	
	Solano	Matthew Turner Elementary	57/70524-00-019	11/18/22	\$ 1,143,890	
Lamont Elementary	Kern	Alicante Avenue Elementary	57/63560-00-005	11/21/22	\$ 1,331,109	
Lamont Elementary	Kern	Lamont Elementary	57/63560-00-006	11/21/22	\$ 2,852,292	
Ocean View	Orange	Marine View Middle	57/66613-00-027	11/21/22	\$ 767,590	
Los Angeles Unified	Los Angeles	James Madison Middle	57/64733-00-749	11/22/22	\$ 2,451,838	
Los Angeles Unified	Los Angeles	Ambler Avenue Elementary	57/64733-00-750	11/22/22	\$ 1,158,703	
Jurupa Unified	Riverside	Jurupa Middle	57/67090-00-017	11/22/22	\$ 4,566,713	
Los Angeles Unified	Los Angeles	Anatola Avenue Elementary	57/64733-00-751	12/02/22	\$ 1,845,345	
Los Angeles Unified	Los Angeles	Bancroft (Hubert Howe) Junior	57/64733-31-009	12/02/22	\$ 5,340,325	
San Mateo Union High	San Mateo	Capuchino High	57/69047-00-013	12/02/22	\$ 935,967	<b>5</b> -

						Estimated
			Application	50-04 Date	Estimated State	Financial
District	County	Site Name	Number	Received	Grant (a)	Hardship (b)
Los Angeles Unified	Los Angeles	Canfield Avenue Elementary	57/64733-00-752	12/05/22		\$ -
Sunnyvale	Santa Clara	Ellis Elementary	57/69690-00-014	12/06/22	\$ 2,178,244	
Sequoia Union High	San Mateo	Woodside High	57/69062-00-039	12/07/22	\$ 1,935,008	
Capistrano Unified	Orange	Dana Hills High	57/66464-00-028	12/08/22	\$ 796,991	
Natomas Unified	Sacramento	Natomas High	57/75283-00-011	12/08/22	\$ 4,513,367	
Santa Barbara Unified	Santa Barbara	Monroe Elementary	57/76786-00-021	12/09/22	\$ 999,273	
San Ramon Valley Unified	Contra Costa	Alamo Elementary	57/61804-00-047	12/12/22	\$ 837,192	
Vista Unified	San Diego	Vista High	57/68452-00-016	12/15/22	\$ 9,424,252	
Albany City Unified	Alameda	Marin Elementary	57/61127-00-007	12/22/22	\$ 1,578,838	
Los Angeles Unified	Los Angeles	Sixth Avenue Elementary	57/64733-00-753	01/03/23	\$ 2,637,353	
Ravenswood City Elementary	San Mateo	Cesar Chavez Ravenswood Middle	57/68999-00-018	01/05/23	\$ 3,985,647	
Santa Ana Unified	Orange	McFadden Institute of Technology	57/66670-00-068	01/06/23	\$ 2,361,364	
Visalia Unified	Tulare	Pinkham Elementary	57/72256-00-038	01/09/23	\$ 1,390,315	
		John A. Sutter Middle		01/09/23		
Los Angeles Unified	Los Angeles		57/64733-00-754			\$ -
Novato Unified	Marin	Sinaloa Middle	57/65417-00-027	01/10/23		
San Bernardino City Unified	San Bernardino	San Gorgonio High	57/67876-00-122	01/10/23	\$ 2,010,909	
Novato Unified	Marin	Rancho Elementary	57/65417-00-028	01/17/23	\$ 408,328	
Arcadia Unified	Los Angeles	Baldwin Stocker Elementary	57/64261-00-001	01/18/23	\$ 5,336,064	
Ukiah Unified	Mendocino	Nokomis Elementary	57/65615-00-009	01/18/23	\$ 1,673,124	
Ukiah Unified	Mendocino	Oak Manor Elementary	57/65615-00-010	01/18/23	\$ 1,989,893	
San Juan Unified	Sacramento	San Juan High	57/67447-00-082	01/18/23	\$ 5,326,686	
Vallejo City Unified	Solano	Solano Widenmann Leadership Academy	57/70581-00-025	01/18/23	\$ 2,649,036	
Arcadia Unified	Los Angeles	Camino Grove Elementary	57/64261-00-002	01/19/23	\$ 5,335,432	
Los Angeles Unified	Los Angeles	Luther Burbank Middle	57/64733-00-755	01/19/23	\$ 1,971,135	
Arcadia Unified	Los Angeles	First Avenue Middle	57/64261-00-003	01/20/23	\$ 5,620,528	
Arcadia Unified	Los Angeles	Hugo Reid Elementary	57/64261-00-004	01/20/23	\$ 3,809,130	
Arcadia Unified	Los Angeles	Highland Oaks Elementary	57/64261-00-005	01/20/23	\$ 4,210,379	
Cutten Elementary	Humboldt	Cutten Elementary	57/62745-00-002	01/23/23	\$ 539,768	\$ -
San Juan Unified	Sacramento	John Barrett Middle	57/67447-00-083	01/23/23	\$ 4,282,903	\$ -
Lakeside Union Elementary	San Diego	Lakeside Farms Elementary	57/68189-00-010	01/23/23	\$ 916,671	\$ -
Alhambra Unified	Los Angeles	Martha Baldwin Elementary	57/75713-00-034	01/23/23	\$ 5,183,132	\$ -
Alhambra Unified	Los Angeles	Ramona Elementary	57/75713-00-035	01/23/23	\$ 6,086,692	
Alhambra Unified	Los Angeles	Ynez Elementary	57/75713-00-036	01/23/23	\$ 5,358,027	
Los Angeles Unified	Los Angeles	Andrew Carnegie Middle	57/64733-00-756	01/25/23	\$ 2,135,675	
Los Angeles Unified	Los Angeles	Ascot Avenue Elementary	57/64733-00-757	01/26/23	\$ 8,993,561	
Los Angeles Unified	Los Angeles	Westchester Cont High	57/64733-61-010	01/26/23	\$ 3,352,088	
Gravenstein Union Elementary	Sonoma	Hillcrest Middle	57/70714-00-004	01/26/23	\$ 858,950	
Meridian Elementary	Sutter	Meridian Elementary	57/71415-00-002	01/27/23	\$ 254,933	
Arcadia Unified	Los Angeles	Hugo Reid Elementary	57/64261-00-006	01/31/23	\$ 1,268,194	
Arcadia Unified	Los Angeles	Richard Henry Dana Middle	57/64261-00-007	01/31/23	\$ 4,458,083	
Arcadia Unified	Los Angeles	Longley Way Elementary	57/64261-00-007	01/31/23	\$ 3,971,635	
San Diego Unified	San Diego	De Portola Middle	57/68338-00-274	01/31/23	\$ 2,671,782	
Arcadia Unified	Los Angeles	Foothills Middle	57/64261-00-009	02/01/23	\$ 4,571,969	
nicadia Offilica	LOS Aligeles	i ooninis middie	31/04201-00-009	02/01/23	ψ 4,571,909	ψ -

					Estimated
		Application	50-04 Dato	Estimated State	Financial
Sito Namo					Hardship (b)
					\$ -
					·
	•				
					\$ -
					\$ -
					·
	,				
•					
					\$ -
					\$ -
<u> </u>					
<u> </u>					
·					
•					\$ -
•					
					\$ -
		57/65789-00-011			\$ -
igeles William An	derson Elementary	57/64691-00-012		\$ 1,290,478	\$ -
igeles William Gre	een Elementary	57/64691-00-013	03/13/23	\$ 1,487,579	\$ -
igeles Billy Mitche	ell Elementary	57/64691-00-014	03/13/23	\$ 1,027,578	\$ -
igeles Will Rogers	s Middle	57/64691-00-015	03/13/23	\$ 1,585,565	\$ -
igeles F. D. Roos	evelt Elementary	57/64691-00-016	03/13/23	\$ 1,238,677	\$ -
igeles Mark Twair	n Elementary	57/64691-00-017	03/13/23	\$ 606,652	\$ -
		57/67215-00-053	03/13/23		
	do Emerson Elementary	57/68338-00-275	03/15/23		
		57/68338-00-276	03/16/23		
	<u> </u>				
amardino   Camiei Ele	HIEHlary	31/13044-00-000	00/10/20	Ψ	Ψ
ernardino   Carmer Ele ernardino   Mojave Hig		57/75044-00-009	03/16/23	\$ 1,221,915	
1 i 1 i 1 c 1 c 1 i 1 i 1 i 1 i 1 i 1 i	ngeles South EI Mide ide Sierra Mide ide Jefferson E mento Starr King iego Lindo Park Durham Hi na Corona Creda Bancroft Mingeles Glenwood e Sierra Interda Bay Farm I gales Carson Seide John W. Ningeles Carson Seide John W. Ningeles Robert Frongeles Robert Frongeles Richard He San Jose Mingeles Cartes Aven ingeles Cartes Aven ingeles Christophe Calabash Charles Leigo Lakeside Fernardino Quail Vallemento Rio America ingeles William Aningeles William Aningeles William Gregeles William Gregeles F. D. Roosingeles Mark Twair ide Jackson Eliego Ralph Waleingo Kimbrough iego K	Ingeles South El Monte High ide Sierra Middle ide Jefferson Elementary mento Starr King K-8 iego Lindo Park Elementary Durham High na Corona Creek Elementary da Bancroft Middle ngeles Glenwood Elementary e Sierra Intermediate da Bay Farm Elementary a Gateway Community ngeles Carson Senior High ide John W. North high ngeles Jane Addams Middle mento Arcohe Elementary ngeles Robert Frost Middle ngeles Fries Avenue Elementary ngeles Richard Henry Dana Middle san Jose Middle ngeles Center Street Elementary ngeles Christopher Dena Elementary ngeles Charles Leroy Lowman Special Education and Car iego Lakeside Farms Elementary ernardino Pinon Hills Elementary ernardino Quail Valley Middle ngeles El Segundo High ngeles El Segundo High ngeles El Segundo Finon Hills Elementary ernardino Pinon Hills Elementary ernardino Rio Americano High ngeles William Anderson Elementary ngeles William Green Elementary ngeles William Green Elementary ngeles William Green Elementary ngeles William Green Elementary ngeles Richard Henry Bana Elementary ngeles William Green Elementary ngeles William Green Elementary ngeles Will Rogers Middle ngeles F. D. Roosevelt Elementary ngeles Mark Twain Elementary ide Jackson Elementary ide Ralph Waldo Emerson Elementary idego Ralph Waldo Emerson Elementary	igeles         South El Monte High         57/64519-00-000           ide         Sierra Middle         57/67215-00-050           ide         Jefferson Elementary         57/67215-00-051           mento         Starr King K-8         57/67447-00-084           iego         Lindo Park Elementary         57/68189-00-001           Durham High         57/61432-00-002           na         Corona Creek Elementary         57/70995-00-002           da         Bancroft Middle         57/61291-00-027           igeles         Glenwood Elementary         57/64733-38-025           e         Sierra Intermediate         57/66670-00-069           da         Bay Farm Elementary         57/614733-38-025           e         Sierra Intermediate         57/66670-00-069           da         Bay Farm Elementary         57/614733-00-052           rageles         Carson Senior High         57/614733-00-052           rageles         Carson Senior High         57/64691-00-011           mento         Arcohe Elementary         57/67215-00-052           rageles         Arcohe Elementary         57/67280-00-002           rageles         Robert Frost Middle         57/64733-00-758           rageles         Richard Henry Dana Middle	geles         South El Monte High         57/64519-00-005         02/02/23           ide         Sierra Middle         57/67215-00-050         02/02/23           ide         Jefferson Elementary         57/67215-00-050         02/08/23           ide         Jefferson Elementary         57/67215-00-051         02/08/23           mento         Starr King K-8         57/67447-00-084         02/08/23           iego         Lindo Park Elementary         57/68189-00-011         02/08/23           na         Corona Creek Elementary         57/76995-00-002         02/10/23           na         Corona Creek Elementary         57/61291-00-027         02/14/23           da         Bancroff Middle         57/61291-00-027         02/14/23           gele         Glemwood Elementary         57/6670-00-069         02/14/23           de         Sierra Intermediate         57/66670-00-069         02/14/23           da         Bay Farm Elementary         57/61119-00-005         02/21/23           geles         Carson Senior High         57/64733-54-028         02/21/23           igeles         Carson Senior High         57/64733-54-028         02/21/23           ingeles         John W. North high         57/64733-00-050         02/22/123	Site Name

						Estimated
			Application	50-04 Date	Estimated State	Financial
District	County	Site Name	Number	Received	Grant (a)	Hardship (b)
Hesperia Unified	San Bernardino	Mesa Grande Elementary	57/75044-00-011	03/16/23		\$ -
Hesperia Unified	San Bernardino	Cypress School of the Arts	57/75044-00-011	03/16/23	\$ 1,612,790	
Hesperia Unified	San Bernardino	Mesquite Trails Elementary	57/75044-00-012	03/16/23	\$ 882,470	
Hesperia Unified	San Bernardino	Kingston Elementary	57/75044-00-013	03/16/23		\$ -
Hesperia Unified	San Bernardino	Hollyvale Elementary	57/75044-00-015	03/16/23	\$ 876,384	
Hesperia Unified	San Bernardino	Hesperia High	57/75044-00-016	03/16/23	\$ 5,182,605	
Hesperia Unified	San Bernardino	Hesperia Junior High	57/75044-00-017	03/16/23	\$ 2,638,760	
Hesperia Unified	San Bernardino	Joshua Circle Elementary	57/75044-00-017	03/16/23	\$ 1,399,780	
Hesperia Unified	San Bernardino	Juniper Elementary	57/75044-00-019	03/16/23		\$ -
Hesperia Unified	San Bernardino	Lime Street Elementary	57/75044-00-019	03/16/23	\$ 1,430,210	
			57/75044-00-020	03/16/23		
Hesperia Unified	San Bernardino	Maple Elementary				\$ -
Hesperia Unified	San Bernardino	Cedar Middle	57/75044-00-022	03/16/23		\$ -
Hesperia Unified	San Bernardino	Eucalyptus Elementary	57/75044-00-023	03/16/23	\$ 821,610	
Hesperia Unified	San Bernardino	Sultana High	57/75044-00-024	03/16/23	\$ 4,466,310	
Hesperia Unified	San Bernardino	Canyon Ridge High	57/75044-00-025	03/16/23	\$ 2,359,560	
Hesperia Unified	San Bernardino	Mission Crest Elementary	57/75044-00-026	03/16/23	\$ 2,130,100	
Hesperia Unified	San Bernardino	Krystal School of Science, Math & Technology	57/75044-00-027	03/16/23	\$ 1,977,950	
Hesperia Unified	San Bernardino	Ranchero Middle	57/75044-00-028	03/16/23	\$ 3,218,000	
Hesperia Unified	San Bernardino	Topaz Preparatory Academy	57/75044-00-029	03/16/23	\$ 1,673,650	
San Diego Unified	San Diego	Bell Middle	57/68338-00-277	03/17/23	\$ 10,540,822	\$ -
Turlock Unified	Stanislaus	Wakefield Elementary	57/75739-00-018	03/17/23		\$ -
Los Angeles Unified	Los Angeles	Vinedale College Preparatory Academy	57/64733-38-026	03/20/23	\$ 2,321,950	<u> </u>
Greenfield Union Elementary	Monterey	Mary Chapa Academy	57/66035-00-005	03/20/23	\$ 6,429,682	
Los Angeles Unified	Los Angeles	Third Street Elementary	57/64733-00-763	03/21/23	\$ 2,288,158	\$ -
San Diego Unified	San Diego	Standley Middle	57/68338-00-278	03/21/23	\$ 838,047	\$ -
Turlock Unified	Stanislaus	Turlock Junior High	57/75739-00-019	03/21/23	\$ 10,297,025	\$ -
San Diego Unified	San Diego	Cadman Elementary	57/68338-00-279	03/22/23	\$ 644,690	\$ -
Los Angeles Unified	Los Angeles	Seventy-Fifth Street Elementary	57/64733-15-013	03/23/23	\$ 1,796,785	\$ -
Porterville Unified	Tulare	Porterville High	57/75523-00-017	03/23/23	\$ 1,105,787	\$ -
San Diego Unified	San Diego	Bird Rock Elementary	57/68338-00-280	03/24/23	\$ 800,953	\$ -
San Diego Unified	San Diego	Correia Middle	57/68338-00-281	03/24/23	\$ 385,679	\$ -
Los Angeles Unified	Los Angeles	Union Avenue Elementary	57/64733-11-015	03/29/23	\$ 2,723,732	
San Diego Unified	San Diego	Whitman Elementary	57/68338-00-282	04/03/23		\$ -
San Diego Unified	San Diego	Walker Elementary	57/68338-00-283	04/03/23		\$ -
Los Angeles Unified	Los Angeles	Amestoy Elementary	57/64733-33-023	04/04/23	\$ 3,197,802	
San Diego Unified	San Diego	Sandburg Elementary	57/68338-00-284	04/04/23	\$ 817,380	
San Diego Unified	San Diego	Pacific Beach Elementary	57/68338-00-285	04/04/23	\$ 468,926	
Los Angeles Unified	Los Angeles	Canoga Park Senior High	57/64733-00-764	04/05/23	\$ 6,080,588	
San Diego Unified	San Diego	Wangenheim Middle	57/68338-00-286	04/05/23	\$ 6,446,535	
San Diego Unified	San Diego	Knox Middle	57/68338-00-287	04/05/23	\$ 5,656,867	
Los Angeles Unified	Los Angeles	Crenshaw Science, Technology, Engineering, Mat		04/03/23	\$ 3,112,554	
Los Angeles Unified		John Marshall Senior High	57/64733-12-011	04/10/23		
	Los Angeles	•				
San Juan Unified	Sacramento	San Juan High	57/67447-00-086	04/10/23	\$ 1,741,614	φ -

		1				Estimated
			Application	50-04 Date	Estimated State	Financial
District	County	Site Name	Number	Received	Grant (a)	Hardship (b)
Anaheim Union High	Orange	Anaheim High	57/66431-01-004	04/11/23	\$ 6,467,598	
Los Angeles Unified	Los Angeles	Reseda Elementary	57/64733-00-766	04/12/23	\$ 573,961	
Los Angeles Unified	Los Angeles	West Hollywood Elementary	57/64733-00-767	04/12/23	\$ 3,127,116	
Los Angeles Unified	Los Angeles	Delevan Drive Elementary	57/64733-00-768	04/12/23	\$ 1,728,760	
Los Angeles Unified	Los Angeles	El Sereno Middle	57/64733-34-017	04/12/23		\$ -
Los Angeles Unified	Los Angeles	Verdugo Hills Senior High	57/64733-00-769	04/13/23		\$ -
Los Angeles Unified	Los Angeles		57/64733-08-008	04/13/23	\$ 5,016,138	
Los Angeles Unified	Los Angeles	John A. Sutter Middle	57/64733-00-770	04/18/23	\$ 1,607,414	
Los Angeles Unified	Los Angeles	Thomas A. Edison Middle	57/64733-00-771	04/24/23	\$ 4,853,716	
Los Angeles Unified	Los Angeles	Franklin Avenue Elementary	57/64733-12-012	04/24/23	\$ 1,477,456	
Monterey Peninsula Unified	Monterey	Del Monte Elementary	57/66092-00-044	04/24/23	\$ 367,044	
Benicia Unified	Solano	Benicia Middle	57/70524-00-020	04/24/23	\$ 764,404	
Castro Valley Unified	Alameda	Marshall Elementary	57/61150-00-038	04/27/23		\$ -
San Juan Unified	Sacramento	Earl Legette Elementary	57/67447-00-087	04/27/23		\$ -
Arcadia Unified	Los Angeles	Holly Avenue Elementary	57/64261-00-010	04/28/23	\$ 6,062,517	
Encinitas Union Elementary	San Diego	Flora Vista Elementary	57/68080-00-005	04/28/23	\$ 1,409,714	
Escondido Union	San Diego	Del Dios Academy of Arts and Sciences	57/68098-00-016	05/02/23	\$ 2,529,394	
Pajaro Valley Unified	Santa Cruz	Watsonville High	57/69799-00-026	05/02/23	\$ 3,239,243	
Temecula Valley Unified	Riverside	Temecula Valley High	57/75192-00-021	05/02/23		\$ -
Long Beach Unified	Los Angeles	Bancroft Middle	57/64725-00-055	05/03/23	\$ 6,036,771	
Jurupa Unified	Riverside	Troth Street Elementary	57/67090-00-018	05/03/23		\$ -
Pajaro Valley Unified	Santa Cruz	Pajaro Middle	57/69799-00-027	05/03/23		\$ -
Los Angeles Unified	Los Angeles	Fifty-Second Street Elementary	57/64733-14-006	05/04/23	\$ 1,759,023	
Anaheim Union High	Orange	Magnolia High	57/66431-00-003	05/08/23	\$ 3,855,164	
Cascade Union Elementary	Shasta	Meadow Lane Elementary	57/69914-00-006	05/08/23	\$ 413,493	
Novato Unified	Marin	Pleasant Valley Elementary	57/65417-00-030	05/09/23	\$ 337,283	
Sweetwater Union High	San Diego	Bonita Vista Senior High	57/68411-00-050	05/09/23	\$ 7,363,101	
Sweetwater Union High	San Diego	Mar Vista Senior High	57/68411-00-051	05/09/23	\$ 7,796,172	
Anaheim Union High	Orange	Western High	57/66431-07-001	05/11/23	\$ 8,253,521	\$ -
Santa Cruz City Elementary	Santa Cruz	Gault Elementary	57/69815-00-011	05/15/23	\$ 1,798,942	\$ -
Los Angeles Unified	Los Angeles	Nestle Avenue Charter	57/64733-00-772	05/16/23	\$ 688,832	\$ -
Los Angeles Unified	Los Angeles	Point Fermin Elementary	57/64733-20-025	05/16/23	\$ 1,308,963	\$ -
Los Angeles Unified	Los Angeles	Angeles Mesa Elementary	57/64733-00-773	05/17/23	\$ 1,268,963	\$ -
Los Angeles Unified	Los Angeles	Chatsworth Charter High	57/64733-00-774	05/17/23	\$ 1,805,509	\$ -
Los Angeles Unified	Los Angeles	South Shores/CSUDH Visual and Performing Arts	57/64733-42-019	05/17/23	\$ 1,110,412	\$ -
Los Angeles Unified	Los Angeles	Ulysses S. Grant Senior High	57/64733-00-775	05/18/23	\$ 27,997,883	\$ -
Los Gatos-Saratoga Union High	Santa Clara	Saratoga High	57/69534-00-003	05/18/23	\$ 1,377,679	\$ -
Sweetwater Union High	San Diego	Eastlake High	57/68411-00-052	05/22/23	\$ 5,859,355	\$ -
Los Angeles Unified	Los Angeles	Shenandoah Street Elementary	57/64733-30-004	05/23/23	\$ 2,114,572	\$ -
Snowline Joint Unified	San Bernardino	Wrightwood Elementary	57/73957-00-007	05/25/23	\$ 5,492,195	\$ -
Los Angeles Unified	Los Angeles	Chapman Elementary	57/64733-00-776	05/31/23	\$ 472,885	\$ -
Los Angeles Unified	Los Angeles	Phineas Banning Senior High	57/64733-32-027	05/31/23	\$ 1,959,242	\$ -
Los Angeles Unified	Los Angeles	Sierra Vista Elementary	57/64733-00-777	06/01/23	\$ 2,203,043	\$ -

						Estimated
			Application	50-04 Date	Estimated State	Financial
District	County	Site Name	Number	Received	Grant (a)	Hardship (b)
Los Angeles Unified	Los Angeles	Dixie Canyon Community Charter	57/64733-40-006	06/01/23		\$ -
Los Angeles Unified	Los Angeles	Orville Wright Engineering and Design Magnet	57/64733-61-011	06/01/23	\$ 3,037,889	
Los Angeles Unified	Los Angeles	Benjamin Franklin Senior High	57/64733-00-778	06/06/23		\$ -
Los Angeles Unified	Los Angeles	Bonita Street Elementary	57/64733-54-029	06/06/23		\$ -
Pomona Unified	Los Angeles	Pomona High	57/64907-00-052	06/07/23	\$ 10,068,962	
Los Angeles Unified		Dahlia Heights Elementary	57/64733-26-002	06/07/23	\$ 4,255,015	
	Los Angeles					
San Benito High	San Benito	Hollister High	57/67538-00-010	06/08/23	\$ 237,857	
Pajaro Valley Unified	Santa Cruz	Rio del Mar Elementary	57/69799-00-028	06/08/23		\$ -
Pajaro Valley Unified	Santa Cruz	Aptos High	57/69799-00-029	06/08/23		\$ -
Los Angeles Unified	Los Angeles	Castle Heights Elementary	57/64733-00-779	06/09/23	\$ 766,494	
San Diego Unified	San Diego	Sherman Elementary	57/68338-00-288	06/13/23	\$ 3,765,815	
Los Angeles Unified	Los Angeles	Seventy-Fourth Street Elementary	57/64733-00-780	06/14/23		\$ -
San Diego Unified	San Diego	Challenger Middle	57/68338-00-289	06/15/23	\$ 6,275,509	
Hemet Unified	Riverside	Ramona Elementary	57/67082-00-013	06/23/23	\$ 2,361,103	
Pomona Unified	Los Angeles	Ganesha High	57/64907-00-053	06/27/23	\$ 7,000,534	
East Side Union High	Santa Clara	William C. Overfelt High	57/69427-00-043	06/27/23	\$ 1,365,875	\$ -
Los Angeles Unified	Los Angeles	South Gate Middle	57/64733-16-013	06/28/23	\$ 1,611,380	\$ -
Chino Valley Unified	San Bernardino	Oak Ridge Elementary	57/67678-00-037	07/03/23	\$ 244,695	\$ -
Lucia Mar Unified	San Luis Obispo	Judkins Middle	57/68759-00-026	07/03/23	\$ 2,898,458	\$ -
Moreno Valley Unified	Riverside	Sunnymead Middle	57/67124-00-029	07/05/23	\$ 2,282,722	\$ -
Los Angeles Unified	Los Angeles	Haddon Avenue Elementary	57/64733-28-018	07/06/23	\$ 3,502,291	\$ -
Saugus Union	Los Angeles	Charles Helmers Elementary	57/64998-00-012	07/07/23	\$ 1,420,485	\$ -
Los Angeles Unified	Los Angeles	Wonderland Avenue Elementary	57/64733-00-781	07/10/23	\$ 5,030,116	\$ -
Franklin-McKinley Elementary	Santa Clara	Sylvandale Middle	57/69450-00-015	07/13/23	\$ 1,281,822	\$ -
Encinitas Union Elementary	San Diego	Capri Elementary	57/68080-00-006	07/14/23	\$ 952,330	\$ -
Benicia Unified	Solano	Mary Farmar Elementary	57/70524-00-021	07/14/23		\$ -
Benicia Unified	Solano	Robert Semple Elementary	57/70524-00-022	07/14/23		\$ -
Los Angeles Unified	Los Angeles	Charles Leroy Lowman Special Education and Car		07/17/23		\$ -
Los Gatos-Saratoga Union High	Santa Clara	Los Gatos High	57/69534-00-004	07/17/23		\$ -
Sanger Unified	Fresno	Lone Star Elementary	57/62414-00-020	07/18/23	\$ 1,317,455	<u> </u>
Sanger Unified	Fresno	Washington Academic Middle	57/62414-00-021	07/18/23	\$ 2,029,081	
Sanger Unified	Fresno	Jackson Elementary	57/62414-00-022	07/18/23	\$ 1,598,146	
Los Angeles Unified	Los Angeles		57/64733-00-783	07/18/23		\$ -
Los Angeles Unified	Los Angeles	Fifty-Fourth Street Elementary	57/64733-00-784	07/18/23		\$ -
Arcadia Unified	Los Angeles	Arcadia High	57/64261-00-011	07/20/23		\$ -
Walnut Creek Elementary	Contra Costa	Tice Creek	57/61812-00-007	07/24/23	\$ 2,434,208	
			57/61812-00-007			
Walnut Creek Elementary Los Angeles Unified	Contra Costa	Parkmead Elementary Independence Elementary	57/64733-00-785	07/24/23 07/24/23	\$ 814,031 \$ 1,382,777	
	Los Angeles		57/67199-00-003			
Perris Elementary	Riverside	Palms Elementary		07/24/23	\$ 968,667	
Perris Elementary	Riverside	Good Hope Elementary	57/67199-00-004	07/25/23	\$ 857,917	
Perris Elementary	Riverside	Enchanted Hills Elementary	57/67199-00-005	07/25/23	\$ 1,635,165	
Los Angeles Unified	Los Angeles	Farmdale Elementary	57/64733-34-018	07/26/23	\$ 437,576	
Los Angeles Unified	Los Angeles	James J. McBride Special Education Center	57/64733-42-020	07/27/23	\$ 812,007	<b>a</b> -

		T	,			Estimated
			Application	50-04 Date	Estimated State	Financial
District	County	Site Name	Number	Received	Grant (a)	Hardship (b)
Encinitas Union Elementary	San Diego	Paul Ecke-Central Elementary	57/68080-00-007	07/31/23	\$ 1,914,708	
Hueneme Elementary	Ventura	Fred L. Williams Elementary	57/72462-00-009	07/31/23	\$ 2,630,498	
Hueneme Elementary	Ventura	Charles Blackstock Junior High	57/72462-00-010	07/31/23	\$ 2,996,966	
Los Angeles Unified	Los Angeles	Reseda Charter High	57/64733-39-010	08/01/23	\$ 14,055,510	
Los Angeles Unified	Los Angeles	Colfax Charter Elementary	57/64733-00-786	08/02/23	\$ 4,683,474	
Hemet Unified	Riverside	West Valley High	57/67082-00-014	08/02/23	\$ 3,471,924	
Encinitas Union Elementary	San Diego	Olivenhain Pioneer Elementary	57/68080-00-008	08/02/23	\$ 3,454,587	
Encinitas Union Elementary	San Diego	Park Dale Lane Elementary	57/68080-00-009	08/02/23	\$ 532,571	
Fresno Unified	Fresno	Columbia Elementary	57/62166-00-149	08/03/23	\$ 793,404	\$ -
Saugus Union	Los Angeles	James Foster Elementary	57/64998-00-013	08/03/23	\$ 3,266,549	
Sanger Unified	Fresno	Lincoln Elementary	57/62414-00-023	08/04/23	\$ 1,998,341	
Sanger Unified	Fresno	Wilson Elementary	57/62414-00-024	08/04/23	\$ 1,587,589	
Los Angeles Unified	Los Angeles	Chatsworth Charter High	57/64733-00-787	08/04/23	\$ 3,084,925	
Saddleback Valley Unified	Orange	Foothill Ranch Elementary	57/73635-00-043	08/07/23	\$ 12,547,828	
Saugus Union	Los Angeles	Rosedell Elementary	57/64998-00-014	08/08/23	\$ 2,832,373	
Fowler Unified	Fresno	John Sutter Middle	57/62158-00-008	08/09/23	\$ 4,008,267	
Romoland Elementary	Riverside	Harvest Valley Elementary	57/67231-00-004	08/09/23	\$ 2,502,566	
Elk Grove Unified	Sacramento	Elk Grove High	57/67314-00-040	08/09/23	\$ 6,947,875	
Snowline Joint Unified	San Bernardino	Pinon Mesa Middle	57/73957-00-008	08/14/23	\$ 5,696,765	
Los Angeles Unified	Los Angeles	One Hundred Fifty-Sixth Street Elementary	57/64733-33-024	08/16/23	\$ 153,984	
Roseville Joint Union High	Placer	Granite Bay High	57/66928-00-008	08/16/23	\$ 3,124,732	
Sutter Union High	Sutter	Butte View High	57/71449-00-002	08/17/23	\$ 82,382	
Los Angeles Unified	Los Angeles	Paul Revere Charter Middle	57/64733-21-037	08/18/23	\$ 1,320,665	
Monterey Peninsula Unified	Monterey	J. C. Crumpton Elementary	57/66092-00-045	08/18/23	\$ 737,296	
Los Angeles Unified	Los Angeles	Venice Senior High	57/64733-00-788	08/23/23	\$ 8,494,608	
Lowell Joint	Orange	Rancho-Starbuck Intermediate	57/64766-00-006	08/24/23	\$ 6,981,766	
Long Beach Unified	Los Angeles	Birney Elementary	57/64725-00-056	08/25/23	\$ 6,173,097	
Liberty Union High	Contra Costa	Liberty High	57/61721-00-006	08/28/23	\$ 10,352,277	
Los Angeles Unified	Los Angeles	Millikan Midsite	57/64733-00-789	08/28/23	\$ 5,549,744	
Los Angeles Unified	Los Angeles	Belmont Senior High	57/64733-11-016	08/28/23	\$ 5,853,097	
Fallbrook Union High	San Diego	Ivy High (Continuation)	57/68122-00-003	08/29/23	\$ 1,120,216	
Encinitas Union Elementary	San Diego	Ocean Knoll Elementary	57/68080-00-010	08/30/23	\$ 922,570	
Los Angeles Unified	Los Angeles	First Street Elementary	57/64733-00-790	08/31/23	\$ 339,185	
Santa Ynez Valley Union High	Santa Barbara	Santa Ynez Valley Union High	57/69328-00-004	08/31/23	\$ 2,224,667	
Hueneme Elementary	Ventura	Art Haycox Elementary	57/72462-00-011	09/05/23	\$ 3,217,155	
Hueneme Elementary	Ventura	Julien Hathaway Elementary	57/72462-00-012	09/05/23	\$ 2,712,663	
Hueneme Elementary	Ventura	E. O. Green Junior High	57/72462-00-013	09/05/23	\$ 1,485,671	
Hueneme Elementary	Ventura	Ansgar Larsen Elementary	57/72462-00-014	09/05/23	\$ 2,204,141	
Hueneme Elementary	Ventura	Parkview Elementary	57/72462-00-015	09/05/23	\$ 1,931,062	
Long Beach Unified	Los Angeles	Emerson Parkside Academy	57/64725-00-057	09/06/23	\$ 1,299,606	
Kern County Office of Education	Kern	Claude W. Richardson Center	57/10157-00-001	09/08/23	\$ 2,203,188	
Castro Valley Unified	Alameda	Stanton Elementary	57/61150-00-039	09/08/23	\$ 464,430	
Wheatland Union High	Yuba	Wheatland Union High	57/72769-00-004	09/08/23	\$ 3,249,771	
I VI I Caliana Omon i ngn	l una	I VVII Caliana Onion i lign	1 31112103-00-004	03/00/23	Ψ 5,245,771	Ψ -

District							Estimated
Encinitas Union Elementary   San Diego   La Costa Heights Elementary   57/68080-00-011   09/11/23   3 4,269,864   \$ -				Application	50-04 Date	Estimated State	
Encinitas Union Elementary	District	County	Site Name	Number	Received	Grant (a)	Hardship (b)
Enominate Unified   Los Angeles   Los Ange	Encinitas Union Elementary	San Diego	La Costa Heights Elementary	57/68080-00-011	09/11/23	\$ 4,269,864	\$ -
Los Angeles Unified   Los Angeles   Hooper Avenue Elementary   57/64733-00-791   09/14/23   \$ 3,146,167   \$ - Los Angeles   Compton High   57/73437-01-045   09/14/23   \$ 818,525   \$ - Pleasanton Unified   Alameda   Henry P. Mohr Elementary   57/75101-00-020   09/15/23   \$ 585,286   \$ - Los Angeles   Los Ang	Encinitas Union Elementary	San Diego	Flora Vista Elementary	57/68080-00-012	09/11/23	\$ 1,274,904	\$ -
Los Angeles Unified	Encinitas Union Elementary	San Diego	Mission Estancia Elementary	57/68080-00-013	09/11/23	\$ 2,868,523	\$ -
Comption Unified	Los Angeles Unified	Los Angeles	Hooper Avenue Elementary	57/64733-00-791	09/14/23	\$ 3,146,167	\$ -
Pleasanton Unified	Los Angeles Unified	Los Angeles	John F. Kennedy High	57/64733-00-792	09/14/23	\$ 21,141,957	\$ -
Pleasanton Unified	Compton Unified	Los Angeles	Compton High	57/73437-01-045	09/14/23	\$ 819,525	\$ -
Los Angeles Unified	Pleasanton Unified	Alameda	Henry P. Mohr Elementary	57/75101-00-020	09/15/23	\$ 1,049,800	\$ -
Pleasanton Unified	Pleasanton Unified	Alameda	Walnut Grove Elementary	57/75101-00-021	09/15/23	\$ 585,286	\$ -
El Rancho Unified	Los Angeles Unified	Los Angeles	Rudecinda Sepulveda Dodson Middle	57/64733-20-026	09/19/23	\$ 7,637,674	\$ -
San Laendro Unified	Pleasanton Unified		Harvest Park Middle	57/75101-00-022	09/19/23	\$ 1,262,968	\$ -
San Leandro Unified	El Rancho Unified	Los Angeles	El Rancho High	57/64527-00-017	09/20/23	\$ 2,417,247	\$ -
Vallejo City Unified	San Leandro Unified		John Muir Middle	57/61291-00-028	09/21/23	\$ 431,416	\$ -
Vallejo City Unified	Templeton Unified	San Luis Obispo	Templeton High	57/68841-00-007	09/25/23	\$ 750,950	\$ -
Vallejo City Unified	Vallejo City Unified	Solano	Annie Pennycook Elementary	57/70581-00-026	09/25/23	\$ 476,165	\$ -
Vallejo City Unified		Solano		57/70581-00-027	09/25/23	\$ 452,945	\$ -
Vallejo City Unified	Vallejo City Unified	Solano	Johnston Cooper Elementary	57/70581-00-028	09/25/23		\$ -
Los Angeles Unified							
Los Angeles Unified		Los Angeles	University High School Charter	57/64733-21-038	09/27/23	\$ 3,568,880	\$ -
Palm Springs Unified				57/64733-00-793	09/29/23	\$ 3,083,406	\$ -
Los Angeles Unified			Della S. Lindley Elementary	57/67173-00-014	10/03/23	\$ 4,931,233	\$ -
Ukiah Unified		Los Angeles		57/64733-00-794	10/04/23		
Ukiah Unified			Pomolita Middle	57/65615-00-011	10/04/23		
Pierce Joint Unified	Ukiah Unified	Mendocino	South Valley High		10/04/23		
Ukiah Unified	Pierce Joint Unified	Colusa		57/61614-00-010			\$ -
Los Angeles Unified		Mendocino					
Red Bluff Union Elementary   Tehama   Jackson Heights Elementary   57/71621-00-003   10/11/23   \$ 2,333,183   \$ - Red Bluff Union Elementary   Tehama   William M. Metteer Elementary   57/71621-00-004   10/11/23   \$ 1,298,530   \$ - Red Bluff Union Elementary   Tehama   Vista Preparatory Academy   57/71621-00-005   10/11/23   \$ 3,055,438   \$ - Tehama   Vista Preparatory Academy   57/71621-00-005   10/11/23   \$ 3,055,438   \$ - Tehama   Vista Preparatory Academy   57/75192-00-002   10/13/23   \$ 9,321,701   \$ - Val Verde Unified   Riverside   Vista Verde Middle   57/75242-00-014   10/13/23   \$ 1,437,270   \$ - Val Verde Unified   Marin   Novato High   57/65417-00-031   10/16/23   \$ 600,562   \$ - Val Verde Unified   Marin   Lu Sutton Elementary   57/65417-00-032   10/16/23   \$ 396,046   \$ - Val Verde Unified   Los Angeles Unified   Los Angeles Sunland Elementary   57/64317-00-032   10/16/23   \$ 1,459,668   \$ - Val Verde Unified   Val Ver	Los Angeles Unified	Los Angeles					
Red Bluff Union Elementary         Tehama         William M. Metteer Elementary         57/71621-00-004         10/11/23         \$ 1,298,530         \$ -           Red Bluff Union Elementary         Tehama         Vista Preparatory Academy         57/71621-00-005         10/11/23         \$ 3,055,438         \$ -           Temecula Valley Unified         Riverside         Chaparral High         57/75192-00-022         10/13/23         \$ 9,321,701         \$ -           Val Verde Unified         Riverside         Vista Verde Middle         57/75242-00-014         10/13/23         \$ 1,437,270         \$ -           Novato Unified         Marin         Novato High         57/65417-00-031         10/16/23         600,562         \$ -           Novato Unified         Marin         Lu Sutton Elementary         57/65417-00-032         10/16/23         306,046         \$ -           Los Angeles Unified         Los Angeles         Sunland Elementary         57/64733-00-796         10/18/23         1,149,668         \$ -           Greenfield Union Elementary         Monterey         Oak Avenue Elementary         57/66035-00-006         10/18/23         1,359,206         \$ -           Greenfield Union Elementary         Contra Costa         John Swett Elementary         57/61739-00-013         10/19/23         1,570,807 <t< td=""><td></td><td></td><td></td><td></td><td></td><td></td><td></td></t<>							
Red Bluff Union Elementary   Tehama   Vista Preparatory Academy   57/71621-00-005   10/11/23   \$ 3,055,438   \$ - Temecula Valley Unified   Riverside   Chaparral High   57/75192-00-022   10/13/23   \$ 9,321,701   \$ - Val Verde Unified   Riverside   Vista Verde Middle   57/75242-00-014   10/13/23   \$ 1,437,270   \$ - Novato Unified   Marin   Novato High   57/65417-00-031   10/16/23   \$ 600,562   \$ - Novato Unified   Marin   Lu Sutton Elementary   57/65417-00-032   10/16/23   \$ 396,046   \$ - Los Angeles Unified   Los Angeles   Sunland Elementary   57/64733-00-796   10/18/23   \$ 1,49,668   \$ - Riverside   Vista Verde Middle   S7/65417-00-032   10/16/23   \$ 396,046   \$ - Riverside   Vista Verde Middle   S7/64733-00-796   10/18/23   \$ 1,49,668   \$ - Riverside   Vista Verde Middle   S7/64733-00-796   10/18/23   \$ 1,359,206   \$ - Riverside   Vista Verde Middle   S7/64733-00-006   10/18/23   \$ 1,359,206   \$ - Riverside   Vista Verde Middle   S7/64733-00-013   10/19/23   \$ 1,570,807   \$ - Riverside   Vista Verde Middle   S7/64731-00-002   10/18/23   \$ 1,761,468   \$ - Riverside   Vista Verde Middle   S7/64311-00-008   10/20/23   \$ 1,761,468   \$ - Riverside   Vista Middle   S7/64311-00-008   10/20/23   \$ 1,761,468   \$ - Riverside   Vista Middle   S7/64311-00-001   10/23/23   \$ 3,544,236   \$ - Riverside   Vista Middle   S7/64311-00-009   10/26/23   \$ 1,236,723   \$ - Riverside   Vista Middle   S7/64311-00-009   10/26/23   \$ 1,236,723   \$ - Riverside   Vista Middle   S7/64733-42-021   10/26/23   \$ 1,896,897   \$ - Riverside   Vista							\$ -
Temecula Valley Unified   Riverside   Chaparral High   57/75192-00-022   10/13/23   \$ 9,321,701   \$ - Val Verde Unified   Riverside   Vista Verde Middle   57/75242-00-014   10/13/23   \$ 1,437,270   \$ - Novato Unified   Marin   Novato High   57/65417-00-031   10/16/23   \$ 600,562   \$ - Novato Unified   Marin   Lu Sutton Elementary   57/65417-00-032   10/16/23   \$ 396,046   \$ - Los Angeles Unified   Los Angeles   Sunland Elementary   57/664733-00-796   10/18/23   \$ 1,149,668   \$ - Greenfield Union Elementary   Monterey   Oak Avenue Elementary   57/66035-00-006   10/18/23   \$ 1,359,206   \$ - Martinez Unified   Contra Costa   John Swett Elementary   57/61739-00-013   10/19/23   \$ 1,570,807   \$ - Fontana Unified   San Bernardino   Sequoia Middle   57/67710-00-029   10/19/23   \$ 1,761,468   \$ - Beverly Hills Unified   Los Angeles   Beverly Hills High   57/64311-00-008   10/20/23   \$ 590,432   \$ - Chico Unified   Butte   McManus (John A.) Elementary   57/64311-00-009   10/26/23   \$ 1,236,723   \$ - Beverly Hills Unified   Los Angeles   Beverly Vista Middle   57/64733-42-021   10/26/23   \$ 1,896,897   \$ - Santa Rosa High   Sonoma   Santa Rosa High   57/70920-00-015   10/27/23   \$ 3,909,074   \$ - Santa Rosa High   Sonoma   Santa Rosa High   57/70920-00-015   10/27/23   \$ 3,909,074   \$ - Santa Rosa High   Sonoma   Santa Rosa High		Tehama			10/11/23		\$ -
Val Verde Unified         Riverside         Vista Verde Middle         57/75242-00-014         10/13/23         \$ 1,437,270         \$ -           Novato Unified         Marin         Novato High         57/65417-00-031         10/16/23         \$ 600,562         \$ -           Novato Unified         Marin         Lu Sutton Elementary         57/65417-00-032         10/16/23         \$ 396,046         \$ -           Los Angeles Unified         Los Angeles         Sunland Elementary         57/64733-00-796         10/18/23         \$ 1,149,668         \$ -           Greenfield Union Elementary         Monterey         Oak Avenue Elementary         57/66035-00-006         10/18/23         \$ 1,359,206         \$ -           Martinez Unified         Contra Costa         John Swett Elementary         57/61739-00-013         10/19/23         \$ 1,570,807         \$ -           Fontana Unified         San Bernardino         Sequoia Middle         57/61739-00-013         10/19/23         \$ 1,761,468         \$ -           Beverly Hills Unified         Los Angeles         Beverly Hills High         57/64311-00-0029         10/19/23         \$ 590,432         \$ -           Chico Unified         Butte         McManus (John A.) Elementary         57/64311-00-009         10/23/23         \$ 3,544,236         \$ - <t< td=""><td>Temecula Valley Unified</td><td>Riverside</td><td></td><td>57/75192-00-022</td><td>10/13/23</td><td>\$ 9,321,701</td><td>\$ -</td></t<>	Temecula Valley Unified	Riverside		57/75192-00-022	10/13/23	\$ 9,321,701	\$ -
Novato Unified         Marin         Novato High         57/65417-00-031         10/16/23         600,562         \$         -           Novato Unified         Marin         Lu Sutton Elementary         57/65417-00-032         10/16/23         396,046         \$         -           Los Angeles Unified         Los Angeles         Sunland Elementary         57/64733-00-796         10/18/23         1,149,668         \$         -           Greenfield Union Elementary         Monterey         Oak Avenue Elementary         57/66035-00-006         10/18/23         1,359,206         \$         -           Martinez Unified         Contra Costa         John Swett Elementary         57/61739-00-013         10/19/23         1,570,807         \$         -           Fontana Unified         San Bernardino         Sequoia Middle         57/67710-00-029         10/19/23         1,761,468         \$         -           Beverly Hills Unified         Los Angeles         Beverly Hills High         57/64311-00-008         10/20/23         590,432         \$         -           Chico Unified         Butte         McManus (John A.) Elementary         57/64311-00-009         10/26/23         3,544,236         \$         -           Beverly Hills Unified         Los Angeles         Beverly Vista Middle <td></td> <td>Riverside</td> <td></td> <td>57/75242-00-014</td> <td>10/13/23</td> <td>\$ 1,437,270</td> <td>\$ -</td>		Riverside		57/75242-00-014	10/13/23	\$ 1,437,270	\$ -
Novato Unified         Marin         Lu Sutton Elementary         57/65417-00-032         10/16/23         \$ 396,046         \$ -           Los Angeles Unified         Los Angeles         Sunland Elementary         57/64733-00-796         10/18/23         \$ 1,149,668         \$ -           Greenfield Union Elementary         Monterey         Oak Avenue Elementary         57/66035-00-006         10/18/23         \$ 1,359,206         \$ -           Martinez Unified         Contra Costa         John Swett Elementary         57/61739-00-013         10/19/23         \$ 1,570,807         \$ -           Fontana Unified         San Bernardino         Sequoia Middle         57/67710-00-029         10/19/23         \$ 1,761,468         \$ -           Beverly Hills Unified         Los Angeles         Beverly Hills High         57/64311-00-008         10/20/23         \$ 590,432         \$ -           Chico Unified         Butte         McManus (John A.) Elementary         57/64311-00-001         10/23/23         \$ 3,544,236         \$ -           Beverly Hills Unified         Los Angeles         Beverly Vista Middle         57/64311-00-009         10/26/23         1,236,723         \$ -           Los Angeles Unified         Los Angeles         Paseo del Rey Fundamental         57/64733-42-021         10/26/23         1,896,897	Novato Unified	Marin	Novato High	57/65417-00-031	10/16/23		\$ -
Los Angeles Unified         Los Angeles         Sunland Elementary         57/64733-00-796         10/18/23         \$ 1,149,668         \$ -           Greenfield Union Elementary         Monterey         Oak Avenue Elementary         57/66035-00-006         10/18/23         \$ 1,359,206         \$ -           Martinez Unified         Contra Costa         John Swett Elementary         57/61739-00-013         10/19/23         \$ 1,570,807         \$ -           Fontana Unified         San Bernardino         Sequoia Middle         57/67710-00-029         10/19/23         \$ 1,761,468         \$ -           Beverly Hills Unified         Los Angeles         Beverly Hills High         57/64311-00-008         10/20/23         \$ 590,432         \$ -           Chico Unified         Butte         McManus (John A.) Elementary         57/61424-00-012         10/23/23         \$ 3,544,236         \$ -           Beverly Hills Unified         Los Angeles         Beverly Vista Middle         57/64311-00-009         10/26/23         \$ 1,236,723         \$ -           Los Angeles Unified         Los Angeles         Paseo del Rey Fundamental         57/64733-42-021         10/26/23         \$ 1,896,897         \$ -           Santa Rosa High         57/70920-00-015         10/27/23         \$ 3,909,074         \$ -	Novato Unified		Lu Sutton Elementary	57/65417-00-032	10/16/23		\$ -
Greenfield Union Elementary         Monterey         Oak Avenue Elementary         57/66035-00-006         10/18/23         \$ 1,359,206         \$ -           Martinez Unified         Contra Costa         John Swett Elementary         57/61739-00-013         10/19/23         \$ 1,570,807         \$ -           Fontana Unified         San Bernardino         Sequoia Middle         57/67710-00-029         10/19/23         \$ 1,761,468         \$ -           Beverly Hills Unified         Los Angeles         Beverly Hills High         57/64311-00-008         10/20/23         \$ 590,432         \$ -           Chico Unified         Butte         McManus (John A.) Elementary         57/61424-00-012         10/23/23         \$ 3,544,236         \$ -           Beverly Hills Unified         Los Angeles         Beverly Vista Middle         57/64311-00-009         10/26/23         \$ 1,236,723         \$ -           Los Angeles Unified         Los Angeles         Paseo del Rey Fundamental         57/64733-42-021         10/26/23         \$ 1,896,897         \$ -           Santa Rosa High         57/70920-00-015         10/27/23         \$ 3,909,074         \$ -	Los Angeles Unified	Los Angeles		57/64733-00-796	10/18/23		
Martinez Unified         Contra Costa         John Swett Elementary         57/61739-00-013         10/19/23         \$ 1,570,807         \$ -           Fontana Unified         San Bernardino         Sequoia Middle         57/67710-00-029         10/19/23         \$ 1,761,468         \$ -           Beverly Hills Unified         Los Angeles         Beverly Hills High         57/64311-00-008         10/20/23         \$ 590,432         \$ -           Chico Unified         Butte         McManus (John A.) Elementary         57/61424-00-012         10/23/23         \$ 3,544,236         \$ -           Beverly Hills Unified         Los Angeles         Beverly Vista Middle         57/64311-00-009         10/26/23         \$ 1,236,723         \$ -           Los Angeles Unified         Los Angeles         Paseo del Rey Fundamental         57/64733-42-021         10/26/23         \$ 1,896,897         \$ -           Santa Rosa High         57/70920-00-015         10/27/23         \$ 3,909,074         \$ -				57/66035-00-006	10/18/23		\$ -
Fontana Unified         San Bernardino         Sequoia Middle         57/67710-00-029         10/19/23         \$ 1,761,468         \$ -           Beverly Hills Unified         Los Angeles         Beverly Hills High         57/64311-00-008         10/20/23         \$ 590,432         \$ -           Chico Unified         Butte         McManus (John A.) Elementary         57/61424-00-012         10/23/23         \$ 3,544,236         \$ -           Beverly Hills Unified         Los Angeles         Beverly Vista Middle         57/64311-00-009         10/26/23         \$ 1,236,723         \$ -           Los Angeles Unified         Los Angeles         Paseo del Rey Fundamental         57/64733-42-021         10/26/23         \$ 1,896,897         \$ -           Santa Rosa High         57/70920-00-015         10/27/23         \$ 3,909,074         \$ -							\$ -
Beverly Hills Unified         Los Angeles         Beverly Hills High         57/64311-00-008         10/20/23         \$ 590,432         \$ -           Chico Unified         Butte         McManus (John A.) Elementary         57/61424-00-012         10/23/23         \$ 3,544,236         \$ -           Beverly Hills Unified         Los Angeles         Beverly Vista Middle         57/64311-00-009         10/26/23         \$ 1,236,723         \$ -           Los Angeles Unified         Los Angeles         Paseo del Rey Fundamental         57/64733-42-021         10/26/23         \$ 1,896,897         \$ -           Santa Rosa High         57/70920-00-015         10/27/23         \$ 3,909,074         \$ -	Fontana Unified	San Bernardino					
Chico Unified         Butte         McManus (John A.) Elementary         57/61424-00-012         10/23/23         \$ 3,544,236         \$ -           Beverly Hills Unified         Los Angeles         Beverly Vista Middle         57/64311-00-009         10/26/23         \$ 1,236,723         \$ -           Los Angeles Unified         Los Angeles         Paseo del Rey Fundamental         57/64733-42-021         10/26/23         \$ 1,896,897         \$ -           Santa Rosa High         57/70920-00-015         10/27/23         \$ 3,909,074         \$ -							
Beverly Hills Unified         Los Angeles         Beverly Vista Middle         57/64311-00-009         10/26/23         \$ 1,236,723         \$ -           Los Angeles Unified         Los Angeles         Paseo del Rey Fundamental         57/64733-42-021         10/26/23         \$ 1,896,897         \$ -           Santa Rosa High         57/70920-00-015         10/27/23         \$ 3,909,074         \$ -			<u> </u>				
Los Angeles Unified         Los Angeles         Paseo del Rey Fundamental         57/64733-42-021         10/26/23         \$ 1,896,897         \$ -           Santa Rosa High         57/70920-00-015         10/27/23         \$ 3,909,074         \$ -							
Santa Rosa High   Sonoma   Santa Rosa High   57/70920-00-015   10/27/23   \$ 3,909,074   \$ -			1				
	Saucelito Elementary	Tulare	Saucelito Elementary	57/72108-00-001	10/27/23		

District County Site Name Application Number Received Grant (a)  Alameda Unified Alameda Amelia Earhart Elementary 57/61119-00-026 10/30/23 \$ 844,13	e Financial Hardship (b)
Alameda Unified         Alameda         Amelia Earhart Elementary         57/61119-00-026         10/30/23         \$ 844,13	Hardship (b)
	5 \$ -
Azusa Unified   Los Angeles   Center Middle   57/64279-00-031   10/30/23   \$ 2,378,51	
Fountain Valley Elementary Orange Plavan (Urbain H.) Elementary 57/66498-00-022 10/30/23 \$ 1,981,59	5 \$ -
Santa Rosa Elementary   Sonoma   Brook Hill Elementary   57/70912-00-012   10/30/23   \$ 1,166,63	5 \$ -
Los Angeles Unified Los Angeles Griffith Junior High School Magnet 57/64733-00-797 10/31/23 \$ 802,40	3 \$ -
Fresno Unified Fresno Yosemite Middle 57/62166-00-150 11/06/23 \$ 2,442,45	' \$ -
El Rancho Unified         Los Angeles         Rio Vista Elementary         57/64527-00-018         11/08/23         \$ 416,64	\$ -
Lynwood Unified	3 \$ -
Lynwood Unified	- \$
El Rancho Unified Los Angeles North Park Academy of the Arts 57/64527-00-019 11/09/23 \$ 1,757,86	9 \$ -
Los Angeles Unified	
Los Angeles Unified Los Angeles Woodlake Avenue Elementary 57/64733-00-799 11/09/23 \$ 2,695,88	) \$ -
Santa Ana Unified Orange Jefferson Elementary 57/66670-00-070 11/09/23 \$ 1,805,34	5 \$ -
Los Angeles Unified Los Angeles Balboa Gifted/High Ability Magnet Elementary 57/64733-00-800 11/13/23 \$ 894,33	3 \$ -
Benicia Unified Solano Benicia High 57/70524-00-023 11/14/23 \$ 3,516,12	
El Rancho Unified Los Angeles Rivera Middle 57/64527-00-020 11/15/23 \$ 1,994,55	\$ -
Mill Valley Elementary Marin Strawberry Point Elementary 57/65391-00-010 11/16/23 \$ 734,37	
Moreno Valley Unified Riverside Valley View High 57/67124-00-030 11/16/23 \$ 25,711,42	' \$ -
Moreno Valley Unified Riverside Box Springs Elementary 57/67124-00-031 11/16/23 \$ 184,69	' \$ -
Moreno Valley Unified Riverside Sugar Hill Elementary 57/67124-00-032 11/16/23 \$ 4,445,48	) \$ -
Santa Rosa High   Sonoma   Maria Carrillo High   57/70920-00-016   11/16/23   \$ 4,961,40	3 \$ -
Pleasanton Unified         Alameda         Donlon Elementary         57/75101-00-023         11/16/23         \$ 832,75	
Pleasanton Unified Alameda Harvest Park Middle 57/75101-00-024 11/16/23 \$ 462,79	
Los Angeles Unified Los Angeles Andasol Avenue Elementary 57/64733-00-801 11/17/23 \$ 962,27	\$ -
Siskiyou Union High   Siskiyou   Mount Shasta High   57/70466-00-004   11/20/23   \$ 1,141,34	2 \$ -
Siskiyou Union High   Siskiyou   Weed High   57/70466-00-005   11/20/23   \$ 1,154,39	- \$
Los Angeles Unified Los Angeles Fair Avenue Elementary 57/64733-22-016 11/21/23 \$ 1,803,26	5 \$ -
Lynwood Unified	3 \$ -
Lynwood Unified	- \$
El Rancho Unified Los Angeles Valencia Academy of the Arts 57/64527-00-021 11/22/23 \$ 833,28	3 \$ -
Los Angeles Unified Los Angeles Thomas Starr King Middle School Film and Media 57/64733-00-802 11/22/23 \$ 2,382,52	\$ -
Los Angeles Unified Los Angeles Second Street Elementary 57/64733-00-803 11/28/23 \$ 636,90	) \$ -
Anaheim Union High	
Mt. Diablo Unified   Contra Costa   Ayers Elementary   57/61754-00-097   11/30/23   \$ 547,89	3 \$ -
Mt. Diablo Unified   Contra Costa   Sequoia Elementary   57/61754-00-098   11/30/23   \$ 133,68	3 \$ -
Mt. Diablo Unified Contra Costa Sun Terrace Elementary 57/61754-00-099 11/30/23 \$ 549,13	3 \$ -
Mt. Diablo Unified   Contra Costa   Valley View Middle   57/61754-00-100   11/30/23   \$ 270,22	' \$ -
Anaheim Union High	
Los Angeles Unified Los Angeles Albion Street Elementary 57/64733-00-804 12/07/23 \$ 1,288,08	
San Lorenzo Valley Unified Santa Cruz SLVUSD Charter 57/69807-00-005 12/08/23 \$ 800,48	
	5 \$ 5,916
Fontana Unified San Bernardino Oleander Elementary 57/67710-00-030 12/11/23 \$ 1,241,35	
Alhambra Unified Los Angeles Garfield Elementary 57/75713-00-037 12/12/23 \$ 5,425,98	

						Estimated
			Application	50-04 Date	Estimated State	Financial
District	County	Site Name	Number	Received	Grant (a)	Hardship (b)
Hueneme Elementary	Ventura	Sunkist Elementary	57/72462-00-016	12/13/23	\$ 1,965,916	\$ -
Hueneme Elementary	Ventura	Hollywood Beach Elementary	57/72462-00-017	12/13/23	\$ 714,248	
West Contra Costa Unified	Contra Costa	Lake Elementary	57/61796-00-056	12/14/23	\$ 3,027,337	
West Contra Costa Unified	Contra Costa	Hercules High	57/61796-00-057	12/14/23	\$ 2,397,009	
West Contra Costa Unified	Contra Costa	Hercules Middle	57/61796-00-058	12/14/23	\$ 2,512,365	
Tehama County Department of Education	Tehama	Gerber Elementary	57/10520-00-001	12/15/23	\$ 130,923	
Palo Alto Unified	Santa Clara	Palo Verde Elementary	57/69641-00-034	12/20/23	\$ 732,592	
Palo Alto Unified	Santa Clara	Ellen Fletcher Middle	57/69641-00-035	12/20/23	\$ 1,113,846	
Colton Joint Unified	San Bernardino	Terrace Hills Middle	57/67686-00-028	12/26/23	\$ 2,877,321	
Capistrano Unified	Orange	Dana Hills High	57/66464-00-029	01/02/24	\$ 13,307,712	
Hueneme Elementary	Ventura	Richard Bard Elementary	57/72462-00-018	01/03/24	\$ 992,010	
Fremont Union High	Santa Clara	Homestead High	57/69468-00-020	01/09/24	\$ 3,071,357	
Temecula Valley Unified	Riverside	Chaparral High	57/75192-00-023	01/09/24	\$ 5,415,464	
Murrieta Valley Unified	Riverside	Avaxat Elementary	57/75200-00-013	01/12/24	\$ 633,127	
Murrieta Valley Unified	Riverside	Alta Murrieta Elementary	57/75200-00-014	01/12/24		\$ -
Vacaville Unified	Solano	Alamo Elementary	57/70573-00-020	01/15/24	\$ 3,297,274	\$ -
Los Angeles Unified	Los Angeles	Thomas Starr King Middle School Film and Media	57/64733-00-805	01/16/24	\$ 2,366,078	
Los Angeles Unified	Los Angeles	Alexandria Avenue Elementary	57/64733-00-806	01/16/24	\$ 953,663	
Delphic Elementary	Siskiyou	Delphic Elementary	57/70227-00-001	01/16/24	\$ 45,645	
Los Angeles Unified	Los Ángeles	Norwood Street Elementary	57/64733-00-807	01/17/24	\$ 4,762,209	
Middletown Unified	Lake	Coyote Valley Elementary	57/64055-00-004	01/18/24	\$ 1,390,315	
Waterford Unified	Stanislaus	Richard M. Moon Primary	57/75572-00-007	01/19/24	\$ 4,013,253	
Flournoy Union Elementary	Tehama	Flournoy Elementary	57/71530-00-001	01/22/24	\$ 41,763	
Fresno Unified	Fresno	Addams Elementary	57/62166-00-151	01/25/24	\$ 1,505,136	\$ -
Newman-Crows Landing Unified	Stanislaus	Orestimba High	57/73601-00-005	01/25/24	\$ 1,432,425	
Los Angeles Unified	Los Angeles	Annandale Elementary	57/64733-00-808	01/26/24	\$ 1,473,555	\$ -
Fremont Unified	Alameda	William Hopkins Junior High	57/61176-00-057	01/29/24	\$ 1,017,944	\$ -
Chula Vista Elementary	San Diego	Allen (Ella B.) Elementary	57/68023-00-021	01/30/24	\$ 3,190,075	\$ -
Chula Vista Elementary	San Diego	Vista Square Elementary	57/68023-00-022	01/30/24	\$ 2,233,053	\$ -
Mammoth Unified	Mono	Mammoth High	57/73692-00-003	01/31/24	\$ 321,989	
Red Bluff Union Elementary	Tehama	Vista Preparatory Academy	57/71621-00-006	02/01/24	\$ 4,316,865	
Red Bluff Union Elementary	Tehama	William M. Metteer Elementary	57/71621-00-007	02/01/24	\$ 3,220,508	
Red Bluff Union Elementary	Tehama	Jackson Heights Elementary	57/71621-00-008	02/01/24	\$ 3,358,217	\$ -
Washington Unified	Fresno	West Fresno Elementary	57/76778-00-005	02/01/24	\$ 1,068,504	\$ -
Los Angeles Unified	Los Angeles	Emerson (Ralph Waldo) Junior M	57/64733-21-039	02/05/24	\$ 641,170	\$ -
Snowline Joint Unified	San Bernardino	Phelan Elementary	57/73957-00-005	02/05/24	\$ 6,658,638	\$ -
Alhambra Unified	Los Angeles	Mark Keppel High	57/75713-00-038	02/05/24	\$ 3,759,536	\$ -
Alhambra Unified	Los Angeles	Alhambra High	57/75713-00-039	02/05/24	\$ 13,898,152	\$ -
Le Grand Union Elementary	Merced	Le Grand Elementary	57/65722-00-003	02/06/24	\$ 391,338	\$ 260,892
Hayward Unified	Alameda	Fairview Elementary	57/61192-00-010	02/07/24	\$ 3,374,810	
Hayward Unified	Alameda	Glassbrook Elementary	57/61192-00-011	02/07/24	\$ 3,024,191	
Hayward Unified	Alameda	Martin Luther King, Jr. Middle	57/61192-00-012	02/07/24	\$ 4,514,850	\$ -
Hayward Unified	Alameda	Tyrrell Elementary	57/61192-00-013	02/07/24	\$ 3,639,030	\$ -

District							Estimated
District				Application	50-04 Date	Estimated State	
Hayward Unified   Alameda   Park Elementary   57/61192-00-015   0207/24   \$1.819.567   \$1.944   \$1.9	District	County	Site Name				
Hayward Unified   Alameda   Hayward High   57/61192-00-16   2077/24   \$1,819,567   \$   \$   \$   \$   \$   \$   \$   \$   \$	Hayward Unified		Park Elementary	57/61192-00-014	02/07/24		
Hayward Unified   Alameda   Tennyson High   5761192.00-016   02/07/24   \$ 1,293.708   \$ 1. Hayward Unified   Alameda   Cesar Chavez Middle   5761192.00-017   02/07/24   \$ 3,245.511   \$ 1. Hayward Unified   Alameda   Cesar Chavez Middle   5761192.00-018   02/07/24   \$ 3,245.511   \$ 1. Hayward Unified   Alameda   Cesar Chavez Middle   5761192.00-018   02/07/24   \$ 3,089.272   \$ 1. Hayward Unified   Alameda   Eden Gardens Elementary   5761192.00-020   02/07/24   \$ 3,089.272   \$ 1. Hayward Unified   Alameda   Eden Gardens Elementary   5761192.00-020   02/07/24   \$ 3,089.802   \$ 2. Hayward Unified   Alameda   Subafer Park Elementary   5761192.00-020   02/07/24   \$ 4,089.096   \$ 1. Los Angeles Unified   Alameda   Subafer Park Elementary   5761192.00-020   02/07/24   \$ 4,089.096   \$ 1. Los Angeles Unified   Los Angeles   San Gabriel Avenue Elementary   5761192.00-020   02/07/24   \$ 4,089.096   \$ 1. Los Angeles Unified   Mendoono   Anderson Valley Unified   Mendoono   Anderson Valley Unified   Alameda   Brenkwitz High   5761192.00-007   02/08/24   \$ 1,587,780   \$ 1. Hayward Unified   Alameda   Brenkwitz High   5761192.00-007   02/08/24   \$ 1,547,920   \$ 1. Hayward Unified   Alameda   Burbank Elementary   5761192.00-007   02/08/24   \$ 1,807,505   \$ 1. Los Angeles Unified   Los Angeles   East Avenue Elementary   5761192.00-007   02/08/24   \$ 1,807,505   \$ 1. Los Angeles Unified   Los Angeles   Charles Leroy Lowman Special Education   5764733-08-810   02/08/24   \$ 1,917,876   \$ 1. Los Angeles Unified   Los Angeles   Charles Leroy Lowman Special Education   576473-08-910   02/08/24   \$ 1,917,876   \$ 1. Los Angeles   Unified   Los Angeles   Charles Leroy Lowman Special Education   576473-08-091   02/08/24   \$ 1,917,876   \$ 1. Los Angeles   Los Angeles   Los Angeles   Mashington Elementary   576473-00-003   02/08/24   \$ 1,917,876   \$ 1. Los Angeles   Los Angeles   Mashington Elementary   576477-00-003   02/08/24   \$ 1,917,876   \$ 1. Los Angeles   Los Angeles   Mashington Elementary   576477-00-003   02/08/24   \$ 1,917,876							
Hayward Unified							
Hayward Unified							
Hayward Unified							
Hayward Unified							
Hayward Unified							
Hayward Unified							
Los Angeles Unified   Los Angeles   San Gabriel Avenue Elementary   57/64733-00-809   02/07/24   \$ 1.587,781   \$ - Anderson Valley Junifed   Mendocino   Anderson Valley Junior-Senior High   57/6540-00-005   02/07/24   \$ 1.587,781   \$ - Anderson Valley Unified   Alameda   Brenkwitz High   57/61192-00-007   02/08/24   \$ 1.547,920   \$ - Bayward Unified   Alameda   Burbank Elementary   57/61192-00-000   02/08/24   \$ 3.415,845   \$ - Bayward Unified   Alameda   East Avenue Elementary   57/61192-00-000   02/08/24   \$ 3.415,845   \$ - Bayward Unified   Los Angeles   Erwin Elementary   57/61192-00-000   02/08/24   \$ 3.415,845   \$ - Bayward Unified   Los Angeles   Erwin Elementary   57/6473-90-040   02/08/24   \$ 2.299,311   \$ - Los Angeles Unified   Los Angeles   Erwin Elementary   57/6473-90-040   02/08/24   \$ 2.299,311   \$ - Los Angeles Unified   Los Angeles   Charles Leroy Lowman Special Education   57/6473-90-041   02/08/24   \$ 7.5539   \$ 50,359   Visalia Unified   Tulare   Rectwood High   57/72256-00-039   02/08/24   \$ 7.5539   \$ 50,359   Visalia Unified   Los Angeles   Washington Elementary   57/69401-00-027   02/09/24   \$ 965,178   \$ - Loymood Unified   Los Angeles   Vista San Gabriel Elementary   57/6474-00-022   02/14/24   \$ 1,721,061   \$ - Wistona Elementary   57/6474-00-022   02/14/24   \$ 1,721,061   \$ - Wistona Elementary   57/6474-00-022   02/14/24   \$ 1,721,061   \$ - Wistona Elementary   57/6473-00-003   02/15/24   \$ 987,711   \$ - Fontana Unified   Los Angeles   Washington Elementary   57/6457-00-003   02/15/24   \$ 987,711   \$ - Fontana Unified   Los Angeles   Birney Tech Academy   57/6457-00-002   02/21/24   \$ 1,484,341   \$ - Potana Unified   Contra Costa   Parkside Elementary   57/61788-00-016   03/04/24   \$ 3,885,927   \$ - Pittsburg Unified   Contra Costa   Parkside Elementary   57/6178-00-001   03/04/24   \$ 3,885,927   \$ - Pittsburg Unified   Contra Costa   Parkside Elementary   57/618-00-005   03/04/24   \$ 3,885,927   \$ - Pittsburg Unified   Napa   Saint Helena Primary   57/66290-00-005   03/04/24   \$							
Anderson Valley Unified   Mendocino   Anderson Valley Junior-Senior High   57/61540-00-005   02/07/24   \$ 600,372   \$ 1-4 Hayward Unified   Alameda   Berekwitz High   57/61192-00-007   02/08/24   \$ 1,547,920   \$ -4 Hayward Unified   Alameda   Berekwitz High   57/61192-00-008   02/08/24   \$ 1,547,920   \$ -4 Hayward Unified   Alameda   Berekwitz High   57/61192-00-008   02/08/24   \$ 1,807,505   \$ -4 Hayward Unified   Alameda   East Avenue Elementary   57/61192-00-009   02/08/24   \$ 1,807,505   \$ -4 Hayward Unified   Los Angeles   Erwin Elementary   57/64733-00-810   02/08/24   \$ 2,990,311   \$ -4 Hayward Unified   Los Angeles   Charles Leroy Lowman Special Education   57/64733-00-810   02/08/24   \$ 1,917,876   \$ -4 Hayward Unified   Los Angeles   Charles Leroy Lowman Special Education   57/64733-00-810   02/08/24   \$ 1,917,876   \$ -4 Hayward Unified   Tulare   Redwood High   57/692-00-002   02/08/24   \$ 5,255,670   \$ -5 Hayward Unified   Tulare   Redwood High   57/69401-00-027   02/09/24   \$ 965,178   \$ -4 Hayward Unified   Los Angeles   Washington Elementary   57/6256-00-039   02/08/24   \$ 5,255,670   \$ -4 Hayward Unified   Los Angeles   Washington Elementary   57/64774-00-022   02/14/24   \$ 1,721,061   \$ +4 Hayward Unified   Los Angeles   Washington Elementary   57/64774-00-022   02/14/24   \$ 1,721,061   \$ +4 Hayward Unified   Los Angeles   Washington Elementary   57/6231-00-008   02/15/24   \$ 967,711   \$ -4 Hayward Unified   Los Angeles   Siney Fech Academy   57/64770-00-021   02/21/24   \$ 1,544,831   \$ -4 Hayward Unified   Los Angeles   Siney Fech Academy   57/6357-00-021   02/21/24   \$ 1,544,831   \$ -4 Hayward Unified   Los Angeles   Siney Fech Academy   57/67830-00-04   02/23/24   \$ 2,5131   \$ -4 Hayward Unified   Contra Costa   Pitsburg Unified   57/6788-00-016   03/04/24   \$ 3,856,927   \$ -4 Hitsburg Unified   Contra Costa   Pitsburg Senior High   57/6788-00-016   03/04/24   \$ 3,856,927   \$ -4 Hitsburg Unified   Riverside   Riverside   Read Valley Elementary   57/6231-00-009   03/06/24   \$ 1,212,0315   \$							
Hayward Unified							
Hayward Unified							
Hayward Unified							
Los Angeles Unified   Los Angeles   Erwin Elementary   57/64733-00-810   02/08/24   \$ 2,990,311   \$ - 1.05 Angeles Unified   Los Angeles Charles Leroy Lowman Special Education   57/64733-00-810   02/08/24   \$ 1,917,876   \$ - 2.05		_ `					
Los Angeles Unified							
Castle Rock Union Elementary         Shasta         Castle Rock Elementary         57/6992-00-002         02/08/24         \$ 75,539         \$ 5,0359           Visalia Unified         Tulare         Redwood High         57/72256-00-039         02/08/24         \$ 5,255,670         \$ -           Campbell Union High         Santa Clara         Westmort High         57/68401-00-027         02/09/24         \$ 965,178         \$ -           Lymwood Unified         Los Angeles         Washington Elementary         57/64774-00-022         02/14/24         \$ 1,721,061         \$ -           Wilsona Elementary         Los Angeles         Vista San Gabrie Elementary         57/65151-00-003         02/15/24         \$ 4,656,489         \$ -           Tulare City         Tulare         Maple Elementary         57/65151-00-003         02/15/24         \$ 987,711         \$ -           Fontana Unified         San Bernardino         Palmetto Elementary         57/64527-00-002         02/23/24         \$ 225,131         \$ -           El Rancho Unified         Los Angeles         Birney Tech Academy         57/64527-00-002         02/23/24         \$ 225,131         \$ -           Saddleback Valley Unified         Orange         Robinson Elementary         57/64527-00-002         02/23/24         \$ 6,088,356         \$ -							
Visalia Unified         Tulare         Redwood High         57/72256-00-039         02/08/24         \$ 5,255,670         \$ - Campbell Union High         Santa Clara         Westmont High         57/769401-00-027         02/09/24         \$ 965,178         \$ - Campbell Union High         \$ 57/69401-00-027         02/09/24         \$ 965,178         \$ - Campbell Union High         \$ - Campbell Union High         \$ 57/69471-00-027         02/09/24         \$ 1,721,061         \$ - Campbell Union High         \$ - Ca							
Campbell Union High         Santa Clara         Westmont High         57/69401-00-027         02/09/24         \$ 965,178         \$ - Lynwood Unified           Lynwood Unified         Los Angeles         Washington Elementary         57/64774-00-022         02/14/24         \$ 1,721,061         \$ -           Wilsona Elementary         Los Angeles         Vista San Gabriel Elementary         57/65151-00-003         02/15/24         \$ 4,656,489         \$ -           Tulare City         Tulare         Maple Elementary         57/67710-00-031         02/21/24         \$ 1,548,431         \$ -           Fontana Unified         Los Angeles         Birney Tech Academy         57/6710-00-031         02/21/24         \$ 1,548,431         \$ -           Saddleback Valley Unified         Orange         Robinson Elementary         57/76535-00-022         02/23/24         \$ 225,131         \$ -           Vacaville Unified         Orange         Robinson Elementary         57/70573-00-021         02/27/24         \$ 1,212,050         \$ -           Vacaville Unified         Orange         Robinson Elementary         57/70573-00-021         02/27/24         \$ 1,212,050         \$ -           Pittsburg Unified         Contra Costa         Parkside Elementary         57/61788-00-015         03/04/24         \$ 3,885,927         \$ - <td></td> <td></td> <td></td> <td></td> <td></td> <td></td> <td></td>							
Lymwood Unified							
Wilsona Elementary							
Tulare City         Tulare         Maple Elementary         57/72231-00-008         02/15/24         \$ 987,711         \$ -           Fontana Unified         San Bernardino         Palmetto Elementary         57/67710-00-031         02/21/24         \$ 1,548,431         \$ -           El Rancho Unified         Los Angeles         Birney Tech Academy         57/67457-00-022         02/23/24         \$ 6,088,356         \$ -           Saddleback Valley Unified         Orange         Robinson Elementary         57/73635-00-044         02/23/24         \$ 6,088,356         \$ -           Vacaville Unified         Solano         Sierra Vista Elementary         57/70573-00-021         02/27/24         \$ 1,212,050         \$ -           Pittsburg Unified         Contra Costa         Parkside Elementary         57/61788-00-015         03/04/24         \$ 3,885,927         \$ -           Pittsburg Unified         Contra Costa         Pittsburg Senior High         57/61788-00-015         03/04/24         \$ 39,357,439         \$ -           Yreka Union High         Siskiyou         Yreka High         57/70516-00-005         03/05/24         \$ 39,357,439         \$ -           Yula Verka Unified         Napa         Saint Helena Unified         Napa         Saint Helena Unified         Napa         Saint Helena Unified							
Fontana Unified   San Bernardino   Palmetto Elementary   57/67710-00-031   02/21/24   \$ 1,548,431   \$ - 1   El Rancho Unified   Los Angeles   Birney Tech Academy   57/64527-00-022   02/23/24   \$ 225,131   \$ - 5   Saddleback Valley Unified   Orange   Robinson Elementary   57/73635-00-044   02/23/24   \$ 6,088,356   \$ - 5   Vacaville Unified   Solano   Sierra Vista Elementary   57/70573-00-021   02/27/24   \$ 1,212,050   \$ - 7   Fittsburg Unified   Contra Costa   Parkside Elementary   57/61788-00-015   03/04/24   \$ 3,885,927   \$ - 7   Fittsburg Unified   Contra Costa   Parkside Elementary   57/61788-00-015   03/04/24   \$ 3,885,927   \$ - 7   Fittsburg Unified   Contra Costa   Pittsburg Senior High   57/61788-00-016   03/04/24   \$ 39,357,439   \$ - 7   Fittsburg Unified   Siskiyou   Yreka High   57/70516-00-005   03/05/24   \$ 3,496,268   \$ - 7   Fullare City   Tulare   Garden Elementary   57/76231-00-009   03/06/24   \$ 1,020,315   \$ - 7   Faint Helena Unified   Napa   Saint Helena Primary   57/66290-00-005   03/07/24   \$ 537,701   \$ - 7   Faint Helena Unified   Riverside   Mead Valley Elementary   57/75242-00-016   03/12/24   \$ 557,508   \$ - 7   Faint Helena Unified   Riverside   Tomas Rivera Middle   57/75242-00-016   03/12/24   \$ 557,508   \$ - 7   Faint High   San Bernardino   Sierra High   57/67876-00-0123   03/13/24   \$ 4,096,904   \$ - 7   Faint High   San Bernardino   San Bernardino   Sierra High   57/61127-00-008   03/13/24   \$ 4,096,904   \$ - 7   Faint High   San Bernardino   Sierra High   S7/65151-00-004   03/20/24   \$ 6,682,198   \$ - 7   Faint High   San Bernardino   Riverside   Canyon Springs High   S7/61127-00-003   03/21/24   \$ 7,131,205   \$ - 7   Faint High   S7/61127-00-003   03/21/24   \$ 7,131,205   \$ - 7   Faint High   S7/61127-00-003   03/21/24   \$ 7,131,205   \$ - 7   Faint High   S7/61127-00-003   03/21/24   \$ 7,131,205   \$ - 7   Faint High   S7/61127-00-003   03/21/24   \$ 7,131,205   \$ - 7   Faint High   S7/61127-00-003   03/21/24   \$ 7,131,205   \$ - 7   Faint High   S7/61127-00-001   03/22/24   \$	· · · · · · · · · · · · · · · · · · ·						
El Rancho Unified							
Saddleback Valley Unified         Orange         Robinson Elementary         57/73635-00-044         02/23/24         \$ 6,088,356         \$ -           Vacaville Unified         Solano         Sierra Vista Elementary         57/70573-00-021         02/27/24         \$ 1,212,050         \$ -           Pittsburg Unified         Contra Costa         Parkside Elementary         57/61788-00-015         03/04/24         \$ 3,885,927         \$ -           Pittsburg Unified         Contra Costa         Pittsburg Senior High         57/61788-00-016         03/04/24         \$ 3,885,927         \$ -           Yreka Union High         Siskiyou         Yreka High         57/70516-00-005         03/05/24         \$ 3,496,268         \$ -           Yreka Union High         Siskiyou         Yreka High         57/70516-00-005         03/05/24         \$ 3,496,268         \$ -           Yulare City         Tulare         Garden Elementary         57/70516-00-005         03/05/24         \$ 1,020,315         \$ -           Saint Helena Unified         Napa         Saint Helena Primary         57/66290-00-005         03/06/24         \$ 1,020,315         \$ -           Val Verde Unified         Riverside         Mead Valley Elementary         57/75242-00-016         03/12/24         \$ 557,508         \$ - <th< td=""><td></td><td></td><td></td><td></td><td></td><td></td><td></td></th<>							
Vacaville Unified         Solano         Sierra Vista Elementary         57/70573-00-021         02/27/24         \$ 1,212,050         \$ -           Pittsburg Unified         Contra Costa         Parkside Elementary         57/61788-00-015         03/04/24         \$ 3,885,927         \$ -           Pittsburg Unified         Contra Costa         Pittsburg Senior High         57/61788-00-016         03/04/24         \$ 39,357,439         \$ -           Vreka Union High         Siskiyou         Yreka High         57/70516-00-005         03/05/24         \$ 3,496,268         \$ -           Tulare City         Tulare         Garden Elementary         57/72231-00-009         03/06/24         \$ 1,020,315         \$ -           Saint Helena Unified         Napa         Saint Helena Primary         57/66290-00-005         03/07/24         \$ 537,701         \$ -           Val Verde Unified         Riverside         Mead Valley Elementary         57/75242-00-016         03/12/24         \$ 557,508         \$ -           Val Verde Unified         Riverside         Tomas Rivera Middle         57/75242-00-017         03/12/24         \$ 1,373,397         \$ -           San Bernardino City Unified         San Bernardino         Sierra High         57/67547-00-012         03/13/24         \$ 4,096,904         \$ -							
Pittsburg Unified							
Pittsburg Unified         Contra Costa         Pittsburg Senior High         57/61788-00-016         03/04/24         \$ 39,357,439         \$ -           Yreka Union High         Siskiyou         Yreka High         57/70516-00-005         03/05/24         \$ 3,496,268         \$ -           Tulare City         Tulare         Garden Elementary         57/72231-00-009         03/06/24         \$ 1,020,315         \$ -           Saint Helena Unified         Napa         Saint Helena Primary         57/66290-00-005         03/07/24         \$ 537,701         \$ -           Val Verde Unified         Riverside         Mead Valley Elementary         57/75242-00-016         03/12/24         \$ 557,508         \$ -           Val Verde Unified         Riverside         Tomas Rivera Middle         57/75242-00-017         03/12/24         \$ 557,508         \$ -           San Bernardino City Unified         San Bernardino         Sierra High         57/67876-00-123         03/13/24         \$ 4,096,904         \$ -           Sausalito Marin City         Marin         Martin Luther King, Jr., Academy         57/65474-00-002         03/14/24         \$ 988,217         \$ -           Albany City Unified         Alameda         Cornell Elementary         57/61127-00-008         03/15/24         \$ 1,734,546         \$ -      <							
Yreka Union High         Siskiyou         Yreka High         57/70516-00-005         03/05/24         \$ 3,496,268         \$ -           Tulare City         Tulare         Garden Elementary         57/72231-00-009         03/06/24         \$ 1,020,315         \$ -           Saint Helena Unified         Napa         Saint Helena Primary         57/66290-00-005         03/07/24         \$ 537,701         \$ -           Val Verde Unified         Riverside         Mead Valley Elementary         57/75242-00-016         03/12/24         \$ 557,508         \$ -           Val Verde Unified         Riverside         Tomas Rivera Middle         57/75242-00-017         03/12/24         \$ 57,333         \$ -           San Bernardino City Unified         San Bernardino         Sierra High         57/67876-00-123         03/13/24         \$ 4,096,904         \$ -           Sausalito Marin City         Marin         Martin Luther King, Jr., Academy         57/65474-00-002         03/14/24         \$ 988,217         \$ -           Albany City Unified         Alameda         Cornell Elementary         57/651127-00-008         03/15/24         \$ 1,734,546         \$ -           Wilsona Elementary         Los Angeles         Challenger Middle         57/65151-00-004         03/20/24         \$ 6,682,198         \$ -							
Tulare City         Tulare         Garden Elementary         57/72231-00-009         03/06/24         \$ 1,020,315         \$ -           Saint Helena Unified         Napa         Saint Helena Primary         57/66290-00-005         03/07/24         \$ 537,701         \$ -           Val Verde Unified         Riverside         Mead Valley Elementary         57/75242-00-016         03/12/24         \$ 557,508         \$ -           Val Verde Unified         Riverside         Tomas Rivera Middle         57/75242-00-017         03/12/24         \$ 1,373,397         \$ -           San Bernardino City Unified         San Bernardino         Sierra High         57/67876-00-123         03/13/24         \$ 4,096,904         \$ -           Sausalito Marin City         Marin         Martin Luther King, Jr., Academy         57/65474-00-002         03/14/24         988,217         \$ -           Albany City Unified         Alameda         Cornell Elementary         57/61127-00-008         03/15/24         \$ 1,734,546         \$ -           Wilsona Elementary         Los Angeles         Challenger Middle         57/65151-00-004         03/20/24         \$ 6,682,198         \$ -           New Haven Unified         Riverside         Canyon Springs High         57/6124-00-033         03/21/24         7,131,205         \$ -		_ `					
Saint Helena Unified         Napa         Saint Helena Primary         57/66290-00-005         03/07/24         \$ 537,701         \$ -           Val Verde Unified         Riverside         Mead Valley Elementary         57/75242-00-016         03/12/24         \$ 557,508         \$ -           Val Verde Unified         Riverside         Tomas Rivera Middle         57/75242-00-017         03/12/24         \$ 1,373,397         \$ -           San Bernardino City Unified         San Bernardino         Sierra High         57/67876-00-123         03/13/24         \$ 4,096,904         \$ -           Sausalito Marin City         Marin         Martin Luther King, Jr., Academy         57/65474-00-002         03/14/24         \$ 988,217         \$ -           Albany City Unified         Alameda         Cornell Elementary         57/61127-00-008         03/15/24         \$ 1,734,546         \$ -           Wilsona Elementary         Los Angeles         Challenger Middle         57/65151-00-004         03/20/24         \$ 6,682,198         \$ -           Moreno Valley Unified         Riverside         Canyon Springs High         57/67124-00-033         03/21/24         \$ 7,131,205         \$ -           New Haven Unified         Alameda         Hillview Crest Elementary         57/67242-00-010         03/22/24         \$ 2,934,869         <		_ i _ i i					
Val Verde Unified         Riverside         Mead Valley Elementary         57/75242-00-016         03/12/24         \$ 557,508         \$ -           Val Verde Unified         Riverside         Tomas Rivera Middle         57/75242-00-017         03/12/24         \$ 1,373,397         \$ -           San Bernardino City Unified         San Bernardino         Sierra High         57/67876-00-123         03/13/24         \$ 4,096,904         \$ -           Sausalito Marin City         Marin         Martin Luther King, Jr., Academy         57/65474-00-002         03/14/24         \$ 988,217         \$ -           Albany City Unified         Alameda         Cornell Elementary         57/651127-00-008         03/15/24         \$ 1,734,546         \$ -           Wilsona Elementary         Los Angeles         Challenger Middle         57/65151-00-004         03/20/24         \$ 6,682,198         \$ -           Moreno Valley Unified         Riverside         Canyon Springs High         57/67124-00-033         03/21/24         \$ 7,131,205         \$ -           New Haven Unified         Alameda         Hillview Crest Elementary         57/61242-00-010         03/22/24         \$ 2,934,869         \$ -           Palm Springs Unified         Riverside         Nellie N. Coffman Middle         57/67173-00-015         03/22/24         \$ 1,767,322 <td></td> <td></td> <td></td> <td></td> <td></td> <td></td> <td></td>							
Val Verde Unified         Riverside         Tomas Rivera Middle         57/75242-00-017         03/12/24         \$ 1,373,397         \$ -           San Bernardino City Unified         San Bernardino         Sierra High         57/67876-00-123         03/13/24         \$ 4,096,904         \$ -           Sausalito Marin City         Marin         Martin Luther King, Jr., Academy         57/65474-00-002         03/14/24         \$ 988,217         \$ -           Albany City Unified         Alameda         Cornell Elementary         57/61127-00-008         03/15/24         \$ 1,734,546         \$ -           Wilsona Elementary         Los Angeles         Challenger Middle         57/65151-00-004         03/20/24         \$ 6,682,198         \$ -           Moreno Valley Unified         Riverside         Canyon Springs High         57/67124-00-033         03/21/24         \$ 7,131,205         \$ -           New Haven Unified         Alameda         Hillview Crest Elementary         57/61242-00-010         03/22/24         \$ 2,934,869         \$ -           Palm Springs Unified         Riverside         Nellie N. Coffman Middle         57/67173-00-015         03/22/24         \$ 1,767,322         \$ -           Manteca Unified         San Joaquin         Neil Hafley Elementary         57/68593-00-017         03/25/24         \$ 921,677 <td></td> <td></td> <td></td> <td></td> <td></td> <td></td> <td></td>							
San Bernardino City Unified         San Bernardino         Sierra High         57/67876-00-123         03/13/24         \$4,096,904         \$ -           Sausalito Marin City         Marin         Martin Luther King, Jr., Academy         57/65474-00-002         03/14/24         \$988,217         \$ -           Albany City Unified         Alameda         Cornell Elementary         57/61127-00-008         03/15/24         \$1,734,546         \$ -           Wilsona Elementary         Los Angeles         Challenger Middle         57/65151-00-004         03/20/24         \$6,682,198         \$ -           Moreno Valley Unified         Riverside         Canyon Springs High         57/67124-00-033         03/21/24         \$7,131,205         \$ -           New Haven Unified         Alameda         Hillview Crest Elementary         57/61242-00-010         03/22/24         \$2,934,869         \$ -           Palm Springs Unified         Riverside         Nellie N. Coffman Middle         57/67173-00-015         03/22/24         \$1,767,322         \$ -           Manteca Unified         San Joaquin         Neil Hafley Elementary         57/68593-00-017         03/25/24         \$921,677         \$ -           El Monte Union High         Los Angeles         El Monte High         57/64519-00-006         03/26/24         \$3,503,780         <							
Sausalito Marin City         Marin         Martin Luther King, Jr., Academy         57/65474-00-002         03/14/24         \$ 988,217         \$ -           Albany City Unified         Alameda         Cornell Elementary         57/61127-00-008         03/15/24         \$ 1,734,546         \$ -           Wilsona Elementary         Los Angeles         Challenger Middle         57/65151-00-004         03/20/24         \$ 6,682,198         \$ -           Moreno Valley Unified         Riverside         Canyon Springs High         57/67124-00-033         03/21/24         \$ 7,131,205         \$ -           New Haven Unified         Alameda         Hillview Crest Elementary         57/61242-00-010         03/22/24         \$ 2,934,869         \$ -           Palm Springs Unified         Riverside         Nellie N. Coffman Middle         57/67173-00-015         03/22/24         \$ 1,767,322         \$ -           Manteca Unified         San Joaquin         Neil Hafley Elementary         57/68593-00-017         03/25/24         \$ 921,677         \$ -           El Monte Union High         Los Angeles         El Monte High         57/64519-00-006         03/26/24         \$ 3,503,780         \$ -							
Albany City Unified         Alameda         Cornell Elementary         57/61127-00-008         03/15/24         \$ 1,734,546         \$ -           Wilsona Elementary         Los Angeles         Challenger Middle         57/65151-00-004         03/20/24         \$ 6,682,198         \$ -           Moreno Valley Unified         Riverside         Canyon Springs High         57/67124-00-033         03/21/24         \$ 7,131,205         \$ -           New Haven Unified         Alameda         Hillview Crest Elementary         57/61242-00-010         03/22/24         \$ 2,934,869         \$ -           Palm Springs Unified         Riverside         Nellie N. Coffman Middle         57/67173-00-015         03/22/24         \$ 1,767,322         \$ -           Manteca Unified         San Joaquin         Neil Hafley Elementary         57/68593-00-017         03/25/24         \$ 921,677         \$ -           El Monte Union High         Los Angeles         El Monte High         57/64519-00-006         03/26/24         \$ 3,503,780         \$ -							
Wilsona Elementary         Los Angeles         Challenger Middle         57/65151-00-004         03/20/24         \$ 6,682,198         \$ -           Moreno Valley Unified         Riverside         Canyon Springs High         57/67124-00-033         03/21/24         \$ 7,131,205         \$ -           New Haven Unified         Alameda         Hillview Crest Elementary         57/61242-00-010         03/22/24         \$ 2,934,869         \$ -           Palm Springs Unified         Riverside         Nellie N. Coffman Middle         57/67173-00-015         03/22/24         \$ 1,767,322         \$ -           Manteca Unified         San Joaquin         Neil Hafley Elementary         57/68593-00-017         03/25/24         \$ 921,677         \$ -           El Monte Union High         Los Angeles         El Monte High         57/64519-00-006         03/26/24         \$ 3,503,780         \$ -							
Moreno Valley Unified         Riverside         Canyon Springs High         57/67124-00-033         03/21/24         \$ 7,131,205         \$ -           New Haven Unified         Alameda         Hillview Crest Elementary         57/61242-00-010         03/22/24         \$ 2,934,869         \$ -           Palm Springs Unified         Riverside         Nellie N. Coffman Middle         57/67173-00-015         03/22/24         \$ 1,767,322         \$ -           Manteca Unified         San Joaquin         Neil Hafley Elementary         57/68593-00-017         03/25/24         \$ 921,677         \$ -           El Monte Union High         Los Angeles         El Monte High         57/64519-00-006         03/26/24         \$ 3,503,780         \$ -							
New Haven Unified         Alameda         Hillview Crest Elementary         57/61242-00-010         03/22/24         \$ 2,934,869         \$ -           Palm Springs Unified         Riverside         Nellie N. Coffman Middle         57/67173-00-015         03/22/24         \$ 1,767,322         \$ -           Manteca Unified         San Joaquin         Neil Hafley Elementary         57/68593-00-017         03/25/24         \$ 921,677         \$ -           El Monte Union High         Los Angeles         El Monte High         57/64519-00-006         03/26/24         \$ 3,503,780         \$ -							
Palm Springs Unified         Riverside         Nellie N. Coffman Middle         57/67173-00-015         03/22/24         \$ 1,767,322         \$ -           Manteca Unified         San Joaquin         Neil Hafley Elementary         57/68593-00-017         03/25/24         \$ 921,677         \$ -           El Monte Union High         Los Angeles         El Monte High         57/64519-00-006         03/26/24         \$ 3,503,780         \$ -		_ `					
Manteca Unified         San Joaquin         Neil Hafley Elementary         57/68593-00-017         03/25/24         \$ 921,677         \$ -           El Monte Union High         Los Angeles         El Monte High         57/64519-00-006         03/26/24         \$ 3,503,780         \$ -							
El Monte Union High   Los Angeles   El Monte High   57/64519-00-006   03/26/24   \$ 3,503,780   \$ -		_ `	I .				
	Lawndale Elementary	Los Angeles	Will Rogers Middle	57/64691-00-018	03/26/24		

						Estimated
			Application	50-04 Date	Estimated State	Financial
District	County	Site Name	Number	Received	Grant (a)	Hardship (b)
Hemet Unified	Riverside	West Valley High	57/67082-00-015	03/27/24	\$ 1,077,493	
Hemet Unified	Riverside	Hemet High	57/67082-00-016	03/27/24	\$ 3,553,024	
Greenfield Union	Kern	Greenfield Middle	57/63503-00-012	03/28/24	\$ 2,673,425	
Jefferson Union High	San Mateo	Oceana High	57/68924-00-010	03/28/24	\$ 374,506	
Napa Valley Unified	Napa	American Canyon Middle	57/66266-00-044	03/29/24	\$ 4,071,676	
Folsom-Cordova Unified	Sacramento	Folsom Middle	57/67330-21-010	04/01/24	\$ 9,915,860	
Kings County Office of Education	Kings	Lincoln Elementary	57/10165-00-004	04/02/24	\$ 80,380	
Saugus Union	Los Angeles	Cedarcreek Elementary	57/64998-00-015	04/02/24	\$ 1,633,732	
Ducor Union Elementary	Tulare	Ducor Union Elementary	57/71894-00-002	04/02/24	\$ 223,634	
Konocti Unified	Lake	Obsidian Middle	57/64022-00-018	04/05/24	\$ 873,339	
Acalanes Union High	Contra Costa	Las Lomas High	57/61630-00-008	04/08/24	\$ 2,661,903	
Acalanes Union High	Contra Costa	Miramonte High	57/61630-00-009	04/08/24	\$ 1,459,851	
Kings County Office of Education	Kings	Armona Elementary	57/10165-00-005	04/09/24	\$ 22,966	
Lynwood Unified	Los Angeles	Lindbergh Elementary	57/64774-00-023	04/11/24	\$ 1,409,398	
Long Beach Unified	Los Angeles	Avalon K-12	57/64725-00-058	04/12/24	\$ 3,601,143	
Saint Helena Unified	Napa	Robert Louis Stevenson Intermediate	57/66290-00-006	04/12/24	\$ 3,329,611	
Semitropic Elementary	Kern	Semitropic Elementary	57/63768-00-002	04/15/24		\$ 20,039
Beverly Hills Unified	Los Angeles	Beverly Vista Middle	57/64311-00-010	04/15/24	\$ 3,508,908	
Anaheim Union High	Orange	Western High	57/66431-07-003	04/15/24	\$ 5,170,035	
Manteca Unified	San Joaquin	Sierra High	57/68593-00-018	04/15/24	\$ 875,945	
Manteca Unified	San Joaquin	McParland (George) Elementary	57/68593-00-019	04/16/24	\$ 6,438,816	
Hayward Unified	Alameda	Bret Harte Middle	57/61192-00-023	04/17/24	\$ 3,670,848	
Hayward Unified	Alameda	Longwood Elementary	57/61192-00-024	04/17/24	\$ 3,394,240	
Hayward Unified	Alameda	Palma Ceia Elementary	57/61192-00-025	04/17/24	\$ 3,056,092	
Durham Unified	Butte	Durham Intermediate	57/61432-00-003	04/17/24	\$ 2,079,663	
El Monte Union High	Los Angeles	Mountain View High	57/64519-00-007	04/17/24	\$ 1,667,215	
Novato Unified	Marin	Hamilton Meadow Park Elementary	57/65417-00-033	04/17/24	\$ 1,633,447	
Novato Unified	Marin	San Marin High	57/65417-00-034	04/17/24	\$ 835,534	
Parlier Unified	Fresno	Parlier High	57/62364-00-013	04/18/24	\$ 6,572,710	
Gridley Unified	Butte	Gridley High	57/75507-00-006	04/18/24	\$ 4,476,843	
Saugus Union	Los Angeles	Plum Canyon Elementary	57/64998-00-016	04/23/24	\$ 5,416,747	
French Gulch-Whiskeytown Elementary	Shasta	French Gulch-Whiskeytown Elementary	57/69997-00-001	04/25/24	\$ 240,064	
Folsom-Cordova Unified	Sacramento	Gold Ridge Elementary	57/67330-00-012	04/29/24	\$ 3,877,955	
Forestville Union Elementary	Sonoma	Forestville Elementary	57/70680-00-002	04/30/24	\$ 1,510,556	
Duarte Unified	Los Angeles	Duarte High	57/64469-00-016	05/01/24	\$ 3,157,570	
Simi Valley Unified	Ventura	Santa Susana High	57/72603-00-037	05/02/24	\$ 6,045,235	
El Monte Union High	Los Angeles	El Monte High	57/64519-00-008	05/06/24	\$ 3,093,022	
Jefferson Union High	San Mateo	Jefferson High	57/68924-00-011	05/06/24	\$ 8,040,163	
Jefferson Union High	San Mateo	Terra Nova High	57/68924-00-012	05/06/24	\$ 3,046,798	
Hueneme Elementary	Ventura	Hueneme Elementary	57/72462-00-019	05/06/24	\$ 3,277,648	
Hueneme Elementary	Ventura	Sunkist Elementary	57/72462-00-019	05/06/24	\$ 745,494	
Roseville Joint Union High	Placer	Oakmont High	57/66928-00-009	05/08/24	\$ 1,267,795	
Roseville Joint Union High	Placer	Woodcreek High	57/66928-00-010	05/08/24	\$ 1,545,649	
11030 VIII OUITE OUITE OUITE I IIGH	li iacei	VV OOGO GER TIIGH	37700820-00-010	03/00/24	ψ 1,040,049	Ψ -

						Estimated
			Application	50-04 Date	Estimated State	Financial
District	County	Site Name	Number	Received	Grant (a)	Hardship (b)
Chino Valley Unified	San Bernardino	Hidden Trails Elementary	57/67678-00-038	05/08/24	\$ 784,814	\$ -
Pomona Unified	Los Angeles	La Verne Science and Technology Charter	57/64907-00-054	05/10/24	\$ 1,497,730	
Pacific Elementary	Santa Cruz	Pacific Elementary	57/69781-00-001	05/10/24	\$ 1,354,324	
William S. Hart Union High	Los Angeles	William S. Hart High	57/65136-00-014	05/13/24	\$ 3,834,269	
William S. Hart Union High	Los Angeles	Saugus High	57/65136-00-015	05/13/24	\$ 1,482,891	
San Juan Unified	Sacramento	Mariemont Elementary	57/67447-00-088	05/13/24	\$ 3,770,648	
San Juan Unified	Sacramento	Sierra Oaks K-8	57/67447-00-089	05/13/24	\$ 1,726,825	\$ -
Cutler-Orosi Joint Unified	Tulare	Orosi High	57/71860-00-014	05/13/24	\$ 5,045,443	
Middletown Unified	Lake	Middletown High	57/64055-00-005	05/14/24	\$ 743,650	\$ -
Pomona Unified	Los Angeles	Emerson Middle	57/64907-00-055	05/16/24	\$ 1,763,835	\$ -
Greenfield Union	Kern	Leon H. Ollivier Middle	57/63503-00-013	05/17/24	\$ 3,769,899	
Manteca Unified	San Joaquin	New Haven Elementary	57/68593-00-020	05/20/24	\$ 786,049	\$ -
Manteca Unified	San Joaquin	East Union High	57/68593-00-021	05/20/24	\$ 8,104,373	\$ -
William S. Hart Union High	Los Angeles	Valencia High	57/65136-00-016	05/21/24	\$ 3,109,605	\$ -
Lemon Grove	San Diego	San Miguel Elementary	57/68205-00-011	05/21/24	\$ 1,187,773	\$ -
Manteca Unified	San Joaquin	Nile Garden Elementary	57/68593-00-022	05/21/24	\$ 5,076,021	
Fontana Unified	San Bernardino	West Randall Elementary	57/67710-00-032	05/22/24	\$ 1,484,436	
Fallbrook Union High	San Diego	Fallbrook High	57/68122-00-004	05/22/24	\$ 16,521,287	\$ -
Pond Union Elementary	Kern	Pond Elementary	57/63719-00-001	05/23/24	\$ 262,227	
Los Angeles Unified	Los Angeles	Abraham Lincoln Senior High	57/64733-08-009	05/24/24	\$ 5,034,667	\$ -
Mill Valley Elementary	Marin	Edna Maguire Elementary	57/65391-00-011	05/28/24	\$ 926,360	\$ -
Palm Springs Unified	Riverside	Desert Learning Academy	57/67173-00-016	05/28/24	\$ 3,414,378	\$ -
Simi Valley Unified	Ventura	Simi Valley High	57/72603-00-038	05/28/24	\$ 3,748,046	\$ -
Vineland Elementary	Kern	Vineland Elementary	57/63834-00-003	05/29/24	\$ 311,060	\$ 207,373
Vineland Elementary	Kern	Sunset	57/63834-00-004	05/29/24	\$ 296,228	
Downey Unified	Los Angeles	Doty (Wendy Lopour) Middle	57/64451-00-041	05/29/24	\$ 1,095,892	\$ -
Lynwood Unified	Los Angeles	Lynwood High	57/64774-00-024	05/29/24	\$ 3,260,471	\$ -
Forestville Union Elementary	Sonoma	Forestville Elementary	57/70680-00-003	05/29/24	\$ 2,518,003	\$ -
Piner-Olivet Union Elementary	Sonoma	Olivet Elementary	57/70870-00-005	05/29/24	\$ 802,069	\$ -
Sundale Union Elementary	Tulare	Sundale Elementary	57/72173-00-003	05/29/24	\$ 234,308	\$ 156,205
Elk Grove Unified	Sacramento	James Rutter Middle	57/67314-00-041	05/30/24	\$ 1,255,601	\$ -
Los Nietos	Los Angeles	Aeolian Elementary	57/64758-00-011	05/31/24	\$ 6,393,454	\$ -
Elk Grove Unified	Sacramento	Pleasant Grove Elementary	57/67314-00-042	06/03/24	\$ 978,830	\$ -
Perris Elementary	Riverside	Perris Elementary	57/67199-00-006	06/04/24	\$ 5,272,533	\$ -
Elk Grove Unified	Sacramento	Isabelle Jackson Elementary	57/67314-00-043	06/05/24	\$ 2,480,163	\$ -
Lompoc Unified	Santa Barbara	Manzanita Public Charter	57/69229-00-017	06/05/24	\$ 1,855,767	\$ -
Long Beach Unified	Los Angeles	Gompers Elementary	57/64725-00-059	06/07/24	\$ 5,768,462	\$ -
Long Beach Unified	Los Angeles	Stanford Middle	57/64725-00-060	06/11/24	\$ 1,870,286	\$ -
Pomona Unified	Los Angeles	Ganesha High	57/64907-00-056	06/12/24	\$ 3,424,380	\$ -
San Bruno Park Elementary	San Mateo	Allen (Decima M.) Elementary	57/69013-00-009	06/12/24	\$ 4,211,221	\$ -
Vacaville Unified	Solano	Jean Callison Elementary	57/70573-00-022	06/13/24	\$ 1,537,616	
Vacaville Unified	Solano	Browns Valley Elementary	57/70573-00-023	06/13/24	\$ 1,515,009	
Vacaville Unified	Solano	Cooper Elementary	57/70573-00-024	06/13/24	\$ 1,268,706	\$ -

						Estimated
			Application	50-04 Date	Estimated State	Financial
District	County	Site Name	Number	Received	Grant (a)	Hardship (b)
Santa Rosa Elementary	Sonoma	Luther Burbank Elementary	57/70912-00-013	06/13/24	\$ 2,079,903	
Calistoga Joint Unified	Napa	Calistoga Elementary	57/66241-00-004	06/20/24	\$ 1,561,034	
Anaheim Union High	Orange	Western High	57/66431-07-004	06/20/24	\$ 5,742,973	
Los Angeles Unified	Los Angeles	Thirty-Second Street USC Performing Arts	57/64733-00-812	06/24/24	\$ 689,422	
Los Angeles Unified	Los Angeles	Cienega Elementary	57/64733-00-813	06/24/24	\$ 2,801,053	
Los Angeles Unified	Los Angeles	John Marshall Senior High	57/64733-12-013	06/24/24	\$ 8,447,399	
Pomona Unified	Los Angeles	Kingsley Elementary	57/64907-00-057	06/24/24	\$ 713,214	
Pomona Unified	Los Angeles	Alcott Elementary	57/64907-00-058	06/24/24	\$ 1,240,321	
Pomona Unified	Los Angeles	Kellogg Polytechnic Elementary	57/64907-00-059	06/24/24	\$ 1,518,633	
Pomona Unified	Los Angeles	Harrison Elementary	57/64907-00-060	06/24/24	\$ 2,140,524	
Pomona Unified	Los Angeles	Philadelphia Elementary	57/64907-00-061	06/24/24	\$ 813,922	
Pomona Unified	Los Angeles	Simons Middle	57/64907-00-062	06/24/24	\$ 1,848,017	
Pomona Unified	Los Angeles	Golden Springs Elementary	57/64907-00-063	06/24/24	\$ 888,951	
Pomona Unified	Los Angeles	Arroyo Elementary	57/64907-00-065	06/24/24	\$ 780,697	
Elk Grove Unified	Sacramento	Isabelle Jackson Elementary	57/67314-00-044	06/24/24	\$ 1,868,364	
	Stanislaus	Thomas Downey High	57/71175-00-004	06/27/24	\$ 2,175,074	
Modesto City High Hacienda la Puente Unified		William Workman High	57/73445-00-034	06/27/24	\$ 1,632,759	
Hacienda la Puente Unified	Los Angeles	Glen A. Wilson High		07/01/24		
	Los Angeles		57/73445-00-035		\$ 2,681,714	
Saugus Union	Los Angeles	Highlands Elementary	57/64998-00-017	07/02/24	\$ 3,745,954	
Los Angeles Unified	Los Angeles	Academy for Enriched Sciences	57/64733-00-814	07/03/24	\$ 1,874,241	
Los Angeles Unified	Los Angeles	Langdon Avenue Elementary	57/64733-00-815	07/08/24	\$ 6,860,282	
Los Angeles Unified	Los Angeles	Ivanhoe Elementary	57/64733-00-816	07/08/24	\$ 1,944,064	
Los Angeles Unified	Los Angeles	Harbor City Elementary	57/64733-00-817	07/08/24	\$ 1,915,874	
San Mateo-Foster City	San Mateo	Foster City Elementary	57/69039-00-014	07/08/24	\$ 4,214,401	
Vista Unified	San Diego	Bobier Elementary	57/68452-00-017	07/09/24	\$ 3,937,478	
Roseville Joint Union High	Placer	Granite Bay High	57/66928-00-011	07/10/24	\$ 4,379,725	
Los Angeles Unified	Los Angeles	Johnnie Cochran Jr. Middle	57/64733-00-818	07/15/24	\$ 2,193,744	
Los Angeles Unified	Los Angeles	Robert Hill Lane Elementary	57/64733-00-819	07/17/24	\$ 1,679,909	
Rio Bravo-Greeley Union Elementary	Kern	Rio Bravo-Greeley Elementary	57/73544-00-003	07/18/24	\$ 2,041,912	
East Whittier City Elementary	Los Angeles	East Whittier Middle	57/64485-00-014	07/22/24	\$ 1,872,627	
Fremont Unified	Alameda	Centerville Junior High	57/61176-00-058	07/25/24	\$ 8,982,793	
Fremont Unified	Alameda	Thornton Junior High	57/61176-00-059	07/25/24	\$ 11,164,649	
San Jacinto Unified	Riverside	San Jacinto Leadership Academy - Magnet	57/67249-00-009	07/25/24	\$ 1,199,898	
Fontana Unified	San Bernardino	Fontana High	57/67710-00-033	07/26/24	\$ 9,893,532	
Tamalpais Union High	Marin	Archie Williams High	57/65482-00-006	07/29/24	\$ 2,783,339	
Tamalpais Union High	Marin	Tamalpais High	57/65482-00-007	07/29/24	\$ 2,057,916	
Los Angeles Unified	Los Angeles	Bandini Street Elementary	57/64733-00-820	07/31/24	\$ 1,643,219	
Vallejo City Unified	Solano	Glen Cove Elementary	57/70581-00-030	07/31/24	\$ 3,224,387	
Vallejo City Unified	Solano	Grace Patterson Elementary	57/70581-00-031	07/31/24	\$ 2,048,028	
Vallejo City Unified	Solano	Joseph H. Wardlaw Elementary	57/70581-00-032	07/31/24	\$ 5,244,483	
Vallejo City Unified	Solano	Steffan Manor Elementary	57/70581-00-033	07/31/24	\$ 1,194,843	
Konocti Unified	Lake	East Lake Elementary	57/64022-00-019	08/01/24	\$ 592,728	\$ -
Standard Elementary	Kern	Highland Elementary	57/63792-00-004	08/05/24	\$ 967,094	\$ -

						Estimated
			Application	50-04 Date	Estimated State	Financial
District	County	Site Name	Number	Received	Grant (a)	Hardship (b)
Paradise Unified	Butte	Cedarwood Elementary	57/61531-00-011	08/06/24	\$ 288,465	
Los Angeles Unified	Los Angeles	Hillside Elementary	57/64733-00-821	08/06/24	\$ 3,084,957	
San Juan Unified	Sacramento	Arcade Fundamental Middle	57/67447-00-090	08/06/24	\$ 6,434,207	
Standard Elementary	Kern	Wingland Elementary	57/63792-00-005	08/07/24	\$ 1,414,998	
Long Beach Unified	Los Angeles	Gant Elementary	57/64725-00-061	08/07/24	\$ 6,868,245	
Santa Paula Unified	Ventura	Santa Paula High	57/76828-00-007	08/07/24	\$ 9,397,683	
Los Angeles Unified	Los Angeles	Montara Avenue Elementary	57/64733-00-822	08/08/24	\$ 1,605,657	
Placerville Union Elementary	El Dorado	Edwin Markham Middle	57/61952-00-004	08/09/24	\$ 243,181	
Long Beach Unified	Los Angeles	Helen Keller Middle	57/64725-00-062	08/12/24	\$ 487,338	
Keyes Union	Stanislaus	Barbara Spratling Middle	57/71134-00-003	08/14/24	\$ 922,403	
Keyes Union	Stanislaus	Keyes Elementary	57/71134-00-004	08/14/24	\$ 1,701,513	
Pomona Unified	Los Angeles	Ganesha High	57/64907-00-066	08/16/24	\$ 2,810,590	
Hemet Unified	Riverside	Whittier Elementary	57/67082-00-017	08/16/24	\$ 4,553,992	
Pleasanton Unified	Alameda	Amador Valley High	57/75101-00-025	08/16/24		\$ -
Pleasanton Unified	Alameda	Thomas S. Hart Middle	57/75101-00-026	08/16/24		\$ -
Grossmont Union High	San Diego	Chaparral High	57/68130-00-040	08/20/24	\$ 280,075	
Grossmont Union High	San Diego	Helix High	57/68130-00-041	08/20/24	\$ 2,098,020	
Willows Unified	Glenn	Willows Intermediate	57/62661-00-008	08/21/24		\$ -
Manteca Unified	San Joaquin	Manteca High	57/68593-00-023	08/22/24	\$ 22,038,683	
Pleasanton Unified	Alameda	Foothill High	57/75101-00-027	08/22/24	\$ 2,033,494	
Fresno Unified	Fresno	Del Mar Elementary	57/62166-00-152	08/23/24	\$ 1,384,886	
Vallecitos Elementary	San Diego	Vallecitos Elementary	57/68437-00-001	08/23/24	\$ 173,627	
Los Angeles Unified	Los Angeles	Heliotrope Avenue Elementary	57/64733-00-823	08/26/24	\$ 806,160	
Los Angeles Unified	Los Angeles	Chase Street Elementary	57/64733-00-824	08/26/24	\$ 842,267	
Greenfield Union Elementary	Monterey	Mary Chapa Academy	57/66035-00-007	08/28/24	\$ 1,860,000	
Los Angeles Unified	Los Angeles	Eagle Rock High	57/64733-00-825	08/29/24		\$ -
Sweetwater Union High	San Diego	Eastlake High	57/68411-00-053	08/29/24	\$ 9,197,423	
Simi Valley Unified	Ventura	Royal High	57/72603-00-039	08/29/24	\$ 1,172,443	
Woodland Joint Unified	Yolo	Beamer Elementary	57/72710-00-017	08/29/24	\$ 873,886	
Woodland Joint Unified	Yolo	Cache Creek High	57/72710-00-018	08/29/24	\$ 1,491,096	
Woodland Joint Unified	Yolo	Dingle Elementary	57/72710-00-019	08/29/24	\$ 1,118,839	
Woodland Joint Unified	Yolo	Woodland Prairie Elementary	57/72710-00-020	08/29/24	\$ 2,379,796	
Grossmont Union High	San Diego	Granite Hills High	57/68130-00-042	08/30/24	\$ 310,348	
Placerville Union Elementary	El Dorado	Louisiana Schnell Elementary	57/61952-00-005	09/04/24	\$ 544,482	
Woodland Joint Unified	Yolo	Plainfield Elementary	57/72710-00-021	09/04/24	\$ 369,239	
Dixon Unified	Solano	Anderson (Linford L.) Elementary	57/70532-00-006	09/05/24	\$ 4,707,886	
Hacienda la Puente Unified	Los Angeles	Los Altos High	57/73445-00-036	09/05/24	\$ 5,295,626	
El Rancho Unified	Los Angeles	Durfee Elementary	57/64527-00-033	09/06/24	\$ 1,313,415	
El Rancho Unified	Los Angeles	South Ranchito Dual Language Academy	57/64527-00-023	09/06/24	\$ 1,112,755	
El Rancho Unified	Los Angeles	Rivera Elementary	57/64527-00-025	09/06/24	\$ 753,699	
Los Angeles Unified	Los Angeles	Joseph Le Conte Middle	57/64733-00-826	09/00/24	\$ 940,271	
Merced Union High	Merced	Golden Valley High	57/65789-00-012	09/09/24	\$ 3,459,983	
Elk Grove Unified		Samuel Jackman Middle	57/67314-00-045	09/11/24	\$ 2,517,320	
EIK GIOVE UTITIEU	Sacramento	Samuel Jackman Middle	37/07314-00-045	09/13/24	φ 2,317,320	φ -

						Estimated
			Application	50-04 Date	Estimated State	Financial
District	County	Site Name	Number	Received	Grant (a)	Hardship (b)
Elk Grove Unified	Sacramento	Prairie Elementary	57/67314-00-046	09/13/24	\$ 2,371,975	
Los Angeles Unified	Los Angeles	Betty Plasencia Elementary	57/64733-11-017	09/17/24	\$ 6,516,759	
Los Angeles Unified	Los Angeles	Barton Hill Elementary	57/64733-00-827	09/18/24	\$ 768,590	
Monterey Peninsula Unified	Monterey	Marina Vista Elementary	57/66092-00-046	09/18/24	\$ 636,606	
Los Angeles Unified	Los Angeles	Patrick Henry Middle	57/64733-00-828	09/20/24	\$ 4,340,766	
Mount Pleasant Elementary	Santa Clara	Mt. Pleasant Elementary	57/69617-00-001	09/23/24	\$ 3,829,286	
Valley Home Joint Elementary	Stanislaus	Valley Home Elementary	57/71324-00-001	09/24/24	\$ 307,978	
Anaheim Union High	Orange	South Junior High	57/66431-02-001	09/25/24	\$ 1,898,130	
Modesto City Elementary	Stanislaus	La Loma Junior High	57/71167-00-008	09/25/24	\$ 1,554,310	
Dublin Unified	Alameda	Frederiksen Elementary	57/75093-00-017	09/25/24	\$ 939,170	
Fountain Valley Elementary	Orange	Fulton (Harry C.) Middle	57/66498-00-023	09/26/24	\$ 821,918	
Fountain Valley Elementary	Orange	Gisler (Robert) Elementary	57/66498-00-024	09/26/24	\$ 612,487	
Fountain Valley Elementary		Masuda (Kazuo) Middle	57/66498-00-025	09/26/24	\$ 352,667	
Fountain Valley Elementary	Orange Orange	Tamura (Hisamatsu) Elementary	57/66498-00-026	09/26/24	\$ 656,570	
Washington Colony Elementary	Fresno	Washington Colony Elementary	57/62513-00-020	09/20/24	\$ 1,587,778	
Pomona Unified			57/64907-00-067	10/01/24		
	Los Angeles	Lexington Elementary Lincoln Elementary		10/01/24		
Pomona Unified	Los Angeles		57/64907-00-068		\$ 732,490	
Pomona Unified	Los Angeles	La Verne Science and Technology Charter	57/64907-00-069	10/02/24	\$ 340,732	
Los Angeles Unified	Los Angeles	One Hundred Ninth Street Elementary	57/64733-00-829	10/03/24	\$ 746,632	
Manteca Unified	San Joaquin	East Union High	57/68593-00-024	10/03/24	\$ 2,794,265	
Buellton Union Elementary	Santa Barbara	Oak Valley Elementary	57/69138-00-004	10/03/24	\$ 1,119,133	
Los Angeles Unified	Los Angeles	John Burroughs Middle	57/64733-00-830	10/04/24	\$ 15,434,448	
Los Angeles Unified	Los Angeles	San Miguel Elementary	57/64733-00-831	10/04/24	\$ 5,817,883	
Anaheim Union High	Orange	Anaheim High	57/66431-01-005	10/04/24	\$ 2,368,338	
Lewiston Elementary	Trinity	Lewiston Elementary	57/71746-00-001	10/04/24	\$ 1,516,256	
Los Angeles Unified	Los Angeles	Susan Miller Dorsey Senior High	57/64733-00-832	10/07/24	\$ 2,397,619	
Anaheim Union High	Orange	Brookhurst Junior High	57/66431-06-001	10/07/24	\$ 1,223,163	
Anaheim Union High	Orange	Western High	57/66431-07-005	10/07/24	\$ 6,929,400	
Los Angeles Unified	Los Angeles	Noble Avenue Elementary	57/64733-00-833	10/08/24	\$ 1,109,450	
Los Angeles Unified	Los Angeles	Victory Boulevard Elementary	57/64733-22-017	10/08/24	\$ 4,357,811	
Etiwanda Elementary	San Bernardino	Carleton P. Lightfoot Elementary	57/67702-00-004	10/08/24	\$ 3,828,090	
Etiwanda Elementary	San Bernardino	East Heritage Elementary	57/67702-00-005	10/08/24	\$ 3,349,579	
Los Angeles Unified	Los Angeles	San Fernando Senior High	57/64733-73-007	10/09/24	\$ 904,088	
Los Angeles Unified	Los Angeles	Russell Elementary	57/64733-15-014	10/10/24	\$ 2,345,384	
Elk Grove Unified	Sacramento	Elk Grove High	57/67314-00-047	10/11/24	\$ 23,428,076	
Los Angeles Unified	Los Angeles	Normandie Avenue Elementary	57/64733-00-834	10/14/24	\$ 7,547,946	
Los Angeles Unified	Los Angeles	Angeles Mesa Elementary	57/64733-00-835	10/14/24	\$ 1,327,465	
Los Angeles Unified	Los Angeles	Washington Irving Middle School Math, Music and	57/64733-12-014	10/14/24	\$ 3,617,871	\$ -
Los Angeles Unified	Los Angeles	Clover Avenue Elementary	57/64733-21-040	10/14/24	\$ 159,829	\$ -
Pomona Unified	Los Angeles	Marshall Middle	57/64907-00-070	10/14/24	\$ 1,439,170	\$ -
Los Angeles Unified	Los Angeles	Baldwin Hills Elementary	57/64733-23-007	10/15/24	\$ 1,532,115	
Los Angeles Unified	Los Angeles	Amestoy Elementary	57/64733-33-025	10/16/24	\$ 1,091,161	
Los Angeles Unified	Los Angeles	Alexander Hamilton Senior High	57/64733-00-837	10/18/24	\$ 25,497,690	\$ -

		T	,			Catimated
			Application	50 04 Data	Estimated State	Estimated
District	0	Otto Name	Application	50-04 Date	Estimated State	Financial
District	County	Site Name	Number	Received	Grant (a)	Hardship (b)
Los Angeles Unified	Los Angeles	Sixty-Eight Street Elementary	57/64733-00-838	10/18/24	\$ 1,462,508	
Etiwanda Elementary Santa Barbara Unified	San Bernardino	Summit Intermediate	57/67702-00-006	10/18/24	\$ 7,455,396	
	Santa Barbara	Washington Elementary	57/76786-00-022	10/18/24	\$ 1,580,332	
Los Angeles Unified	Los Angeles	Fishburn Avenue Elementary	57/64733-00-839	10/21/24	\$ 866,424	
Modesto City Elementary	Stanislaus	Sonoma Elementary	57/71167-00-009	10/21/24	\$ 3,758,432	
Modesto City Elementary	Stanislaus	Mark Twain Junior High	57/71167-00-010	10/21/24	\$ 3,858,419	
Pomona Unified	Los Angeles	Pantera Elementary	57/64907-00-071	10/22/24	\$ 1,274,141	
Mountain View Whisman	Santa Clara	Benjamin Bubb Elementary	57/69591-00-010	10/22/24	\$ 1,792,384	
Mountain View Whisman	Santa Clara	Amy Imai Elementary	57/69591-00-011	10/22/24	\$ 1,301,239	
Mountain View Whisman	Santa Clara	Edith Landels Elementary	57/69591-00-012	10/22/24	\$ 1,498,791	
Mountain View Whisman	Santa Clara	Isaac Newton Graham Middle	57/69591-00-013	10/22/24	\$ 3,010,805	
Long Beach Unified	Los Angeles	Lakewood High	57/64725-00-063	10/23/24	\$ 8,982,170	
Los Angeles Unified	Los Angeles	Logan Academy of Global Ecology	57/64733-00-840	10/23/24	\$ 1,707,000	
Monterey Peninsula Unified	Monterey	Los Arboles Middle	57/66092-00-047	10/23/24	\$ 1,310,443	
Walnut Creek Elementary	Contra Costa	Walnut Creek Intermediate	57/61812-00-009	10/24/24	\$ 9,933,644	
Las Virgenes Unified	Los Angeles	Round Meadow Elementary	57/64683-00-012	10/24/24	\$ 5,302,901	
Los Angeles Unified	Los Angeles	Manchester Avenue Elementary	57/64733-15-015	10/24/24	\$ 743,184	
Wiseburn Unified	Los Angeles	Wiseburn Middle	57/76869-00-001	10/24/24	\$ 2,209,280	
Merced Union High	Merced	Livingston High	57/65789-00-013	10/25/24	\$ 3,346,598	\$ -
Saint Helena Unified	Napa	Saint Helena Elementary	57/66290-00-007	10/25/24	\$ 1,355,044	\$ -
Conejo Valley Unified	Ventura	Colina Middle	57/73759-00-061	10/25/24	\$ 1,754,428	\$ -
Conejo Valley Unified	Ventura	Sequoia Middle	57/73759-00-062	10/25/24	\$ 3,258,224	\$ -
Wiseburn Unified	Los Angeles	Del Aire Elementary	57/76869-00-002	10/25/24	\$ 1,375,538	
Wiseburn Unified	Los Angeles	Aviation Elementary	57/76869-00-003	10/25/24	\$ 694,969	
Wiseburn Unified	Los Angeles	Hollyglen Elementary	57/76869-00-004	10/25/24	\$ 748,202	
San Diego Unified	San Diego	Taft Middle	57/68338-00-294	10/26/24	\$ 8,803,299	
Los Angeles Unified	Los Angeles	Seventh Street Elementary	57/64733-20-027	10/28/24	\$ 1,308,105	
San Rafael City Elementary	Marin	Coleman Elementary	57/65458-00-018	10/28/24	\$ 3,105,103	
San Rafael City Elementary	Marin	Glenwood Elementary	57/65458-00-019	10/28/24	\$ 2,839,167	
Santa Rita Union Elementary	Monterey	Gavilan View Middle	57/66191-00-006	10/28/24	\$ 8,090,855	
Palm Springs Unified	Riverside	Landau Elementary	57/67173-00-017	10/28/24	\$ 4,500,330	
San Diego Unified	San Diego	Miramar Ranch Elementary	57/68338-00-295	10/28/24	\$ 7,011,785	
San Diego Unified	San Diego	Zamorano Elementary	57/68338-00-296	10/28/24	\$ 10,495,347	
San Diego Unified	San Diego	Ericson Elementary	57/68338-00-297	10/28/24	\$ 9,251,218	
Camptonville Elementary	Yuba	Camptonville Elementary	57/72728-00-001	10/28/24	\$ 78,307	
Fremont Unified	Alameda	American High	57/61176-00-060	10/29/24	\$ 29,874,303	
Martinez Unified	Contra Costa	Morello Park Elementary	57/61739-00-014	10/29/24	\$ 3,334,095	
West Contra Costa Unified	Contra Costa	Collins Elementary	57/61796-00-059	10/29/24	\$ 5,194,881	
West Contra Costa Unified  West Contra Costa Unified	Contra Costa	Shannon Elementary	57/61796-00-069	10/29/24		
Las Virgenes Unified	Los Angeles	Calabasas High	57/64683-00-013 57/64725-00-064	10/29/24	\$ 4,549,428	
Long Beach Unified	Los Angeles	Tincher Preparatory		10/29/24	\$ 11,325,166	
Los Angeles Unified	Los Angeles	Audubon Middle	57/64733-00-841	10/29/24	\$ 1,085,027	
Los Angeles Unified	Los Angeles	Marianna Avenue Elementary	57/64733-00-842	10/29/24	\$ 799,186	\$ -

						Estimated	
			Application	50-04 Date	Estimated State	Financial	
District	County	Site Name	Number	Received	Grant (a)	Hardship (b)	
Pomona Unified	Los Angeles	Madison Elementary	57/64907-00-072	10/29/24	\$ 961,892		
San Rafael City Elementary	Marin	Venetia Valley K-8	57/65458-00-020	10/29/24	\$ 2,451,166		
Calistoga Joint Unified	Napa	Calistoga Junior/Senior High	57/66241-00-005	10/29/24	\$ 2,333,311		
Palm Springs Unified	Riverside	Sunny Sands Elementary	57/67173-00-018	10/29/24	\$ 6,176,936		
Elk Grove Unified	Sacramento	Sheldon High	57/67314-00-048	10/29/24	\$ 19,343,051		
Elk Grove Unified	Sacramento	Laguna Creek High	57/67314-00-049	10/29/24	\$ 14,660,158		
Fontana Unified	San Bernardino	South Tamarind Elementary	57/67710-00-034	10/29/24	\$ 1,577,972		
San Diego Unified	San Diego	Boone Elementary	57/68338-00-298	10/29/24	\$ 6,775,719		
San Diego Unified	San Diego	Hickman Elementary	57/68338-00-299	10/29/24	\$ 5,786,796		
San Diego Unified	San Diego	San Diego High	57/68338-00-300	10/29/24	\$ 30,636,323		
San Diego Unified	San Diego	Clark Middle	57/68338-00-301	10/29/24	\$ 4,881,476		
San Diego Unified	San Diego	Chesterton Elementary	57/68338-00-302	10/29/24	\$ 4,931,856		
San Diego Unified	San Diego	Cubberley Elementary	57/68338-00-303	10/29/24	\$ 2,488,259		
San Diego Unified	San Diego	Hamilton Elementary	57/68338-00-304	10/29/24	\$ 12,517,854		
San Diego Unified	San Diego	Correia Middle	57/68338-00-305	10/29/24	\$ 7,287,811		
San Diego Unified	San Diego	Mason Elementary	57/68338-00-306	10/29/24	\$ 2,552,060		
San Diego Unified	San Diego	Clairemont Canyons Academy	57/68338-00-307	10/29/24	\$ 5,997,341		
San Diego Unified	San Diego	Lewis Middle	57/68338-00-308	10/29/24	\$ 2,552,060		
San Diego Unified	San Diego	Linda Vista Elementary	57/68338-00-309	10/29/24	\$ 5,250,863		
San Diego Unified	San Diego	Dailard Elementary	57/68338-00-310	10/29/24	\$ 4,619,229		
San Diego Unified	San Diego	Hoover High	57/68338-00-311	10/29/24	\$ 26,662,994		
San Diego Unified	San Diego	Bay Park Elementary	57/68338-00-312	10/29/24	\$ 3,885,511		
San Diego Unified	San Diego	Alcott Elementary	57/68338-00-313	10/29/24	\$ 3,885,511		
San Diego Unified	San Diego	Holmes Elementary	57/68338-00-314	10/29/24	\$ 3,885,511		
San Diego Unified	San Diego	Spreckels Elementary	57/68338-00-315	10/29/24	\$ 5,455,028		
San Diego Unified	San Diego	Canyon Hills High	57/68338-00-316	10/29/24	\$ 20,628,505		
Fremont Union High	Santa Clara	Lynbrook High	57/69468-00-021	10/29/24	\$ 2,359,856		
Big Springs Union Elementary	Siskiyou	Big Springs Elementary	57/70185-00-003	10/29/24	\$ 28,154		
Milpitas Unified	Santa Clara	Pearl Zanker Elementary	57/73387-00-015	10/29/24	\$ 5,649,938		
Milpitas Unified	Santa Clara	Anthony Spangler Elementary	57/73387-00-016	10/29/24	\$ 5,640,631		
Dublin Unified	Alameda	Dublin Elementary	57/75093-00-018	10/29/24	\$ 840,119		
Clovis Unified	Fresno	Fort Washington Elementary	57/62117-00-066	10/30/24	\$ 4,351,262		
Clovis Unified	Fresno	Dry Creek Elementary	57/62117-00-067	10/30/24	\$ 6,616,216		
Clovis Unified	Fresno	Kastner Intermediate	57/62117-00-068	10/30/24	\$ 9,275,125		
Clovis Unified	Fresno	Copper Hills Elementary	57/62117-00-069	10/30/24	\$ 6,417,827		
Clovis Unified	Fresno	Pinedale Elementary	57/62117-00-070	10/30/24	\$ 3,981,193		
Clovis Unified	Fresno	Century Elementary	57/62117-00-071	10/30/24	\$ 4,611,447		
Clovis Unified	Fresno	Clovis High	57/62117-00-072	10/30/24	\$ 28,545,797		
Fresno Unified	Fresno	Roosevelt High	57/62166-00-153	10/30/24	\$ 17,851,192		
El Monte Union High	Los Angeles	Arroyo High	57/64519-00-009	10/30/24	\$ 11,136,772		
Long Beach Unified	Los Angeles	Jordan High	57/64725-00-065	10/30/24	\$ 23,120,438		
Los Angeles Unified	Los Angeles	Ernest Lawrence Middle	57/64733-00-843	10/30/24	\$ 3,127,934		
Los Angeles Unified	Los Angeles	Rosemont Avenue Elementary	57/64733-00-844	10/30/24	\$ 4,836,951		
	1=55.4190100	i i i i i i i i i i i i i i i i i i i	1 5.70 17 00 00 011	. 5, 50, 2 1	,555,551	т	

SFP APPLICATIONS

Modernization Acknowledged Applications Received Past Existing Authority as of October 31, 2024

District	01	O'C No	Application Number	50-04 Date Received	Estimated State	Estimated Financial Hardship (b)
District	County	Site Name			Grant (a)	,
Los Angeles Unified	Los Angeles	Woodrow Wilson Senior High	57/64733-00-845	10/30/24	\$ 1,205,039	\$ -
Los Angeles Unified	Los Angeles	Fairfax Senior High	57/64733-00-846	10/30/24	\$ 1,293,576	
Los Angeles Unified	Los Angeles	Manual Arts Senior High	57/64733-00-847	10/30/24	\$ 1,144,270	
Los Angeles Unified	Los Angeles	Sunrise Elementary	57/64733-05-020	10/30/24	\$ 808,803	
Los Angeles Unified	Los Angeles	South Gate Middle	57/64733-16-014	10/30/24	\$ 5,008,679	
Los Angeles Unified	Los Angeles	Huntington Park Senior High	57/64733-17-013	10/30/24	\$ 20,805,275	
Los Angeles Unified	Los Angeles	Huntington Park Senior High	57/64733-17-014	10/30/24	\$ 10,742,511	
Los Angeles Unified	Los Angeles	Huntington Park Senior High	57/64733-17-015	10/30/24	\$ 7,434,222	
Los Angeles Unified	Los Angeles	Canyon Charter Elementary	57/64733-47-013	10/30/24	\$ 1,192,176	
Los Angeles Unified	Los Angeles	Palisades Charter High	57/64733-47-014	10/30/24	\$ 11,590,382	
Norwalk-La Mirada Unified	Los Angeles	La Mirada High	57/64840-00-036	10/30/24	\$ 626,237	\$ -
Salinas Union High	Monterey	Everett Alvarez High	57/66159-00-003	10/30/24	\$ 20,566,060	\$ -
Anaheim Elementary	Orange	Sunkist Elementary	57/66423-00-035	10/30/24	\$ 8,673,017	\$ -
Sacramento City Unified	Sacramento	Nicholas Elementary	57/67439-00-079	10/30/24	\$ 3,234,409	\$ -
Encinitas Union Elementary	San Diego	Ocean Knoll Elementary	57/68080-00-014	10/30/24	\$ 1,021,545	\$ -
San Luis Coastal Unified	San Luis Obispo	Laguna Middle	57/68809-00-033	10/30/24	\$ 1,031,010	\$ -
Ravenswood City Elementary	San Mateo	Belle Haven Elementary	57/68999-00-019	10/30/24	\$ 5,459,624	\$ -
Mountain View-Los Altos Union High	Santa Clara	Mountain View High	57/69609-00-008	10/30/24	\$ 5,893,518	
Piner-Olivet Union Elementary	Sonoma	Morrice Schaefer Charter	57/70870-00-006	10/30/24		
Modesto City High	Stanislaus	Grace M. Davis High	57/71175-00-005	10/30/24	\$ 3,820,068	
Modesto City High	Stanislaus	Grace M. Davis High	57/71175-00-006	10/30/24	\$ 2,801,664	\$ -
Modesto City High	Stanislaus	Grace M. Davis High	57/71175-00-007	10/30/24	\$ 1,510,811	
Modesto City High	Stanislaus	Peter Johansen High	57/71175-00-008	10/30/24	\$ 18,623,600	
Rockford Elementary	Tulare	Rockford Elementary	57/72090-00-005	10/30/24	\$ 1,203,660	
Milpitas Unified	Santa Clara	Rancho Milpitas Middle	57/73387-00-017	10/30/24	\$ 6,445,330	
Milpitas Unified	Santa Clara	Thomas Russell Middle	57/73387-00-018	10/30/24	\$ 8,465,541	
Rowland Unified	Los Angeles	Nogales High	57/73452-00-035	10/30/24	\$ 1,682,476	
Caruthers Unified	Fresno	Monroe Elementary	57/75598-00-005	10/30/24	\$ 2,419,504	\$ 1,613,003
Konocti Unified	Lake	Lower Lake High	57/64022-00-020	10/31/24	\$ 5,309,325	
Downey Unified	Los Angeles	Griffiths (Gordon) Middle	57/64451-00-042	10/31/24	\$ 1,137,002	
Downey Unified	Los Angeles	Sussman (Edward A.) Middle	57/64451-00-043	10/31/24	\$ 2,079,323	
Saint Helena Unified	Napa	Saint Helena High	57/66290-00-008	10/31/24	\$ 6,461,456	
Vacaville Unified	Solano	Vaca Pena Middle	57/70573-00-025	10/31/24	\$ 1,436,098	
Vacaville Unified	Solano	Hemlock Elementary	57/70573-00-026	10/31/24	\$ 518,780	
Vacaville Unified	Solano	Orchard Elementary	57/70573-00-027	10/31/24	\$ 847,706	
Lindsay Unified	Tulare	John J. Cairns Continuation	57/71993-00-011	10/31/24	\$ 1,064,580	
Linusay Office	i ulai 6	John J. Canna Continuation	3777 1993-00-011	10/31/24	\$ 3,392,070,523	\$ 29,548,490
					ψ 0,002,010,020	\$ 3,421,619,013
						Ψ J,4∠ I,0 IJ,U IJ

FACILITY HARDSHIP/REHABILITATION APPROVALS WITHOUT FUNDING

As of October 23, 2024

## FACILITY HARDSHIP/REHABILITATION CONCEPTUAL AND DESIGN APPROVALS

As of the October 23, 2024 State Allocation Board Meeting

## FACILITY HARDSHIP - CONCEPTUAL APPROVAL

School District	County	Program	Application Number	School Site Name	SAB Approval Date	Funding Application Due Date	I Estimated State	
Mountain Empire Unified	San Diego	Facility Hardship	51/68213-00-001*	Mountain Empire High	12/4/2023	Not Applicable*	\$ 14,390,122	
			Estimated Total Need (State Share)				\$ 14,390,122	

### **REHABILITATION - DESIGN APPROVAL**

School District	County	Program	Application Number	School Site Name	SAB Approval Date	Funding Application Due Date	Es	Estimated State Grant	
Shiloh Elementary	Stanislaus	Facility Hardship	58/71274-00-002**	Shiloh Elementary	6/26/2024	12/26/2025	\$	901,985	
Delphic Elementary	Siskiyou	Facility Hardship	58/70227-00-001**	Delphic Elementary	9/25/2024	3/25/2026	\$	1,145,853	
Estimated Total Need (State Share)						\$	2,047,838		

Facility Hardship and Rehabilitation Estimated Total Need (State Share)	\$ 16,437,960

<sup>\*</sup>This project has received conceptual approval from the State Allocation Board pursuant to SFP Regulation Section 1859.82.3. The District is not subject to a timeline to submit a funding request corresponding to this project. Conceptual approval does not reseve Bond Authority.

<sup>\*\*</sup>This project has received approval for design funding which is included in the Estimated State Grant amount.

## Section 1859.81. Financial Hardship.

Except for Joint-Use Projects and Career Technical Education Facilities Projects, a district is eligible for financial hardship to fund all or a portion of its matching share requirement after demonstrating the requirements of (a), (c), and (d) below:

(a) The district is financially unable to provide all necessary matching funds for an eligible project. To determine this, an analysis shall be made of the district's financial records by the OPSC including data and records maintained by the CDE and the County Office of Education. The analysis shall consist of a review of the district's latest Independent Audit regarding funds available from all capital facility accounts, including, but not limited to, developer fees, funds generated from capital facility certificates of participation, federal grants, redevelopment funds, sale proceeds from surplus property, the appraised value of facilities approved for replacement pursuant to Section 1859.82, bond funds either encumbered, unencumbered or authorized but unsold, and savings from other SFP projects. All funds thus identified that have not been expended or encumbered by a contractual agreement for a specific capital outlay purpose prior to the initial request for financial hardship status shall be deemed available as a matching contribution.

After the initial request for financial hardship status is granted, no further encumbrances will be approved by the OPSC and all prospective revenue made available to the district's capital facility accounts shall be deemed available as matching contribution on the subsequent financial hardship review, with the exception of:

- (1) Approved interim housing expenditures.
- (2) Funding to pay for previously recognized multi-year encumbrances approved at the initial financial hardship approval.
- (3) Funding that is transferred into a Special Reserve Fund and is used for the express purpose of the Federal Renovation Program when the amount expended out of that fund does not exceed the maximum Federal Renovation Grant amount.
- (4) Funding that is transferred into a Special Reserve Fund and is used for the express purpose of the School Facilities Needs Assessment Grant Program or Emergency Repair Program when the amount expended out of that fund does not exceed the maximum grant amount apportioned.
- (5) Funding that is transferred into a Special Reserve Fund and is used for the express purpose of the Career Technical Education Facilities Program when the amount expended out of that fund does not exceed the applicant's share of the maximum grant amount apportioned.
- (6) Funding that is transferred into a Special Reserve Fund and used for the express purpose of the Overcrowding Relief Grant when the amount expended out of that fund does not exceed the amount of the site acquisition and design costs of the project and the district has submitted an approved Form SAB 50-11.
- (7) Funding that is used for the express purpose of reimbursing the State a proportionate share of financial hardship received when there has been a transfer of a special education program and title to the facility. In addition, the funding was used within five years of the title transfer.
- (8) Funding to pay for obtaining a structural report pursuant to Section 1859.82.2 for an approvable and funded seismic mitigation project.
- (9) All other capital facility funding for a period of three years when no subsequent financial hardship request is made during this period, with the exception of the funding identified in (6). The three-year period begins with the date of the most recent financial hardship new construction or modernization adjusted grant funding apportionment.

When Overcrowding Relief Grant funding is set aside pursuant to (6) and the School District has not submitted, or the OPSC has not accepted, a Form SAB 50-04 for an Overcrowding Relief Grant within three years from the date of deposit into the Special Reserve Fund, or the School District has not met the requirements in Sections 1859.90 or 1859.105, remaining funds plus interest accrued at the Pooled Money Investment Board rate at that time period shall be deemed available as matching contribution on a subsequent financial hardship project or be captured through an audit adjustment pursuant to Section 1859.106.

The financial hardship analysis is subject to approval by the Board.

- (b) From the funds deemed available as a matching contribution, the district may retain \$19,776 per classroom in each enrollment reporting period for the cost to provide interim housing for the currently unhoused pupils of the district. The amount shown shall be adjusted annually in the manner prescribed in Section 1859.71. The number of classrooms needed for interim housing for the currently unhoused pupils shall be the sum of the positive numbers determined in (b)(7) as follows:
- (1) Determine the current enrollment of the district by grade level as shown on the latest Form SAB 50-01.
- (2) Determine the New Construction Grants apportioned by grade level for all SFP projects and LPP funded under the provisions of Sections 1859.12 or 1859.13 where the district has submitted Form SAB 50-06 indicating that the project is 100 percent complete.
- (3) Subtract (b)(2) from (b)(1).
- (4) Determine the number of classrooms by grade level reported in Part 1, Line 8 on Form SAB 50-02.
- (5) Multiply the classrooms determined in (b)(4) by 25 for K-6, 27 for 7-12, 13 for Non-Severe and 9 for Severe.
- (6) Subtract the product determined in (b)(5) from the difference determined in (b)(3) by grade level.
- (7) Divide the difference by grade level determined in (b)(6) by 25 for K-6, 27 for 7-12, 13 for Non-Severe and 9 for Severe and round up to the nearest whole number.

From the funds deemed available as a matching contribution, the district may also retain \$19,776 per portable toilet unit in each reporting period for the cost to provide necessary interim toilet facilities for the currently unhoused pupils of the district. The amount shown shall be adjusted annually in the manner prescribed in Section 1859.71. The number of toilet facilities needed for interim housing shall be the sum of the positive numbers determined in (b)(7) divided by eight rounded up to the nearest whole number.

From the funds deemed available as a matching contribution, the district may also retain \$19,776 per classroom in each reporting period for the cost to provide necessary interim housing for the currently unhoused pupils displaced as a result of a SAB approved seismic mitigation project pursuant to Section 1859.82.2. The amount shown shall be adjusted annually in the manner prescribed in Section 1859.71. The number of classrooms needed for interim housing shall be the quotient of the displaced pupils by 25 for K-6, 27 for 7-12, 13 for Non-Severe and 9 for Severe and round up to the nearest whole number.

If the district's available funds, as determined by the OPSC analysis less costs for interim housing, is less than its matching share, the district will be deemed to have met the requirements of this Subsection.

- (c) The district has made all reasonable efforts to fund its matching share of the project by demonstrating it is levying the developer fee justified under law or an alternative revenue source equal to or greater than the developer fee otherwise justified under law at the time of request for hardship and the district meets at least one of the following:
- (1) The current outstanding bonded indebtedness of the district issued for the purpose of constructing school facilities in accordance with Education Code Section 17072.35 or 17074.25 as appropriate, at the time of request for financial hardship status, is at least 60 percent of the district's total bonding capacity. Outstanding bonded indebtedness includes that part of general obligation bonds, Mello-Roos Bonds, School Facility Improvement District Bonds and certificates of participation which the district is paying a debt service that was issued for capital outlay school facility purposes.
- (2) The district had a successful registered voter bond election for at least the maximum amount allowed under Proposition 39 within the previous two years from the date of request for financial hardship status. The proceeds from the bond election that represent the maximum amount allowed under the provisions of Proposition 39 must be used to fund the district's matching share requirement for SFP project(s).
- (3) It is a County Superintendent of Schools.

status.

- (4) The district's total bonding capacity at the time of the request for financial hardship status is \$5 million or less.
- (5) Other evidence of reasonable effort as approved by the SAB.

If the district's request for financial hardship status is denied by the Board, the district may be deemed eligible for rental payments of \$2,000 per year per classroom under the Emergency School Classroom Law of 1979 for a two year period when relocatable classroom buildings are available and the district provides financial documentation that it is unable to afford the full rental amount and any other information satisfactory to the Board that the rental reduction is necessary. The number of classrooms eligible for the \$2,000 rental payments shall be the sum of the numbers determined in (c)(5)(B) as follows:

(A) Determine the number of pupils by grade level that the district requested a New Construction Grant on the Form SAB 50-04 that were denied financial hardship

- (B) Divide the number by grade level determined in (c)(5)(A) by 25 for K-6, 27 for 7-
- 12, 13 for Non-Severe and 9 for Severe and round up to the nearest whole number.
- (d) The district has not signed a contract for acquisition or construction of classrooms that replace existing facility(ies), which were included in the determination of the district's new construction eligibility pursuant to Education Code Section 17071.75, in a locally funded project during the five-year period immediately preceding the district's application for financial hardship assistance. This restriction may be lifted if the Board finds that unforeseen and extenuating circumstances existed that required the district to use local funds to replace the facility(ies).
- (e) If the district meets the financial hardship requirements in this Section, the amount of financial hardship is equal to the district's matching share less funds deemed available in (a).
- (1) Once a district has been notified by OPSC that it meets the requirements of financial hardship in this Section, the district may file Form SAB 50-04 under the

provisions of financial hardship anytime within a period of 180 calendar days from the date of the OPSC notification.

- (2) If the district does not submit Form SAB 50-04 under the provisions of financial hardship within 180 calendar days of the OPSC notification of approval of financial hardship status, the district must re-qualify for financial hardship status under the provisions of this Section by submittal of a new request for financial hardship status.
- (3) If the project(s) has been included on an unfunded list for more than 180 calendar days, a review of the district's funds pursuant to (a) will be made to determine if additional district funds are available to fund the district's matching share of the project(s).

Financial hardship approval status by the OPSC for a separate design and/or site apportionment does not apply to any subsequent funding for the project(s).

- (f) If the district submits Form SAB 50-04 within 180 calendar days of the OPSC notification of approval of financial hardship and the project(s) has been included on the "Unfunded List (Lack of AB 55 Loans)" for more than 180 calendar days as a result of the State of California's inability to provide interim financing from the Pooled Money Investment Account (AB 55 loans), the Board may suspend the unfunded review requirement as defined in Regulation Section 1859.81(e). Projects added to any other unfunded list shall be subject to the review detailed in Regulation Section 1859.81(e). Regulation Section 1859.81(f) shall become inoperative July 1, 2011.
- (g) A project added to an unfunded list on or after July 1, 2011 will be subject to the review detailed in section (e)(3). For projects added to an unfunded list between February 25, 2009 and June 30, 2011, only the district's financial records on or after July 1, 2011 will be considered in calculating any adjustment to the district's matching share.
- (h) On or after September 22, 2017, a district may submit a request for funding in advance of obtaining a determination of Financial Hardship.
- (1) To be considered for Financial Hardship, the district must check the box on the Form SAB 50-04 requesting Financial Hardship pursuant to this subsection when submitting a request for funding.
- (2) Prior to processing an application OPSC will notify the district in writing to submit the necessary documentation for a Financial Hardship analysis pursuant to (a), (b), (c) and (d). OPSC will not accept any documents for a Financial Hardship analysis in advance
- of the notification. Failure to submit the requested documentation within 60 calendar days of OPSC's notification will result in either a. or b.:
- a. District may amend their Form SAB 50-04 to exclude the request for Financial Hardship determination.
- b. OPSC will return the request for funding and related materials to the district.
- (3) Upon notification of Financial Hardship approval, any Form SAB 50-04 processed within 180 calendar days of the approval date will be included in the approval.
- (4) For any Form SAB 50-04 processed more than 180 calendar days after the date of the Financial Hardship approval the district shall re-qualify for Financial Hardship status.

Note: Authority cited: Sections 17070.35, 17075.15, 17078.72 and 17592.73, Education Code.

Reference: Sections 17071.75, 17075.10, 17075.15, and 17079.20, Education Code.